



ISSN Online: 2161-4725 ISSN Print: 2161-4717

Superposing the Magnetic Spiral Structure of the Milky Way, on the Stellar Spiral Arms—Matching the Unique Galactic Magnetic Field Reversal Zone with Two Galactic Spiral Arm Segments

Jacques P. Vallée 💿

Herzberg Astronomy and Astrophysics, National Research Council of Canada, Victoria, Canada Email: jacques.p.vallee@gmail.com

How to cite this paper: Vallée, J.P. (2022) Superposing the Magnetic Spiral Structure of the Milky Way, on the Stellar Spiral Arms—Matching the Unique Galactic Magnetic Field Reversal Zone with Two Galactic Spiral Arm Segments. *International Journal of Astronomy and Astrophysics*, 12, 281-300.

https://doi.org/10.4236/ijaa.2022.124017

Received: July 22, 2022 Accepted: October 23, 2022 Published: October 26, 2022

Copyright © 2022 by author(s) and Scientific Research Publishing Inc. This work is licensed under the Creative Commons Attribution International License (CC BY 4.0).

http://creativecommons.org/licenses/by/4.0/





Abstract

To pinpoint the peak location of the synchrotron total intensity emission in a spiral arm, we use a map of the spiralarm locations (from the observed arm tangent). Thus in a typical spiral arm in Galactic Quadrant I, we find the peak of the synchrotron radiation to be located about 220 \pm 40 pc away from the inner arm edge (hot dust lane) inside the spiral arm. While most of the galactic disk has a clockwise large-scale magnetic field, we make a statistical analysis to delimitate more precisely the smaller reverse annulus with a counterclockwise galactic magnetic field. We find an annulus width of 2.1 ± 0.3 kpc (measured along the Galactic radius), located from 5.5 to 7.6 kpc from the Galactic Center). The annulus does not overlay with a single spiral arm—it encompasses segments of two different spiral arms. Using a recent delineation of the position of spiral arms, the field-reversed annulus is seen to encompass the Crux-Centaurus arm (in Galactic Quadrant IV) and the Sagittarius arm (in Galactic Quadrant I). Thus the full Sagittarius-Carina arm is composed of: 1) a Sagittarius arm (in Galactic quadrant I) with a counterclockwise magnetic field, and 2) a Carina arm (in Galactic Quadrant IV) with a clockwise magnetic field. Also the full Scutum-Crux-Centaurus arm is composed of: 1) a Scutum arm (in Galactic Quadrant I) with a clockwise magnetic field, and 2) a Crux-Centaurus arm (in Galactic Quadrant IV) with a counterclockwise magnetic field. Arm segments do not all have the same magnetic field direction. For completeness, we display 6 known magnetised advancing supershells around the Sun (within 400 pc), pushing out the interstellar magnetic field.

Keywords

Astrophysics, Galaxy, Milky Way, Spiral Arms, Symmetries

1. Introduction

Recent advances in the locations of the spiral arms, partly through observing the locations of the *tangents* to spiral arms (see catalogs in [1] [2]), have been done recently, showing that different arm tracers were found separated from each other (dust, masers, HII regions, broad diffuse CO gas). We can thus compare them with the location of the total synchrotron intensity inside a spiral arm.

In the Milky Way, arm tangents as observed in different tracers have shown offsets from one another (see [3] [4]), with the dust at the inner arm edge, followed by masers, then young HII regions. Before reaching a spiral arm, the gas, clouds, stars all move at the circular orbital speed around the Galactic Center at about 233 km/s as observed [5]. Upon reaching the inner arm edge, as predicted by the density wave theory [6], a shock front is produced, slowing down the incoming material. The shock/hot dust lane is physically visible, much like a "road construction zone" which will slow all incoming cars inside. The shock and dust lane still moves slowly around the Galactic Center. Thus, the gas, clouds, stars enter the spiral arm, and will later exit the spiral arm. One can thus talk of a "relative speed with respect to the arm/dust lane", which is the difference between 233 km/s and the spiral arm pattern (shock and dust) speed mentioned. One must realize that masers are short lived, so once formed through the inner arm (shock, dust), masers will become bright and be observable after a while, for a short time (transforming into something else). Of course, new gas is still entering the inner arm edge, and parts will become masers. So the "maser lane" is continually renewed by new incoming gas. For a further review of the location/longitude of arm tracers, see [7].

Arm tracers, arm pitch. All arm tracers are going at the same speed, relative to the dust lane. That relative speed inside the spiral arm was evaluated at 81 km/s away from the dust lane [3]. The masers and the HII regions are thus keeping their distances, relative to each other. Hence we observe small bright maser and micro-HII regions only when they are near the dust lane, but they continue along their circular orbit while they grow into something else. We observe large HII regions and stars later, when fully formed, thus not close to the dust lane. There is thus a correlation between age of a tracer, and an offset of that tracer from the dust lane. The Sun's Galactic radius is taken as 8.15 kpc [8], while the orbital circular velocity of the Local Standard of Rest is taken as 233 km/s. The velocimetry can thus be computed, for each spiral arm, at each distance from the Sun (Fig. 2 in [9]). The pitch angle of a spiral arm can be measured globally. A global arm pitch angle would fit an arm over at least two Galactic quadrants (Fig. 1 in [10]; Table 1 in [11]), employing a purely mathematical

equation (Equ. 10 in [10]) to get the global arm pitch angle from the galactic longitudes of the arm tangents in two Galactic quadrants; doing so yield a pitch value near 13°.

There is a published sketch of the oval orbital streamlines of the gas flow and old stars (in [6]), moving clockwise around the Galactic Center. A weak spiral galactic magnetic field is known, going clockwise above a galactic radius near 7 kpc, and below a galactic radius near 5 kpc, and moving counter-clockwise in-between. While the stars align along a spiral shape in the galactic potential, so the magnetic field has a spiral shape, and the dust lane also has a spiral shape. Following the density wave theory [6] [12], we adopt a model where the circularly orbiting gas would bend a little when the gas enters a spiral arm following the shock lane at the inner edge of the spiral arm (below the co-rotation radius of the gas and wave).

Magnetism origins, dynamos, pitch, locations. Magnetic fields could be driven by stellar winds and supernova explosions. These magnetic fields could be further amplified by interstellar turbulence, by cosmic-ray buoyancy, by a turbulent galactic-wide magneto-hydro dynamo (MHD), and affected and sheared by the mean regular velocity field due to the "differential rotation" Ω as a function of the galactic radius, as well as affected and enlarged by the mean helicity α of the interstellar turbulence. Hence this type of dynamo is called an α - Ω dynamo. A magnetic field pattern with a galactic density wave (driven by a dynamo) was predicted by [13].

The interstellar magnetic field has two main components: a regular (large-scale, coherently aligned) and a random (small-scale, turbulent) component, of about 2.5 μ and 5 μ Gauss, respectively, as seen from observed fluctuations in the Rotation Measures data, giving a total field strength near 6 μ Gauss in the disk. The random component is itself split into an isotropic random one (mid-scale, 3.5 μ Gauss) and an anisotropic random one (small-scale, 3.5 μ Gauss)—see Haverkorn ([14]—their Fig. 1). The regular magnetic field is often stronger in the interarms than in the arms [15]. Its energy density is comparable to that of other components in the Milky Way, making it dynamically important. Still, the total magnetic field strength, of about 6 microgauss, will not yield a "magnetic control" of the gas. Cosmic-rays and relativistic electrons propagate through the disk along magnetic field lines.

In the Galactic disk, the observed large scale interstellar magnetic field has a spiral shape (clockwise or counterclockwise). Its pitch angle (deviation from a circular orbit around the Galactic Center) is measured to be slightly similar to the pitch of the stellar spiral arms (but not quite). The density wave theory predicted a slightly similar pitch (but not quite), allowing the lines of the magnetic field to slowly "escape" the spiral arm. Thus the magnetic fields are not strongly "attached" to spiral arms. Inside a spiral arm, the magnetic field lines have a slightly similar pitch angle than that of the spiral stellar arms, differing only by about 5° ([16]—their Figure 10 and Section 5.2). Since the magnetic field lines are bent slightly than the gaseous arms, the magnetic field lines can thus exit the

outer side of the spiral arm. Outside of a spiral arm, in the interarm regions, the pitch angle of the magnetic field lines may change with interarm location, thus may have a small pitch of 6° inward [17], or a high pitch angle nearer 27° [18], or a pitch angle about 20° higher than the arm pitch ([16]—their Equ. 3).

Near the Galactic plane, within 5 kpc from the Sun, the magnetic field is symmetric (even) as one crosses from below to above the galactic disk. Towards the outer Galaxy (past the Sun in galactic radius), the disk magnetic field is nearly azimuthal and clockwise ([19]—their Section 4.1). Elsewhere in the inner disk, the direction of the magnetic field lines is spiral clockwise (as seen from the North Galactic pole), except for a region near the Sagittarius arm where it is spiralling counterclockwise (see below for details).

The magnetic field located very close to the Galactic Center (within 3 kpc) is difficult to measure (too few data yet). In addition, the origin of various "3-kpc features" emanating from the Galactic Center are still being debated—Vallée [20] [21] proposed that some of these 3-kpc features are the starting point of long spiral arms (Norma, Sagittarius). The magnetic field in the Galactic nucleus and its boxy bar are still unknown.

Most of the magnetic fields in the inner halo (close to the galactic disk) are taken as having the same direction below and above the Galactic plane. At 3 kpc above the disk, the total field strength is 2.5 μ Gauss [14]. The vertical component of the magnetic field going into the halo is very small, perhaps negligible; there is no evidence for a vertical field in the Northern galactic hemisphere near the Sun, but perhaps there is a small component near 0.3 μ Gauss in the Southern hemisphere [22]. There is no evidence for a horizontal magnetic field component in the halo ([22]—their Section 7). Some have sought a magnetic field in the sub-halo (with a vertical distance between 0.5 kpc and 2.5 kpc) and found ambiguous results; this region is affected by exploding interstellar bubbles and Loops [23].

Does a magnetic field line follow the spiral arm shape in Galactic radius, toward the Galactic Center (Fig. 11 in [24])—and then up in the Galactic halo? Or is it going back from the halo into the disk through another spiral arm?

Using the galactic longitudes of tracers of spiral arms, in Section 2 we find the location of the peak intensity of the total synchrotron emission, inside an arm width, away from the dust lane at the inner arm edge. In Section 3 we find the exact boundaries (top and bottom in galactic radii) of the counterclockwise magnetic field areas, and superpose these magnetic areas with precise stellar spiral arms. In Section 4 we assess the known local turbulence from supershells near the Sun, on the regular magnetic field. Do turbulences cover the whole galactic disk? In Section 5 we conclude.

2. Location of the Total Synchrotron Emission Peak, among the Various Tracers of a Spiral Arm

Recent telescope scanning in Galactic longitude have shown a separation of different arm tracers, inside each arm width. Where is the Dust, low-density and high-density thermal gas, synchrotron electrons, HII regions, young and old stars are all found in spiral arms, but all tracers do not coincide exactly as each one is displaced by up to 300 pc from each other, as known since the work of Vallée [25]. This Section determines where the strongest magnetic field lies in an arm. Earlier scans in Galactic longitudes, along the disk of the Milky Way, at radio wavelengths gave results on peak intensities (Table 3 in [21]). At 408 MHz, the peak intensity is at galactic longitude 310° in the Crux-Centaurus arm, then at longitude 328° in the Norma arm, then at 339° in the Perseus start arm, then at 032° in the Scutum arm, and at 049° in the Sagittarius arm. In each case, this radio total intensity peak is located inside the arm (past the near-IR dust peak, but before the broad diffuse CO gas peak).

Figure 1 shows the position in an arm width, where each arm tracer peaks in a different specific galactic longitude.

Hence overlaying the Scutum arm over the Sagittarius arm and over the Norma arm (in Galactic quadrant I) allows the mean location of different arm tracers to be seen (x-axis). The x-axis is the azimuthal angle as converted into a linear separation (from the proper distance from the Sun to the spiral arm). The arm tracer are observed to be separated, with at left a red zone (hot dust NIR and

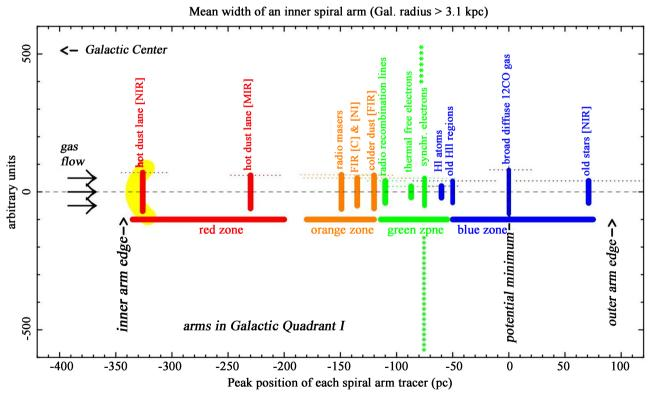


Figure 1. A view of a spiral arm in Galactic Quadrant I, including and averaging over the Norma arm (near $l = 18^{\circ}$), the Scutum arm (near $l = 30^{\circ}$), and the Sagittarius arm (near $l = 50^{\circ}$). In a spiral arm seen tangentially, the arm's cross-section shows a separation between each arm tracer (x-axis), from the dust lane red zone, at left) at around -300 pc, to the orange zone (radio masers, young stars) at around -150 pc, to the green zone at around -80 pc (the synchrotron electron total intensity peaks at a wavelength of 74 cm is shown with a vertical green line of asterisks, near -80 pc), and to the blue zone (broad diffuse CO line peak, old stars) at around 0 pc. Thus the offset from the hot dust lane to the synchrotron emission peak is about 220 pc.

MIR tracers), then the orange zone (radio masers, Fir [CII] and [NII] lines, colder FIR dust), then a green zone (HII regions radio recombination lines, thermal free electrons, synchrotron peak intensity), and lastly a blue zone (brad diffuse CO emission peak intensity, NIR intensity old stars). The orbiting gas is from left to right, on the x-axis.

As can be seen in this Figure, in Galactic Quadrant I, the peak of the synchrotron radiation (total intensity) is located near -80 pc, away from the inner arm edge (hot dust lane at -300 pc), thus a separation of about 220 ± 40 pc from the hot dust lane. This would be the central peak position of the otherwise wide extent where the magnetic field is located, inside the spiral arm. This peak synchrotron location would indicate the location of the total (regular + turbulent) magnetic field strength, with predominance for the turbulent field. The polarised intensity (regular magnetic field) is known to be concentrated elsewhere, in the interarm (in-between two spiral arms). Original data (catalogs of arm tracers) were published in [1] [2].

Averaging over several arms in the same Galactic quadrant will give a mean typical picture of these arms, as the same arm morphology is expected for an isolated galaxy.

Similarly, in Galactic Quadrant IV, the peak of the synchrotron radiation is located near 85 pc, away from the inner arm edge (hot dust lane at 370 pc), thus a separation of about 285 ± 30 pc. from the hot dust lane ([1]).

For the Sagittarius arm, the synchrotron emission peak is located at Galactic longitude $l = 049^{\circ} \pm 1^{\circ}$ [26]. This value is the same within the error as the longitude of the peak RM longitude of [27] inside this arm.

We expect that the exact position of the peak total synchrotron emission within a spiral arm, here seen between the masers and starformation region (orange lane in Figure 1), and the broad diffuse CO lane and Potential Minimum of the wave (blue lane in Figure 1), should be a future prediction of the density-wave theory combined with of a Magneto-Hydro-Dynamo theory.

3. New Results Matching the Single Field Reversal Zone with the Spiral Arm Positions

Previous mapping of the interstellar magnetic field direction in the galactic disk yielded this picture. To measure the direction of the interstellar magnetic field, we can measure its effect on electromagnetic waves going through the interstellar medium. We can use point sources or extended sources, at various galactic longitudes and latitudes.

Externally, synchrotron polarized radio waves from distant point sources (quasars and distant galaxies), detected with a polarimeter, allow the mapping of the magnetic field in the Milky Way through Faraday rotation. A polarised radio wave rotates its polarisation angle, as it travels, by a measurable amount (the Faraday Rotation Measure). The amount of rotation is proportional to the distance travelled, to the magnetic field strength, to the thermal electron density,

and to the square of the wavelength—see [7]. The rotation measure (RM) of many quasars and galaxies can be measured through a spiral arm, to derive the Faraday rotation of the radio wave. Haverkorn [14] provided a recent observational review on this topic, including the basic terminology employed.

Internally, in the Milky Way, synchrotron polarized light coming from relativistic electrons, trapped by the galactic magnetic field lines, will have their electric vector perpendicular to the interstellar medium's magnetic field line. Thus magnetic direction and strength can be measured at various galactic longitudes and latitudes. Also, within dust aligned by an ambient magnetic field, a polarised incoming radio wave will go through the dust (along the line of sight) if the wave's polarisation is perpendicular to the magnetic field, but the radio wave will be scattered (across the line of sight) if polarised otherwise.

Observed radial region with a magnetic field reversal. Most published models (fitted to the observations) have a single annulus region with a magnetic field reversal—a field reversal should be added to a model, only when proven necessary by the observational data—see discussion below.

Using a Faraday Rotation Measure process, the magnetic field direction is found; it is not azimuthal or circular; but in a spiral shape (similar but not identical to the stellar spiral arms).

The first magnetic field reversal in galactic radius was found in 1980 (see [28]; Fig. 5 in [29]; see also section 8 in [30]).

The second magnetic field reversal in galactic radius was found closer to 1990. Prior to 1990, it was difficult to observe enough pulsars Rotation Measures far from the Sun toward the Galactic Center (down to a maximum of 2 kpc from the Sun, see Fig. 4 in [31]).

Together, the first reversal and the second reversal constitute an annulus, within which the counterclockwise magnetic field was found.

Many different values were employed for the distance between the Sun and the Galactic Center, many taking 8.5 kpc as such. We collated each report on this annulus from the literature, and we re-scaled them all to the current value of 8.15 kpc for the solar distance to the Galactic Center, then we performed simple statistical means on the magnetic field reversal zone (bottom, top from the Galactic Center).

Thus Vallée ([32]—his Fig. 1) showed a clockwise magnetic field in the galactic disk, except between an annulus from a Galactic radius where the field is counterclockwise. This annulus is at 5.7 kpc to 7.5 kpc, for $R_{Sun}=8$ kpc, corresponding to an annulus from 5.8 to 7.6 kpc for the latest $R_{Sun}=8.15$ kpc.

Also, Rand & Lyne ([33]—their Fig. 5) showed a magnetic field reversal in an annulus starting at 8.1 kpc from the Galactic Center and ending at 3.0 kpc from the Sun, using a 8.5-kpc solar distance from the Galactic Center. This annulus is at 5.3 kpc to 7.8 kpc for $R_{Sun} = 8.15$ kpc.

In the **Appendix** at the end, we give a statistical averaging to get a more precise location of the Counterclockwise annulus, after a radial re-scaling to a common position of the Sun's galactic radius.

We collected these independent data from the literature. We can do here an averaging of the annulus's bottom Galactic radius, and another averaging of the annulus's top Galactic radius. All the radii above for the top of the annulus are at or above 7.1 kpc (except for the [34] paper and the [35] paper). Including those papers, the root mean square (rms) is large (± 0.20 kpc). Excluding these two papers, the rms decreases by a factor of two, and we get a mean bottom annulus radius at 5.5 ± 0.13 kpc and the mean top annulus radius at 7.6 ± 0.10 kpc—thus covering a width of 2.1 ± 0.3 kpc along the Galactic Meridian (the line joining the Sun to the Galactic Center).

Regions of enhanced thermal electron density (spiral arms). In the absence of spiral arms, many employed well-used models for the distribution of the thermal electron density in the Galactic disk: the TC1993 model (Fig. 4 in [36]), the NE2001 model ([37]; Fig. 9 in [38]), the YMW2016 model (117 parameters—Fig. 9 in [39]) have served in the past, within their uncertainties. They basically followed 4 long spiral arms, as determined from their effects on the line of sight to pulsars and other tracers. The first two models employed a Sun-Galactic Center distance of 8.5 kpc, while the last one used 8.3 kpc.

Recent arm model, based on the broad diffuse arm tangents near the Potential Minimum of the wave. Here we propose to employ the many properly fitted arm tracers (not just the electron density) to delineate the spiral arms. Thus we propose that a simple model of the free electron distribution should follow the better known locations of many tracers of spiral arms, based on the precise observations of the tangents to the spiral arms as seen from the Sun, and the fact that most arms contain copious amounts of free thermal electrons [3].

The existence of 4 long spiral arms, with a log-normal shape, is known since the work of Georgelin & Georgelin [40]. We used a Sun-GC distance of 8.15 kpc, a log-spiral arm shape, arm pitch of 13.4° (Fig. 4 in [4]), each arm starting at 2.2 kpc from the Galactic Center [21]. This Galactic-wide model is basic; here we are not interested in fitting local deviations or small-scale structures (supernova explosion, HII region bubble, Local Arm(let), and clumps or voids). The fit is quite good (Fig. 3 in [4]).

Figure 2 shows the current fitted model to the arm tangents, as well as the annulus with a counterclockwise magnetic field direction.

From the Earth, we find the magnetic field reversal (see **Appendix**) to occur in Galactic Quadrant I between galactic longitudes $l=46^{\circ}$ to $l=71^{\circ}$, encompassing only the Sagittarius spiral arm; see Fig. 2 in [41] showing a jump in RM data in that longitude range. Interestingly, this magnetic field reversal thus excludes the Scutum spiral arm.

From the Earth, we find the magnetic field reversal to occur in Galactic Quadrant IV between galactic longitudes $l=289^{\circ}$ to $l=314^{\circ}$, encompassing only the Crux-Centaurus spiral arm; see Fig. 9(j) in [42] and Fig. 1 in [43], showing a jump in RM data in that longitude range. Interestingly, this magnetic field reversal thus excludes the Carina spiral arm.

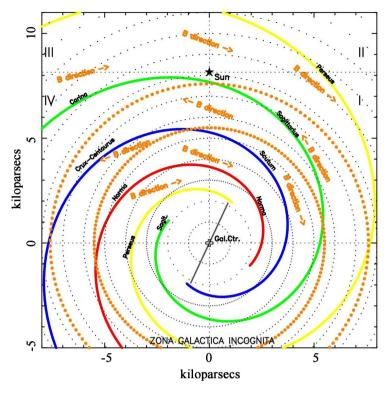


Figure 2. The large orange dots forming an annulus, one at 5.5 and one at 7.6 kpc, show the boundaries of the annulus with a counterclockwise magnetic field; its magnetic field direction (B dir) is indicated with an orange arrow, located south of the Sun. Outside of the annulus, the clockwise magnetic field directions are shown (orange arrows, north of the Sun, and south of 5 kpc). For this rendering, the arm pitch angle is at -13.4° , and each arm starts at 2.2 kpc from the Galactic Center. The Sun is at 8.15 kpc above the Galactic Center. The largely unknown area below the Galactic Center is often labeled 'Zona Galactica Incognita'. Galactic quadrants I to IV are shown. Arms are adapted from [3].

Hence the long Sagittarius-Carina arm is separated in a counterclockwise magnetic field in Sagittarius (in Galactic quadrant I) and a clockwise magnetic field in Carina (in Galactic Quadrant IV). Likewise, the long Scutum-Crux-Centaurus arm is separated in a clockwise magnetic field in Scutum (in Galactic quadrant I) and a counterclockwise magnetic field in Crux-Centaurus (in Galactic Quadrant IV). These separations of the magnetic field direction (clock or anticlock) depend on the Galactic radius, thus showing the magnetic field crossing of the spiral arm when needed for the dynamo action.

Looking at the map (Figure 2), the counterclockwise annulus essentially covers 1) the Sagittarius arm in Galactic quadrant I, and 2) the Crux-Centaurus arm, along with adjacent portions of its nearby interarms. No change is seen when crossing the interarm-arm border.

Arm tangents. Does the magnetic field get amplified in a spiral arm? It appears so.

Earlier, Vallée *et al.* ([44]—their fig. 1) found an excess RM of -75 rad/m², coming from the large *Scutum* spiral arm (from 25° to 40° of Galactic longitude) with a clockwise direction as seen from the North Galactic pole.

Reissl *et al.* ([45]—their fig. 5) made a magneto-hydro-dynamical simulation of the galactic disk that includes the four spiral arms, and predicted an excess Faraday rotation measure (their fig. 5) near the longitude of the tangent to each spiral arm. Their model used a mean offset of about 4° between the arm tangent galactic longitude of the CO peak and the arm tangent galactic longitude of the dust peak in the same arm (their fig. 6 and their table 1). Observationally, Vallée ([2]—his table 1) measured a mean offset of $3.2^{\circ} \pm 0.3^{\circ}$.

Shanahan *et al.* (27] measured the Sagittarius arm (from 39° to 52° of galactic longitude; in averaging steps of 0.2°) close to the **arm tangent** as seen from the Sun, and they found an excess Faraday rotation measure (+3000 rad/m²) inside the *Sagittarius* spiral arm, with RM peaking at longitude near 48.2° (see their Figure 3a).

Ma *et al.* ([46]) found an excess rotation measure distribution, localised near the tangent to the *Sagittarius* spiral arm (longitude from 20° to 52°), with a large averaging step of 5°, visible from l = 41° to 55° and peaking near l = 48° (RM= +400 rad/m²; their Fig. 13)—similar to the results of Shanahan *et al.* ([27]) who used a smaller averaging bin.

Ma *et al.* ([46]—their Section 5.6) looked at the magnetic field between Galactic longitudes 20° and 52°, and improved on the model of Van Eck *et al.* (2011) by adding a localised even-odd vertical parity field, associated with the tangent to the *Sagittarius* arm at a distance of about 5 kpc from the Sun.

Unproven claim of multiple field reversals at various galactic radii, in the disk. A single group has proposed alternating magnetic field directions (clockwise in each arm; counterclockwise in each interarm)—see Fig. 12 and 13 in [47] or Fig. 8 in [48]. There are problems with trying to observe this alternating arm-interarm model (not enough observational data), and its complexity to create it with a dynamo—a 4-arm spiral model will then have 4 magnetic field reversals in Galactic quadrant I, and 4 magnetic field reversals in Galactic quadrant IV; also, the galactic longitudes of their arm tangents from the Sun are mostly assumed, not observed (and not defining well the start and the end of each magnetic field reversal region); hence large galactic regions have little observational data (not feasible to test this model). As mentioned, the known observational data (see Appendix) favor a single region with a magnetic field reversal over roughly 2.1 kpc in radial range.

Predicted radial region, with a magnetic field reversal (dynamo theory). Such a "localised magnetic field reversal" had been predicted in some "dynamo" theories—see an early review in [43]. Only some dynamo models and some initial conditions can generate a magnetic field reversal, like those in our Milky Way galaxy. Here are some examples.

Ruzmaikin *et al.* ([49]—their Fig. 3 and Fig. 5) computed the radial potential and the radial modes (y-axis) of the galactic dynamo, along the galactic radius (x-axis). These were adapted to the Milky Way in Vallée ([32]—his Fig. 3), showing a counterclockwise magnetic field (annulus) in the Sagittarius spiral arm, and a clockwise magnetic field elsewhere in the disk.

Poezd *et al.* ([50]—their Fig. 4a) could also predict a galactic dynamo with two radial reversals.

Moss *et al.* ([51]—their Fig. 4f) obtained a region with a magnetic field reversal by continuous injection of turbulence (from supernova explosion) and a rapid galaxy rotation (large dynamo number).

Moss & Sokoloff ([52]—their Fig. 2) employed a dynamo model, and various initial conditions, to get a large-scale magnetic field reversal below the Sun's location.

Dobbs *et al.* ([53]—their Fig. 4) used smoothed-particle magneto-hydro-dynamical simulations, using an imposed spiral potential, and have predicted a magnetic field reversal between a galactic radius of 4 to 6 kpc..

Shukurov *et al.* ([54]—their Fig. 7) employed a mean-field dynamo with turbulent transport (alpha-effect and beta diffusion), and some input parameters (their Table 1), producing a reversed magnetic field annulus (between 7 and 12 kpc from the Galactic Center).

Mikhailov & Khasaeva ([55]—their Fig. 4) employed the mean-field dynamo, some specific initial conditions, and obtained one magnetic field reversal between 1 and 5 kpc from the Galactic Center, with the reversal able to move at a speed of 1 km/s (their Fig. 7), giving 1 kpc in 1000 Myrs.

Andreasyan *et al.* ([35]—their Fig. 5) proposed a thin disk dynamo approximation (very small magnetic field in the vertical z-coordinate), yielding a counterclockwise annulus below the Sun's location in the disk after a certain time.

This arm model, fitted to arm tracers (Figure 2), and the radial location of the reversed annulus (see Appendix), led us to identify the observational location of the annulus with respect to the nearby spiral arms. We expect that existing theories (Galactic dynamo, MHD) should predict these results, annulus size, top and bottom Galactic radius, and including the consequences of a long spiral arm encountering a magnetic field reversal.

4. Turbulence, Local and Everywhere

There is a turbulent magnetic field, of about the same strength as the strength of the regular magnetic field, or more.

The turbulence can be made by various physical phenomena: interarm islands, Local Arm(let), a supershell around an OB star association, or the ejecta of a supernova.

Local Arm and interarm islands. The Sun is located in an interarm, in between two long spiral arms (Sagittarius arm and Perseus arm). Other small interarm islands are known within our Galactic disk ([56] [57]). The magnetic field strength there is not known (too few data). The turbulent magnetic field seems to thrive around localised stellar associations.

Local supershells. The presence of large interstellar supershells (going into the halo) near the Sun, each one centered on an OB star association, can cause the interstellar magnetic field to loop around them (Fig. 10 in [58]; Fig. 2 in [59];

Fig. 1 in [60]). Since these shells expand into the halo, they would distort a nearby halo field there and compress the magnetic field in the local interstellar medium; hence the local supershell's contributions to the halo pulsar rotation measures are significant ([23]).

Other smaller (less than or about 2°) nearby localised anomalies are seen in extensive RM maps. Van Eck *et al.* ([19]—their Section 4.2 and Figure 6) discussed the effect of major HII regions, such as the Sh2-230 complex and the W3/W4/W5 complex.

In an **Appendix** at the end, we give a list of the large nearby magnetic supershells—there could also be many more distant ones. Using 9 nearby supershells, it was found earlier that [the shell gas density] goes inversely as [the shell thickness Δr /the shell radius r], and also that the shell magnetic field strength B_s goes inversely as [the relative shell width $\Delta r/r$]; thus the smaller the relative thickness, the more compressed the shell gas and the shell magnetic field were observed (Fig. 1 and 2 in [61]). In addition, it was found that the shell magnetic field B_s and the shell gas density n_s were related, as B_s is being directly proportional to n_s (Fig. 1 in [62]). In the nearby cool supershells, B_s has a range from 2 to 10 μ Gauss, while n_s ranges from 0.04 to 2.5 cm⁻³ (Table 2 in [63]).

Figure 3 shows an exploded version, around the Sun, adding the known nearby magnetised supershells. We expect these expanding supershells to bend

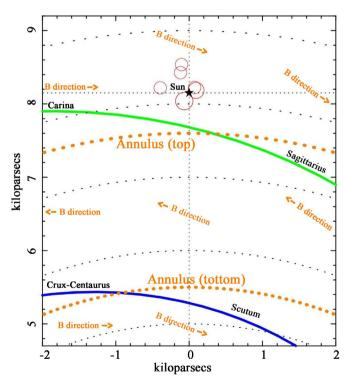


Figure 3. A map near the Sun, with the Sun shown as an asterisk at 8.15 kpc from the Galactic Center. We added the 6 nearby magnetic supershells (in red), all with a centroid within 400 pc of the Sun. The orange annulus with the reversed (counterclockwise) magnetic field is shown. Two nearby spiral arms (blue Scutum-Crux-Centaurus arm, green Sagittarius-Carina arm) are shown.

the large-scale galactic magnetic field, around each supershell. One could imagine the large-scale field, going from left (longitude 270°) to right (longitude 90°), being bent locally around each expanding supershell, using radio data—see Figure 10 in [58], Figure 2 in [59] and Figure 1 in [63]. This was confirmed later optically, with the local curvature of the magnetic field as derived from starlight polarisation [64].

There is no known direct link between a type of turbulence (supershells, Aoppendix) and the galactic zone of reverse magnetic field direction. Here we can point what the observations showed. Those magnetic supershells in Figure 3 are all close to the Sun and inside a clockwise galactic magnetic direction, but we expect many more supershells everywhere (even inside the counterclockwise galactic field annulus in Figure 3 (when we reach better observational sensitivities).

A map of Rotation Measure observed in Galactic Quadrant I, with Galactic longitudes 54° to 70° and Galactic latitudes -3° to $+4^{\circ}$, showed a separation of positive RM from negative RM (see the diagonal dotted line in Fig. 2 in [41]; see also Fig. 6 in ([19]); however, they attributed the short diagonal dotted line to changes in the large-scale Galactic-wide polarised synchrotron emission, linked to the known Galactic magnetic field reversal between us and the Sagittarius arm at about 2 kpc from the Sun in that direction

Here we propose that the nearby stellar association/supershell known as Loop II (see the arcing dotted line in Fig. 1 of [65], near longitudes 64° to 70° and latitudes -5° to +4°) seems to follow very well the short diagonal dotted line in Fig. 2 of [41] and Fig. 6 in [21] separating positive RM versus negative RM. A recent model of Loop II was published by Thompson *et al.* ([66]—their Fig. 11), at about 0.2 kpc from the Sun in that direction.

What is the role of the interstellar turbulence, with respect to the Galactic-wide magnetic field, and with respect to the location of the spiral stellar arms? We expect that dynamo and MHD theories ought to make a prediction on their importance and implications for spiral arm formation or maintenance.

5. Conclusions

Above we investigated large-scale galactic magnetism, observationally, and searched for predictions. What we found is these:

- 1) We showed a recent delineation of the location of the different arm tracers, including the peak of the total synchrotron emission in a spiral arm offset by about 220 pc from the hot dust lane—see **Figure 1**. The position of the peak total synchrotron emission is within a spiral arm, located between the starformation region (orange lane in **Figure 1**), and the broad diffuse CO lane and Potential Minimum of the wave (blue lane in **Figure 1**); this interesting location should be a prediction of the density-wave theory and of a Magneto-Hydro-Dynamo theory.
- 2) Quite a lot of bibliography was done in order to summarise the current knowledge related to an annulus with a reversed galactic magnetic field (see the Appendix). After re-calibrating to a common distance of the Sun to the Galactic

Center, we propose a statistical analysis to delimitate the reverse annulus (counterclockwise galactic magnetic field)—see Appendix and **Figure 2**. We find an annulus width of 2.1 kpc. We expect that value to be predicted by a dynamo theory suitably fitted to the Milky Way conditions.

- 3) By superimposing the magnetic field reversed annulus on a recent map of the spiral arm locations, looking for a match (yielding our useful Figure 2). Thus the field-reversed annulus encompasses the Crux-Centaurus arm (in Galactic Quadrant IV) and the Sagittarius arm (in Galactic Quadrant I). These are arm segments, not full spiral arms. One sees these as arm segments, not as full long arms. The author does not know of a galactic dynamo theory that mimics these magnetic field observations (clockwise and counterclockwise directions) in the same long spiral arm. The radial location of the reversed annulus (see Appendix and Figure 2), led us to identify the location of the annulus with respect to the nearby spiral arms; existing theories (Galactic dynamo, MHD) should make such a prediction, including the effects on a spiral arm when encountering a Galactic-wide magnetic field reversal.
- 4) Note that observations do not have a clockwise magnetic field in *all* spiral arms, nor a counterclockwise field in *all* interarms, contrary to preliminary numerical models (Fig. 7 in [67]; Fig. 8 in [48]; Fig. 2 in [68]).
- 5) We made a look of six known magnetised supershells near the Sun (within 400 pc)—see the Appendix and Figure 3 with expanding supershells pushing around and compressing the regular large-scale disk magnetic field. This compression must also be occurring everywhere in our Galactic disk, around stellar supershells. What is the role of the interstellar turbulence, with respect to the Galactic-wide magnetic field? Dynamo and MHD theories ought to make a prediction on their magnetic implications.for spiral arm birth and evolution.

We made a bibliographic search for Galactic-wide dynamo theories (Section 3) predicting an annulus with a reversed magnetic field direction (but often too large as compared to our observations).

Density wave models can account for spiral arms in the Milky Way, including the separations of arm tracers in each spiral arm (**Figure 1**). Thus density waves should be incorporated in galactic dynamo theories ([13] [69] or [70]). We are still searching for the answers to four predictions (above): location of peak synchrotron inside the arm width, proper width and location of a reversed magnetic annulus, implication of magnetism for a typical spiral arm, magnetic effects of interstellar turbulence on the regular magnetic field (clockwise or counterclockwise).

Acknowledgements

The figure production made use of the PGPLOT software at the NRC Canada in Victoria, BC.

Data Availability

All data underlying this article are available in the article, and/or will be shared

on reasonable request to the Corresponding author.

Conflicts of Interest

The author declares no conflicts of interest regarding the publication of this paper.

References

- Vallée, J.P. (2022) Catalog of Spiral Arm Tangents (Galactic Longitudes) in the Milky Way. New Astronomy, 97, Article ID: 101896. https://doi.org/10.1016/j.newast.2022.101896
- [2] Vallée, J.P. (2016) A Substructure Inside Spiral Arms, and a Mirror Image across the Galactic Meridian. *The Astrophysical Journal*, 821, Article No. 53. https://doi.org/10.3847/0004-637X/821/1/53
- [3] Vallée, J.P. (2021) Arm Tangents and the Spiral Structure of the Milky Way—The Age Gradient. *International Journal of Astronomy and Astrophysics*, 11, 445-457. https://doi.org/10.4236/ijaa.2021.114022
- [4] Vallée, J.P. (2022) The Observed Age Gradient in the Milky Way—As a Test for Theories of Spiral Arm Structure. *Astrophysics and Space Science*, **367**, Article No. 26. https://doi.org/10.1007/s10509-022-04057-2
- [5] Drimmel, R. and Poggo, E. (2018) On the Solar Velocity. *Research Notes of the AAS*, **2**, Article No. 10. https://doi.org/10.3847/2515-5172/aaef8b
- [6] Roberts, W.W. (1975) Theoretical Aspects of Galactic Research. Vistas in Astronomy, 19, 91-109. https://doi.org/10.1016/0083-6656(75)90008-2
- [7] Vallée, J.P. (2017) A Guided Map to the Spiral Arms in the Galactic Disk of the Milky Way. Astronomical Review, 13, 113-146. https://doi.org/10.1080/21672857.2017.1379459
- [8] Abuter, R., Amorim, A., *et al.* (2019) A Geometric Distance Measurement to the Galactic Center Black Hole with 0.3% Uncertainty. *Astronomy and Astrophysics*, **625**, Article No. L10. https://doi.org/10.1051/0004-6361/201935656
- [9] Vallée, J.P. (2008) New Velocimetry and Revised Cartography of the Spiral Arms in the Milky Way—A Consistent Symbiosis. *The Astrophysical Journal*, **135**, 1301-1310. https://doi.org/10.1088/0004-6256/135/4/1301
- [10] Vallée, J.P. (2015) Different Studies of the Global Pitch Angle of the Milky Way's Spiral Arms. Monthly Notices of the Royal Astronomical Society, 450, 4277-4284. https://doi.org/10.1093/mnras/stv862
- [11] Vallée, J.P. (2017) The Norma Spiral Arm: Large-Scale Pitch Angle. *Astrophysics and Space Science*, **362**, Article No. 173. https://doi.org/10.1007/s10509-017-3145-5
- [12] Lin, C.C. and Shu, F.H. (1964) On the Spiral Structure of Disk Galaxies. The Astrophysical Journal, 140, 646-655. https://doi.org/10.1086/147955
- [13] Chiba, M. and Tosa, M. (1990) Swing Excitation of Galactic Magnetic Fields Induced by Spiral Density Waves. *Monthly Notices of the Royal Astronomical Society*, 244, 714-726. https://doi.org/10.1007/978-94-009-0569-6_38
- [14] Haverkorn, M. (2015) Magnetic Fields in the Milky Way. *Astrophysics and Space Science Library*, **407**, 483-506. https://doi.org/10.1007/978-3-662-44625-6_17
- [15] Shukurov, A. (2002) On the Origin of Galactic Magnetic Fields. *Astrophysics and Space Science*, **281**, 285-288. https://doi.org/10.1007/978-94-017-3311-3_56
- [16] Van Eck, C.L., Brown, J.C., Shukurov, A., et al. (2015) Magnetic Fields in a Sample

- of Nearby Spiral Galaxies. *The Astrophysical Journal*, **799**, Article No. 35. https://doi.org/10.1088/0004-637X/799/1/35
- [17] Kronberg, P.P. and Newton-McGee, K.J. (2011) Remarkable Symmetries in the Milky Way Disk's Magnetic Field. *Publications of the Astronomical Society of Australia*, 28, 171-176. https://doi.org/10.1071/AS10045
- [18] Pelgrims, V., Macias-Perez, J. and Ruppin, F. (2021) Galactic Magnetic Field Reconstruction Using the Polarized Diffuse Galactic Emission: Formalism and Application to Planck Data. Astronomy and Astrophysics, 652, Article No. A130. https://doi.org/10.1051/0004-6361/201833962
- [19] Van Eck, C.L. Brown, J.C., Ordog, A., *et al.* (2021) Revisiting Rotation Measures from the Canadian Galactic Plane Survey: The Magnetic Field in the Disk of the Outer Galaxy. *The Astrophysical Journal Supplement Series*, **253**, Article No. 48. https://doi.org/10.3847/1538-4365/abe389
- [20] Vallée, J.P. (2017) On the Many '3-Kiloparsec Arms'—Shocked Wave and Nuclear Rotation. Astrophysics and Space Science, 362, Article No. 84. https://doi.org/10.1007/s10509-017-3065-4
- [21] Vallée, J.P. (2016) The Start of the Sagittarius Spiral Arm (Sagittarius Origin) and the Start of the Norma Spiral Arm (Norma Origin): Model Computed and Observed Arm Tangents at Galactic Longitudes: -20° < 1 < +23°. *The Astrophysical Journal*, **151**, Article No. 55. https://doi.org/10.3847/0004-6256/151/3/55
- [22] Mao, S., Gaensler, B., Haverkorn, M., et al. (2010) A Survey of Extragalactic Faraday Rotation at High Galactic Latitude: The Vertical Magnetic Field of the Milky Way toward the Galactic Poles. The Astrophysical Journal, 714, 1170-1186. https://doi.org/10.1088/0004-637X/714/2/1170
- [23] Xu, J. and Han, J.L. (2019) Magnetic Fields in the Solar Vicinity and in the Galactic Halo. Monthly Notices of the Royal Astronomical Society, 486, 4275-4289. https://doi.org/10.1093/mnras/stz1060
- [24] Van Eck, C.L., Brown, J.C., Stil, J.M., et al. (2011) Modelling the Magnetic Field in the Galactic Disk Using New Rotation Measure Observations from the Very Large Array. The Astrophysical Journal, 728, Article No. 97. https://doi.org/10.1088/0004-637X/728/2/97
- [25] Vallée, J.P. (2014) The Spiral Arms of the Milky Way: The Relative Location of Each Different Arm Tracer, within a Typical Spiral Arm Width. *The Astrophysical Journal*, **148**, Article No. 5. https://doi.org/10.1088/0004-6256/148/1/5
- [26] Beuermann, K., Kanback, G. and Berhhuijsen, E.M. (1985) Radio Structure of the Galaxy: Thick Disk and Thin Disk at 408 MHz. *Astronomy and Astrophysics*, **153**, 17-34.
- [27] Shanahan, R., Lemmer, S.J., Stil, J.M., Beuther, H., *et al.* (2019) Strong Excess Faraday Rotation on the Inside of the Sagittarius Spiral Arm. *The Astrophysical Journal Letters*, **887**, Article No. L7. https://doi.org/10.3847/2041-8213/ab58d4
- [28] Vallée, J.P. (2011) Magnetic Fields in the Galactic Universe, as Observed in Supershells, Galaxies, Intergalactic and Cosmic Realms. *New Astronomy Reviews*, **55**, 91-154. https://doi.org/10.1016/j.newar.2011.01.002
- [29] Thompson, R. and Nelson, A. (1980) The Interpretation of Pulsar Rotation Measures and the Magnetic Field of the Galaxy. *Monthly Notices of the Royal Astronomical Society*, **191**, 863-870. https://doi.org/10.1093/mnras/191.4.863
- [30] Simard-Normandin, M. and Kronberg, P. (1980) Rotation Measures and the Galactic Magnetic Field. *The Astrophysical Journal*, 242, 74-94. https://doi.org/10.1086/158445

- [31] Rand, R. and Kulkarni, S. (1989) The Local Galactic Magnetic Field. *The Astro-physical Journal*, **343**, 760-772. https://doi.org/10.1086/167747
- [32] Vallée, J.P. (1991) Reversing the Axisymmetric (m=0) Magnetic Fields in the Milky Way. *The Astrophysical Journal*, **366**, 450-454. https://doi.org/10.1086/169579
- [33] Rand, R. and Lyne, A. (1994) New Rotation Measures of Distant Pulsars in the Inner Galaxy and Magnetic Field Reversals. *Monthly Notices of the Royal Astronomical Society*, **268**, 497-505. https://doi.org/10.1093/mnras/268.2.497
- [34] Brown, J.C., Haverkorn, M., Gaensler, B., *et al.* (2007) Rotation Measures of Extragalactic Sources behind the Southern Galactic Plane: New Insights into the Large-Scale Magnetic Field of the Inner Milky Way. *The Astrophysical Journal*, **663**, 258-266. https://doi.org/10.1086/518499
- [35] Andreasyan, R., Mikhailov, E. and Andreasyan, H. (2020) Structure and Features of the Galactic Magnetic Field Reversals Formation. *Astronomy Reports*, 64, 189-198. https://doi.org/10.1134/S1063772920030014
- [36] Taylor, J.H. and Cordes, J.M. (1993) Pulsar Distances and the Galactic Distribution of Free Electrons. *The Astrophysical Journal*, 411, Article No. 674. https://doi.org/10.1086/172870
- [37] Cordes, J.M. and Lazio, T.J. (2002) NE2001. I. A New Model for the Galactic Distribution of Free Electrons and Its Fluctuations. arXiv:astro-ph/0207156.
- [38] Cordes, J.M. and Lazio, T.J. (2003) NE2001. II. Using Radio Propagation Data to Construct a Model for the Galactic Distribution of Free Electrons. arXiv:astro-ph/0301598.
- [39] Yao, J.M., Manchester, R.N. and Wang, N. (2017) A New Electron-Density Model for Estimation of Pulsar and FRB Distances. *The Astrophysical Journal*, 835, Article No. 29. https://doi.org/10.3847/1538-4357/835/1/29
- [40] Georgelin, Y.M. and Georgelin, Y.P. (1976) The Spiral Structure of Our Galaxy Determined from HII Regions. *Astronomy and Astrophysics*, **49**, 57-79.
- [41] Ordog, A., Brown, J.C., et al. (2017) Three-Dimensional Structure of the Magnetic Field in the Disk of the Milky Way. Astronomy and Astrophysics, 603, Article No. A15. https://doi.org/10.1051/0004-6361/201730740
- [42] Sun, X.-H., Reich, W., Waelkens, A. and Ensslin, T. (2008) Radio Observational Constraints on Galactic 3D-Emission Models. *Astronomy and Astrophysics*, **477**, 573-592. https://doi.org/10.1051/0004-6361:20078671
- [43] Vallée, J.P. (2008) An Improved Magnetic Map of the Milky Way, with the Circularly Orbiting Gas and Magnetic Field Lines Crossing the Dusty Stellar Spiral Arms. *The Astrophysical Journal*, **681**, 303-310. https://doi.org/10.1086/588577
- [44] Vallée, J.P., Simard-Normandin, M. and Bignell, R.C. (1988) Excess Rotation Measure and Large Scale Magnetic Field in the Scutum Spiral Arm of Our Galaxy. *The Astrophysical Journal*, **331**, 321-324. https://doi.org/10.1086/166556
- [45] Reissl, S., Stil, J.M., Chen, E., Tress, R.G., Sormani, M.C., et al. (2020) Synthetic Observations of Spiral Arm Tracers of a Simulated Milky Way Analog. Astronomy and Astrophysics, 642, Article No. A201. https://doi.org/10.1051/0004-6361/202037690
- [46] Ma, Y.K., Mao, S.A., Ordog, A. and Brown, J.C. (2020) The Complex Large-Scale Magnetic Fields in the First Galactic Quadrant as Revealed by the Faraday Depth Profile Disparity. *Monthly Notices of the Royal Astronomical Society*, 497, 3097-3117. https://doi.org/10.1093/mnras/staa2105
- [47] Han, J.L. Manchester, R.N., Lyne, A.G., *et al.* (2006) Pulsar Rotation Measures and the Large-Scale Structure of the Galactic Magnetic Field. *The Astrophysical Journal*,

- 642, 868-881. https://doi.org/10.1086/501444
- [48] Han, J.L. (2017) Observing Interstellar and Intergalactic Magnetic Fields. Annual Review of Astronomy and Astrophysics, 55, 111-157. https://doi.org/10.1146/annurev-astro-091916-055221
- [49] Ruzmaikin, A.A., Sokoloff, D.D. and Shukurov, A.M. (1985) Magnetic Field Distribution in Spiral Galaxies. *Astronomy and Astrophysics*, **148**, 335-343.
- [50] Poezd, A., Shukurov, A. and Sokoloff, D. (1993) Global Magnetic Patterns in the Milky Way and the Andromeda Nebula. *Monthly Notices of the Royal Astronomi*cal Society, 264, 285-297. https://doi.org/10.1093/mnras/264.2.285
- [51] Moss, D., Stepanov, R., Arshaktan, T., Beck, R., et al. (2012) Multiscale Magnetic Fields in Spiral Galaxies: Evolution and Reversals. Astronomy and Astrophysics, 537, Article No. A68. https://doi.org/10.1051/0004-6361/201118122
- [52] Moss, D. and Sokoloff, D. (2013) Magnetic Field Reversals and Galactic Dynamos. Geophysical and Astrophysical Fluid Dynamics, 107, 497-505. https://doi.org/10.1080/03091929.2012.732575
- [53] Dobbs, C., Price, D, et al. (2016) Magnetic Field Evolution and Reversals in Spiral Galaxies. Monthly Notices of the Royal Astronomical Society, 461, 4482-4495. https://doi.org/10.1093/mnras/stw1625
- [54] Shukurov, A., Rodrigues, L., Bushby, P., et al. (2019) A Physical Approach to Modelling Large-Scale Galactic Magnetic Fields. Astronomy and Astrophysics, 623, Article No. A113. https://doi.org/10.1051/0004-6361/201834642
- [55] Mikhailov, E. and Khasaeva, T. (2019) Evolution of the Magnetic Field Reversals in Galaxies. *Bulgarian Astronomical Journal*, **31**, 39-50.
- [56] Vallée, J.P. (2018) Meta-Analysis from Different Tracers of the Small Local Arm around the Sun—Extent, Shape, Pitch, Origin. Astrophysics and Space Science, 363, Article No. 243. https://doi.org/10.1007/s10509-018-3463-2
- [57] Vallée, J.P. (2020) Interarm Islands in the Milky Way—The One Near the Cygnus Spiral Arm. Monthly Notices of the Royal Astronomical Society, 494, 1134-1142. https://doi.org/10.1093/mnras/staa758
- [58] Vallée, J.P. (1973) A Study of the Linear Polarisation of Radio Galaxies and Quasars. University of Toronto, Toronto, 1-341.
- [59] Vallée, J.P. and Kronberg, P.P. (1973) Magnetic Field in the Galactic Spiral Arm. Nature Physical Science, 246, 49-51. https://doi.org/10.1038/physci246049a0
- [60] Vallée, J.P. (1984) Effects of Interstellar Magnetic Bubbles and of Galactic Tides on Galactic Magnetic Fields. *Astronomy and Astrophysics*, **136**, 373-377.
- [61] Vallée, J.P. (1993) Interstellar Magnetic Bubbles. The Astrophysical Journal, 419, 670-673. https://doi.org/10.1086/173517
- [62] Vallée, J.P. (1993) Fast Galactic Dynamos and Interstellar Magnetic Bubbles. *Astrophysics and Space Science*, **207**, 109-117. https://doi.org/10.1007/BF00659134
- [63] Broten, N., MacLeod, J. and Vallée, J.P. (1985) An Observational Trend for Large (100-300 pc) Interstellar Magnetic (1-10 μGauss) Bubbles. Astrophysical Letters, 24, 165-171.
- [64] Heiles, C. (1996) The Local Direction and Curvature of the Galactic Magnetic Field Derived from Starlight Polarization. *The Astrophysical Journal*, 462, 316-325. https://doi.org/10.1086/177153
- [65] Uyaniker, B., Furst, E., Reich, W., *et al.* (2001) The Cygnus Superbubble Revisited. *Astronomy and Astrophysics*, **371**, 675-697.

https://doi.org/10.1051/0004-6361:20010387

- [66] Thomson, A., Landecker, T., McClure-Griffiths, N., Dickey, J., et al. (2021) The Global Magneto-Ionic Medium Survey (GMIMS): The Brightest Polarized Region in the Southern Sky at 75cm and Its Implications for Radio Loop II. Monthly Notices of the Royal Astronomical Society, 507, 3495-3518. https://doi.org/10.1093/mnras/stab1805
- [67] Gomez, G.C. and Cox, D.P. (2002) 3D MHD Modeling of the Gaseous Structure of the Galaxy: Setup and Initial Results. *The Astrophysical Journal*, 580, 235-252. https://doi.org/10.1086/343129
- [68] Kong, S. (2022) Dense Gas Formation via Collision-Induced Magnetic Reconnection in a Disk Galaxy with a Bisdymmetric Spiral Magnetic Field. *The Astrophysical Journal*, 933, Article No. 40. https://doi.org/10.3847/1538-4357/ac70cd
- [69] Rohde, R., Rudiger, G. and Elstner, D. (1999) Swing Excitation of Magnetic Fields in Trailing Spiral Galaxies. Astronomy and Astrophysics, 347, 860-865.
- [70] Chamandy, L., Subramanian, K. and Shukurov, A. (2013) Galactic Spiral Patterns and Dynamo Action-II. Asymptotic Solutions. *Monthly Notices of the Royal Astronomical Society*, **433**, 3274-3289. https://doi.org/10.1093/mnras/stt967
- [71] Indrani, C. and Deshpande, A. (1999) The Large Scale Structure of the Galactic Magnetic Field. New Astronomy, 4, 33-40. https://doi.org/10.1016/S1384-1076(98)00038-4
- [72] Vallée, J.P. (2005) Pulsar-Based Galactic Magnetic Map: A Large-Scale Clockwise Magnertic Field with an Anti-Clockwise Annulus. *The Astrophysical Journal*, 619, 297-305. https://doi.org/10.1086/426182
- [73] Noutsos, A., Johnston, S., Kramer, M. and Karastergiou, A. (2008) New Pulsar Rotation Measures and the Galactic Magnetic Field. *Monthly Notices of the Royal Astronomical Society*, 386, 1881-1896. https://doi.org/10.1111/j.1365-2966.2008.13188.x
- [74] West, J., Landecker, T., Gaensler, B., et al. (2021) A Unified Model for the Fan Region and the North Polar Spur: A Bundle of Filaments in the Local Galaxy. The Astrophysical Journal, 923, Article No. 58. https://doi.org/10.3847/1538-4357/ac2ba2
- [75] Vallée, J.P., MacLeod, J. and Broten, N. (1988) Search for an Excess Rotation Measure in the Shell around the Eridanus Cavity. Astronomy and Astrophysics, 196, 255-260.
- [76] Vallée, J.P., Broten, N. and MacLeod, J. (1984) Magnetic Field Structure Associated with the Large 'Monogem' X-Ray Ring. *Astronomy and Astrophysics*, **134**, 199-203.
- [77] Vallée, J.P. and Bignell, R.C. (1983) Magnetic Field Structure in the GUM Nebula Area. *The Astrophysical Journal*, **272**, 131-136. https://doi.org/10.1086/161269
- [78] Panopoulou, G., Dickinson, C., Readhead, A., et al. (2021) Revisiting the Distance to Radio Loops I and IV Using Gaia and Radio/Optical Polarization Data. The Astrophysical Journal, 922, Article No. 210. https://doi.org/10.3847/1538-4357/ac273f

Appendix

As promised in Section 3, we present here in **Table A1** a list of published observations of the top Galactic radius, and of the bottom Galactic radius, for the counterclockwise annulus.

Table A1. Boundaries (top, bottom) of the Counterclockwise magnetic field, in an annulus.

Top Galactic radius ^a	Bottom Galactic radius	Reference
kpc	kpc	
7.6	5.8	Vallée ([32]—Fig. 1)
7.8	5.3	Rand & Lyne ([33]—Fig. 5)
7.5	4.8	Indrani & Deshpande ([71]—Fig. 4)
7.4	5.1	Vallée ([72]—Fig. 4)
5.9	4.2	Brown <i>et al.</i> ([34]—Fig. 4)
7.2	5.8	Sun et al. ([42]—Fig. 10a)
7.7	5.8	Noutsos et al. ([73]—Fig. 7)
8	5.6	Van Eck et al. ([24]—Fig. 6)
8	5.6	Xu & Han ([23]—Fig. 4)
7	4.6	Andreasyan et al. ([35]—abstract)
7.41 ± 0.20	5.26 ± 0.18	Mean and rms (all data)
7.65 ± 0.10	5.48 ± 0.13	Mean and rms (excluding the data from [34] and from [35]
7.58 ± 0.21	5.48 ± 0.22	Mean and rms (all data recently published—since 2008 or later)

^aGalactic radius values, after re-scaling here to a common R_{Sun} value of 8.15 kpc.

As promised in Section 4, we present here in **Table A2** a list of published observations of nearby large magnetised supershells.

Table A2. Nearby large supershells, within 400 pc of the Sun, with an angular diameter larger than 30° and a known magnetic fieldab.

Supershell name	Center long., latit.	Solar Distance	Shell diameter	Shell thickness	Shell magnetic field	Model field (using rotation measure)
Loop II—Cetus arc	110°, -32°	100 pc	100°	5°	17 μG (a)	Fig. 11 in Thomson <i>et al.</i> [66]).
Fan	135°, +0°	100 pc	40°	-	24 μG (b)	Fig. 6 in West <i>et al.</i> ([74])
Eridanus shell	195°, -30°	400 pc	38°	3°	8 μG (a)	Fig. 1 in Vallée <i>et al.</i> ([75])
Monogem ring	203°, +11°	300 pc	30°	5°	4 μG (a)	Fig. 2 in Vallée <i>et al.</i> ([76])
Gum nebula	260°, +0°	400 pc	36°	4°	2 μG (a)	Fig. 3 in Vallée & Bignell ([77])
Loop I—North Polar Spur	329°, +18°	130 pc ^c	116°	8°	6 μG (a)	Fig. 2 in Vallée & Kronberg ([59])

^aReference for coordinates, distance, shell diameter, shell thickness, shell magnetic field: Tables 1 and 2 in Vallée ([61]); ^bReference for coordinates, distance, diameter, magnetic field: Sections 2.2 and 4.1 in West *et al.* ([74]); ^cSolar distance from Panopoulou *et al.* ([78]) was revised, with parts ranging from 105 to 135 pc.