

ISSN Online: 2151-4771 ISSN Print: 2151-4755

# Psychometric and Factor Analysis of the Greek Version of the SpREUK Questionnaire

Nektaria Zagorianakou<sup>1</sup>, Georgios Tsitsas<sup>2</sup>, Elena Dragioti<sup>1</sup>, Zoe Konstanti<sup>1</sup>, Stefanos Mantzoukas<sup>3</sup>, Mary Gouva<sup>1</sup>

<sup>1</sup>Research Laboratory Psychology of Patients, Families and Amp, Department of Nursing, School of Health Sciences, University of Ioannina, Ioannina, Greece

Email: tsitsas@yahoo.com

How to cite this paper: Zagorianakou, N., Tsitsas, G., Dragioti, E., Konstanti, Z., Mantzoukas, S., & Gouva, M. (2023). Psychometric and Factor Analysis of the Greek Version of the SpREUK Questionnaire. *Creative Education*, 14, 1669-1686.

https://doi.org/10.4236/ce.2023.148107

Received: July 12, 2023 Accepted: August 28, 2023 Published: August 31, 2023

Copyright © 2023 by author(s) and Scientific Research Publishing Inc. This work is licensed under the Creative Commons Attribution International License (CC BY 4.0).

http://creativecommons.org/licenses/by/4.0/





#### **Abstract**

The current study examined the psychometric properties and factor structure of the Greek version of the SpREUK questionnaire, which stands for "Spiritual and Religious Attitudes in Dealing with Illness". A total of 429 individuals from various regions of Greece, representing the general population, participated in the study. The sample consisted predominantly of women (65.5%), with a mean age of 37.7 years. Alongside the SpREUK questionnaire, measures of demographic characteristics, the Seeking Spiritual Support subscale of the Family Crisis-Oriented Personal Evaluation Scales (F-COPES), and the Moral-Religious Emphasis Subscale of the Family (FES) were administered. To explore the factor structure, the sample was randomly divided into two subsamples. The first subsample (n1 = 159) underwent exploratory factor analysis, which revealed a three-factor solution. Subsequently, the second subsample (n2 = 270) was used to conduct a confirmatory factor analysis to test the proposed three-factor structure. The results indicated that the Greek version of the SpREUK questionnaire retained the initial three-factor structure, with satisfactory goodness-of-fit indices. The internal reliability of the questionnaire was found to be satisfactory. Additionally, evidence supporting the validity of the scale was obtained, particularly in relation to the Seeking Spiritual Support and Moral-Religious Emphasis subscales. The stability of the questionnaire was established by a high test-retest reliability over a two-month interval (r = 0.86). The Greek 15-item version of the SpREUK questionnaire demonstrates adequate psychometrics and holds promise for assessing spiritual and religious attitudes in individuals in the Greek context, regardless of people's religious background and the presence of a chronic illness.

<sup>&</sup>lt;sup>2</sup>Department of Economy and Sustainable Development, Harokopio University, Athens, Greece

<sup>&</sup>lt;sup>3</sup>Research Laboratory of Integrated Health, Care and Well-Being, Department of Nursing, School of Health Sciences, University of Ioannina, Ioannina, Greece

## **Keywords**

Factor Analysis, Spirituality, Religiosity, Greek Version of the SpREUK Questionnaire

## 1. Introduction

In the context of healthcare, the significance of spirituality and religiosity becomes evident as they contribute to the holistic well-being of patients (Büssing et al., 2007; Kharroubi & Elbarazi, 2023; Zimmer et al., 2016). Spirituality encompasses an individual's sense of meaning, purpose, and connection with the transcendent (Vaughan, 2002), while religiosity involves adherence to specific religious beliefs, practices, and rituals (Astrow et al., 2001). Spirituality and religiosity provide a framework for patients to find solace, hope, and meaning in times of illness or distress (Ardelt et al., 2008; Evans et al., 2018; Zimmer et al., 2016). Engaging with these dimensions can positively influence mental and emotional well-being, coping mechanisms, and resilience (Manning et al., 2019; Pargament et al., 2000; Ryff, 2021; Thuné-Boyle et al., 2006).

Studies have shown that spirituality and religiosity are associated with improved health outcomes and can play a fundamental role in the lives of individuals facing chronic, severe, or fatal illnesses (Elhag et al., 2022; Koenig et al., 2012; Zimmer et al., 2016). These conditions often lead to mental and emotional changes, such as anxiety and depression, that can negatively impact the patient's overall quality of life (Büssing, 2010; Büssing et al., 2005a; Lima et al., 2020) and health prognosis (Dragioti et al., 2023). Faith and belief systems often serve as sources of strength, offering patients a sense of comfort, peace, and purpose amidst challenging healthcare journeys (Büssing, 2010; Bożek et al., 2020; Klimasiński et al., 2022). Recognizing the importance of spiritual reinforcement, many patients turn to prayers, vows, and other religious or spiritual practices as sources of comfort and hope during their recovery journey (Büssing, 2010). By addressing patients' spiritual needs, healthcare professionals can create a supportive and inclusive environment that promotes healing on multiple levels (Koenig et al., 2012).

To effectively address spirituality and religiosity in healthcare, appropriate measurement tools are crucial. The SpREUK questionnaire (SpREUK is an acronym of the German translation of "Spiritual and Religious Attitudes in Dealing with Illness") assesses patients' attitudes and convictions regarding religious and spiritual matters (Büssing, 2010; Büssing et al., 2005a, 2008). It appears to be a reliable scale for assessing a patient's interest in spiritual concerns that is not biased for or against a particular religious commitment (Büssing, 2010; Büssing et al., 2005a, 2008). As the field continues to expand, the psychometric properties of the SpREUK questionnaire are being evaluated in different cultural contexts (Büssing et al., 2005b, 2007, 2016; Ostermann et al., 2004; Pasalar et al., 2022), including this first application in Greece. Therefore, this study aimed to assess the psychometric properties

and factor structure of the Greek version of the SpREUK questionnaire in a sample of the general population.

#### 2. Methods

#### **Participants**

A total of 429 individuals residing in 15 distinct regions of Greece participated in the study, where the Greek translation of the SpREUK was utilized. Our rule of thumb was to enroll more than 300 participants based on recommendations for scale development studies (≥300 considered as good, including Monte Carlo simulations) (Kyriazos, 2018). The inclusion criteria for the sample required participants to be Greek-born and proficient in the Greek language. The primary source of participants was the public university in each region, although additional individuals from the general population were randomly selected to expand the sample. To ensure consistency, participants had to meet specific criteria: they had to be at least 18 years old, possess at least a Primary school education, and not have any current medical diagnosis or a history of psychiatric or other medication-dependent mental disorders. Prior to their involvement, all participants were properly informed that their responses would remain confidential, and their participation in the study was entirely voluntary. Detailed information regarding the demographics of the sample is provided in the results section.

#### Measurements

#### Spiritual and Religious Attitudes in Dealing with Illness (SpREUK)

All participants in the study completed the Greek version of the SpREUK questionnaire. The SpREUK questionnaire was specifically developed to explore how individuals with chronic illnesses, residing in secular societies, perceive the role of spirituality in their approach to dealing with their health conditions, particularly in terms of reactive coping (Büssing, 2010). The SpREUK questionnaire consists of 15 items and demonstrates strong internal consistency (with reliability estimates ranging from 0.86 to 0.91). It provides a total score as well as three subscale scores that assess a) Search for Support/Access, b) Trust in Higher Guidance/Source, and c) Reflection involving a positive interpretation of the disease. This instrument has been validated and proven to be reliable, making it suitable for use with patients in both secular and religious societies (Büssing, 2010).

#### The Family Crisis-Oriented Personal Evaluation Scales (F-COPES)

The study sample was also administered the Greek version of the F-COPES (Gouva et al., 2016; Mccubbin et al., 1985). A five-point Likert-type scale, ranging from 1 (strongly disagree) to 5 (strongly agree) is used to rate the respondents at each item. The F-COPES produces a total score and five subscale scores referring to: 1) Acquiring Social Support, 2) Reframing, 3) Seeking Spiritual Support), 4) Mobilizing Family to Acquire and Accept Help and 5) Passive Appraisal. The total, as well as subscale scores, were calculated by sum of all

individual items' responses. It has been weighed and used in the Greek population and provided satisfactory psychometric properties (Gouva et al., 2016). For the purposes of this study, i.e. to evaluate the convergent validity of the SpREUK questionnaire, only the subscale of Seeking Spiritual Support was used in the analysis.

#### The Family Environment Scale (FES)

The Greek version of the Family Environment Scale (FES) (Gouva et al., 2009; Moos, 1990) was additionally selected to evaluate the convergent validity of the SpREUK questionnaire. The FES measures the family atmosphere, exploring three dimensions of family environment in all types of families (Loveland-Cherry et al., 1989). It consists of 90 items that measure 3 sectors, each of which includes 3, 5 and 2 respectively subscales (that is: A. Relationship Dimensions (Cohesion-Expressiveness-Conflict,) B. Personal Growth Dimensions (Independence-Achievement Orientation-Intellectual & Cultural Orientation-Active Recreational Orientation-Moral Religious Emphasis) and C. System Maintenance Dimensions (Organization-Control) (Lanz & Maino, 2014). It has been used in the Greek population and provided satisfactory psychometric properties (Gouva et al., 2009). For this study, also we used the subscale of Moral Religious Emphasis in the convergent validity analysis.

#### Demographics

Each participant in the study completed a questionnaire that collected information on their socioeconomic characteristics, including age, gender, region of residence, educational qualifications, and marital status.

#### Translation Procedure

The Greek translation of the SpREUK scale was performed by three authors who were part of the present study. Following previous guidelines (Van de Vijver & Hambleton, 1996), two additional independent bilingual psychologists conducted a back-translation of the scale from Greek to English. It is worth noting that these psychologists were unaware of the original version of the scale, ensuring a blind and unbiased evaluation. The translated questionnaire was slightly modified considering the presence of a chronic condition to be useful for people with and without a current condition and was subjected to a thorough comparison with the original version and only a few minor adjustments were made. The modified version was then administered to the study sample. To assess the test-retest reliability of the scale, a subset of 100 individuals (70 women and 30 men) was randomly selected from the original sample two months later.

#### Statistical Analysis

All analyses were performed using Jamovi (Jamovi project: Version 2.3.28; lavaan package) (Rosseel, 2012) and SPSS (IBM Corp) statistical software packages. Descriptive analysis was performed for all variables. For the psychometric analysis, we used analytical approaches that are widely accepted in such studies (Dragioti et al., 2011; Kyriazos, 2018). Data with missing values were excluded

from the analysis. The Content Validity Index (CVI) was applied to content validity of the scale (Polit et al., 2007; Zamanzadeh et al., 2015) while the scale's internal consistency was examined with Cronbach's a coefficient (Cronbach, 1951). To test the suitability of the data for factor analysis, we used the Kaiser-Meyer-Olkin Measure of Sampling Adequacy and Bartlett's Test of Sphericity (Dziuban & Shirkey, 1974). Exploratory Factor Analysis (EFA) was first performed, using maximum likelihood extraction and parallel analysis (Lim & Jahng, 2019) with principal axis factoring in combination with a "promax" rotation (Dragioti et al., 2011). Confirmatory Factor Analysis (CFA) was then performed using maximum likelihood estimation (Gatignon, 2014). To examine the models' goodness of fit, we used the absolute and incremental (relative) fit indices (Kline, 2011): Overall chi-square  $[\chi^2]$  test (Hooper et al., 2007), Root Mean Square Error of Approximation (RMSEA) (Hooper et al., 2007; Steiger, 1990), the Standardized Root Mean Square Residual (SRMR) (Hooper et al., 2007), Tucker-Lewis Index (TLI), and the Comparative Fit Index (CFI) (Bentler, 1990). CFI values of >0.95 indicate good model fit and values of >0.90 acceptable model fit. RMSEA values of <0.08 are indicative of acceptable fit (Gatignon, 2014). The correlation coefficients (Pearson r) were calculated, following a two-month interval to examine the test-retest stability of the questionnaire. Regression analysis was used to assess possible effects of age, gender and education on the three factors and the SpREUK total score.

## 3. Results

## Characteristics of the Sample

The study encompassed a sample size of 429 individuals, with a mean age of 37.7 years (SD =  $\pm 15.1$ ). Women constituted a larger proportion (65.5%) compared to men (34.5%). The majority of participants had either high school degrees or were college students and the majority were also married (59.9%). The characteristics of the total sample are shown in **Table 1**.

## Cultural Adaptation, Linguistic Equivalence, and Content Validity

The entire team of the study members approved the cultural adaptation, linguistic equivalence, and content validity of the Greek version of the SpREUK questionnaire. The CVI for all items exceeded 79% (Polit et al., 2007; Zamanzadeh et al., 2015).

#### Item Reliability Statistics

The reliability of the total questionnaire was satisfactory (Cronbach's  $\alpha = 0.89$ ), and the item reliability statistics ranged between 0.87 and 0.89 (**Supplementary Table S1**). The item-rest correlation ranged between 0.38 and 0.71 (**Figure 1**).

## **Construct Validity**

We divided the dataset into two subsamples of n1 = 159 and n2 = 270 to conduct an exploratory and a confirmatory factor analysis respectively, using the generated random sample function in Jamovi (Version 2.3.28) to ensure the

representative of the entire sample. Subsample 1 included 66.4% women (mean age = 36.60, SD = 15.10) and Subsample 2 included 66.0% women (mean age = 38.70, SD = 15.20). There were no statistically significant differences between the two subsamples (p > 0.05).

## **Exploratory Factor Analysis**

The findings from the EFA in a random subsample (n1) of 159 participants, revealed that the three-factor solution accounted for 69.8% of the variance,

**Table 1.** Characteristics of the sample (N = 429).

Variable	N (%)
Age (yrs)	
Mean (SD)	37.70 (15.12)
Sex	
Men	148 (34.5%)
Women	281 (65.5%)
Educational status	
Primary school	47 (11.0%)
Middle school	52 (12.1%)
High school	106 (24.7%)
College students	162 (37.7%)
University (postgraduate)	47 (11.0%)
Doctorate	15 (3.5%)
Marital status	
Single	134 (31.2%)
Married	257 (59.9%)
Other	38 (8.9%)
FES_MRE	
Mean (SD)	4.39 (2.10)
F-COPES-social support	
Mean (SD)	23.70 (8.09)
F-COPES-reframing	
Mean (SD)	30.20 (6.32)
F-COPES-spiritual support	
Mean (SD)	11.70 (4.35)
F-COPES-accept help	
Mean (SD)	10.40 (4.81)
F-COPES-passive appraisal	
Mean (SD)	10.90 (3.14)

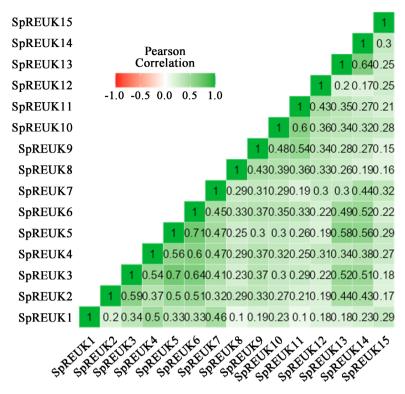


Figure 1. Item-rest correlation of the Greek version of the SpREUK questionnaire.

demonstrating a lack of factor complexity and salient loadings (>0.20) on factors other than the proposed ones. The loadings ranged between 0.506 and 0.900 (Table 2). The Kaiser-Meyer-Olkin Measure of Sampling Adequacy yielded a value of 0.894, indicating that the sample size was sufficient, and Bartlett's Test of Sphericity yielded a significant *p*-value of less than 0.001. A Scree plot (Figure 2) supported the presence of the three-factor structure. The chi-square test statistic for this model was 67.2 (with 51 degrees of freedom [d.f.]). To further explore the latent structure of the questionnaire, a confirmatory factor analysis was subsequently conducted as follows.

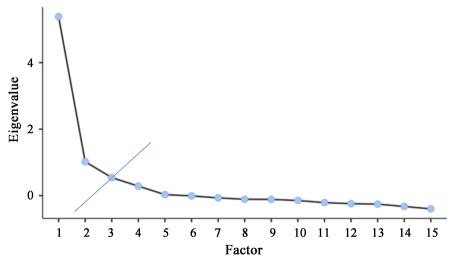
## Confirmatory Factor Analysis

After conducting EFA and determining a suggested three-factor solution, a CFA was subsequently performed on a random subsample (n2) of 270 participants. Both unstandardized and standardized coefficients were utilized, employing maximum likelihood model estimation (**Table 3**). Upon estimating the model, various goodness-of-fit statistics as described above were computed. The findings revealed that the three-factor model (**Figure 3**) demonstrated a particularly good fit to the data, as indicated by the incremental fit indices (CFI = 0.908; TLI = 0.889), and an adequate fit in terms of absolute fit indices (RMSEA = 0.057 and SRMR = 0.084). Specifically, the RMSEA ranged from 0.047 to 0.066. The chi-square test yielded a non-significant result ( $\chi^2$  = 209; d.f. = 87: p > 0.05), indicating that the observed data did not significantly deviate from the model's expected values. However, for comparison, we also examined the fit of a single-factor model, which showed principally poor fit (**Supplementary Table S2**).

Table 2. Exploratory factor analysis.

	Factor			TT-:
	1	2	3	- Uniqueness
SpREUK1			0.809	0.513
SpREUK2	0.640			0.584
SpREUK3	0.757			0.460
SpREUK4	0.588			0.424
SpREUK5	0.813			0.472
SpREUK6	0.666			0.462
SpREUK7			0.577	0.528
SpREUK8		0.506		0.702
SpREUK9		0.633		0.537
SpREUK10		0.717		0.470
SpREUK11		0.900		0.339
SpREUK12		0.526		0.676
SpREUK13			0.787	0.458
SpREUK14			0.707	0.506
SpREUK15			0.513	0.819

 $\it Note.$  "Principal axis factoring" extraction method was used in combination with a "promax" rotation.



**Figure 2.** Sree plot of the explonatory factor analysis of the Greek version of the SpREUK questionnaire.

The factor covariance of Search for Support (Factor 1) was 0.844 with Trust in Higher Guidance (Factor 2) and 0.523 with Reflection (Factor 3) (**Supplementary Table S3**).

Table 3. Thee-factor model unstandardized and standardized coefficients and associated data.

	Factor loadings					95% confidence interval					
Factor	Indicator	Estimate	SE	Lower	Upper	Z	p	Stand. estimate			
	SpREUK2	0.732	0.0533	0.627	0.836	13.73	<0.001	0.626			
	SpREUK3	0.917	0.0473	0.824	1.010	19.39	<0.001	0.805			
Search for support	SpREUK4	0.875	0.0559	0.765	0.984	15.66	<0.001	0.693			
support	SpREUK5	0.982	0.0471	0.889	1.074	20.84	<0.001	0.844			
	SpREUK6	0.992	0.0487	0.897	1.088	20.36	<0.001	0.831			
	SpREUK1	0.641	0.0627	0.518	0.764	10.22	<0.001	0.521			
Trust in	SpREUK7	0.928	0.0658	0.799	1.057	14.09	<0.001	0.687			
higher	SpREUK13	11.439	5.4709	0.716	22.161	2.09	0.037	0.118			
guidance	SpREUK14	0.861	0.0599	0.744	0.979	14.37	<0.001	0.683			
	SpREUK15	0.557	0.0674	0.425	0.690	8.27	<0.001	0.429			
	SpREUK8	0.657	0.0590	0.542	0.773	11.14	<0.001	0.548			
	SpREUK9	0.866	0.0574	0.753	0.978	15.08	<0.001	0.700			
Reflection	SpREUK10	0.891	0.0550	0.783	0.999	16.19	<0.001	0.739			
	SpREUK11	0.898	0.0529	0.794	1.002	16.97	<0.001	0.765			
	SpREUK12	0.600	0.0565	0.489	0.711	10.62	<0.001	0.523			

## Convergent Validity

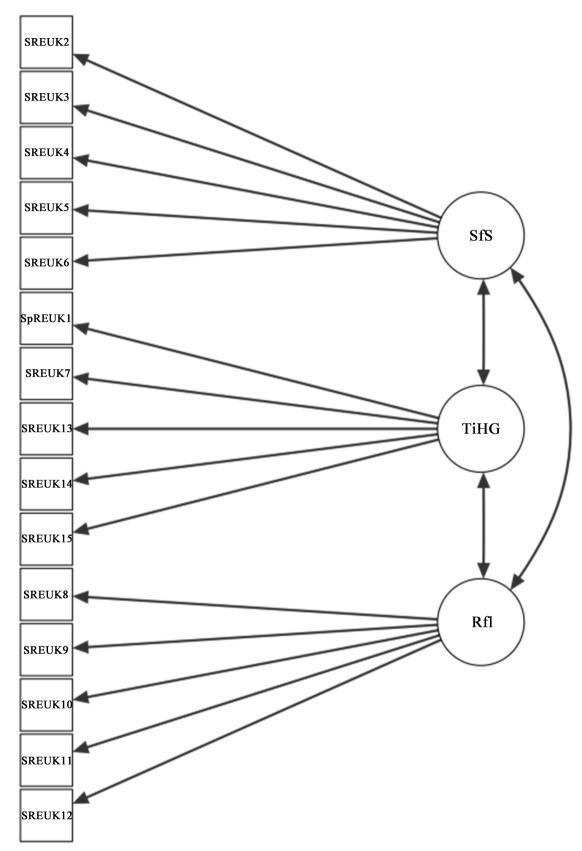
The subsequent analysis involved examining the correlations between the SpREUK scores and the scores on two different subscales: the Moral-Religious Emphasis subscale of the FES (Moos & Moos, 1986), and the Seeking Spiritual Support subscale of the F-COPES (Gouva et al., 2016; Mccubbin et al., 1985). The results indicated that all three factors of the SpREUK questionnaire exhibited statistically significant positive correlations with both subscales (Supplementary Table S4).

### Internal Consistency and Temporal Stability

The Cronbach coefficients for the three subscales ranged between 0.66 and 0.87 (**Supplementary Table S5**). Two months later the SpREUK was readministered to a randomly chosen subset of the original sample (N = 100), to assess the test-retest reliability. At the retest period for this subset Cronbach's  $\alpha$ , was 0.81. The test-retest reliability was r = 0.86 (p < 0.001) for the total SpREUK score. On a subscale level the correlation was: Search for Support r = 0.81, Trust in Higher r = 0.81, Reflection r = 0.95.

#### Age, Sex, and Education Effect

The linear regression analysis showed that only sex significantly affected the three subscales, namely, Search for Support (b = 1.11, p = 0.039), Trust in



**Figure 3.** Path diagram of the factor structure of the Greek version of the SpREUK questionnaire. *Note*: SfS = Search for Support; TiHG = Trust in Higher Guidance; Rfl = Reflection.

Higher (1.09, p = 0.024), Reflection (b = 1.22, p = 0.013) as well as total score of SpREUK (b = 3.78, p = 0.003). Sex variations are shown in **Supplementary Table S5**.

#### 4. Discussion

The present study aimed to investigate the psychometric properties and the factor structure of the Greek version of the SpREUK questionnaire in the general population. The SpREUK is designed to assess peoples' perspectives on spirituality and its role in their approach to illness and well-being (Büssing, 2010; Büssing et al., 2005a, 2008). One notable strength of the SpREUK questionnaire is its ability to capture spiritual aspects without relying on exclusive religious terminology (Büssing, 2010; Büssing et al., 2005a, 2007, 2008, 2016). Given the potential of spirituality to offer individuals a sense of purpose, meaning, and coherence in their lives (Villani et al., 2019), which can enhance the management of life stress (Park, 2005), our objective was also to adapt the questionnaire to facilitate broader usage beyond people with chronic illnesses.

The results showed that this modified questionnaire exhibited good construct validity, as evidenced by Exploratory Factor Analysis (EFA) and Confirmatory Factor Analysis (CFA), which supported the proposed three-factor structure (Büssing, 2010). Therefore, in addition to the total score of the scale, the Greek version of the SpREUK supported the three key dimensions, namely, Search, Trust, and Reflection. The search factor examines the extent to which individuals seek a transcendent source of support or access to spirituality in dealing with their health challenges. The trust dimension evaluates individuals' reliance on higher guidance or a spiritual source of assistance during times of illness. The reflection dimension explores individuals' perception of their illness as an opportunity for personal growth, reflection, and subsequently positive changes in their lives and behaviors (Büssing, 2010; Büssing et al., 2005a, 2007, 2008, 2016).

The results also demonstrated favorable outcomes in terms of cultural adaptation, linguistic equivalence, content validity, internal consistency, and convergent validity. Of particular note, the CVI was satisfactory indicating that the items adequately represented the construct measured and were relevant to the target population (Polit et al., 2007; Zamanzadeh et al., 2015). Reliability analyses indicated satisfactory results for the internal consistency of the total questionnaire as well as for the three subscales. However, only the reflection dimension was minimally acceptable (Cortina, 1993). Despite the above, our study showed that the SpREUK questionnaire is not only a reliable and valid tool, but also demonstrates temporal stability over time. The test-retest reliability coefficient indicated that the questionnaire provides consistent results when administered at different time points, allowing for reliable longitudinal assessments. Furthermore, the SpREUK questionnaire demonstrated convergent validity, as it showed significant positive correlations with relevant subscales of other measures, such as the Moral-Religious Emphasis subscale of the FES and the Seeking Spiritual Sup-

port subscale of the F-COPES.

In terms of limitations, it should be noted that the participants in the current study had a relatively younger age and higher education, which was a result of the sample selection method employed. This may limit the generalizability of the findings, as previous research has indicated that individuals may hold onto their faith or experience an increase in religious practices and beliefs as their age (Bengtson et al., 2015; Koenig, 2006). The relationship between education and spirituality is still under consideration (Van der Walt et al., 2008). Another limitation of the study is that the scale was administered to a sample of the general population with some modifications in the items about the presence of a chronic illness. This differs from previous studies that included individuals with specific chronic illnesses (Büssing et al., 2016; Büssing et al., 2005b, 2007; Ostermann et al., 2004; Pasalar et al., 2022). Consequently, the findings may be influenced by these sample differences, as they are specific to the particular samples used and may not be universal properties of the scale. To address these limitations, future research should focus on investigating the dimensional nature of the SpREUK in clinical samples, including those with chronic illness as well as an aging population. This would provide a more comprehensive understanding of the questionnaire's applicability and validity in different populations.

Overall, the findings of this study provide strong evidence for the validity and reliability of the Greek version of the SpREUK questionnaire. It appears to be a valuable and well-validated instrument for assessing spirituality-related coping strategies in individuals with or without chronic illnesses. Its inclusive approach and good psychometric properties make it suitable for use in both secular and religious societies, providing valuable insights into the role of spirituality in individuals' well-being and coping processes. Researchers and clinicians can confidently utilize this instrument to assess peoples' spirituality-related coping strategies, irrespective of their religious commitments, in both secular and religious societies. This is of great importance if one considered that spirituality and health are intertwined dimensions of human existence that significantly impact well-being (Manning et al., 2019; Pargament et al., 2000; Ryff, 2021; Thuné-Boyle et al., 2006). Understanding and nurturing spirituality can promote physical, psychological, and social health, offering individuals a sense of meaning, purpose, and support in their lives.

## **Data Availability Statement**

The detailed datasets used for analysis during the current study are available by the reasoned request.

#### **Conflicts of Interest**

The authors declare no conflicts of interest regarding the publication of this paper.

## References

Ardelt, M., Ai, A. L., & Eichenberger, S. E. (2008). In Search for Meaning: The Differential

- Role of Religion for Middle-Aged and Older Persons Diagnosed with a Life-Threatening Illness. *Journal of Religion, Spirituality & Aging, 20,* 288-312. https://doi.org/10.1080/15528030802232353
- Astrow, A. B., Puchalski, C. M., & Sulmasy, D. P. (2001). Religion, Spirituality, and Health Care: Social, Ethical, and Practical Considerations. *The American Journal of Medicine*, *110*, 283-287. https://doi.org/10.1016/S0002-9343(00)00708-7
- Bengtson, V., Silverstein, M., Putney, N., & Harris, S. (2015). Does Religiousness Increase with Age? Age Changes and Generational Differences over 35 Years. *Journal for the Scientific Study of Religion*, *54*, 363-379. https://doi.org/10.1111/jssr.12183
- Bentler, P. M. (1990). Comparative Fit Indexes in Structural Models. *Psychological Bulletin*, *107*, 238-246. https://doi.org/10.1037/0033-2909.107.2.238
- Bożek, A., Nowak, P. F., & Blukacz, M. (2020). The Relationship between Spirituality, Health-Related Behavior, and Psychological Well-Being. *Frontiers in Psychology, 11*, Article 1997. https://doi.org/10.3389/fpsyg.2020.01997
- Büssing, A. (2010). Spirituality as a Resource to Rely on in Chronic Illness: The SpREUK Questionnaire. *Religions, 1,* 9-17. <a href="https://doi.org/10.3390/rel1010009">https://doi.org/10.3390/rel1010009</a>
- Büssing, A., Abu-Hassan, W. M., Matthiessen, P. F., & Ostermann, T. (2007). Spirituality, Religiosity, and Dealing with Illness in Arabic and German Patients. *Saudi Medical Journal*, 28, 933-942.
- Büssing, A., Franczak, K., & Surzykiewicz, J. (2016). Spiritual and Religious Attitudes in Dealing with Illness in Polish Patients with Chronic Diseases: Validation of the Polish Version of the SpREUK Questionnaire. *Journal of Religion and Health*, *55*, 67-84. <a href="https://doi.org/10.1007/s10943-014-9967-3">https://doi.org/10.1007/s10943-014-9967-3</a>
- Büssing, A., Matthiessen, P. F., & Ostermann, T. (2005a). Engagement of Patients in Religious and Spiritual Practices: Confirmatory Results with the SpREUK-P 1.1 Questionnaire as a Tool of Quality of Life Research. *Health and Quality of Life Outcomes, 3*, Article No. 53. https://doi.org/10.1186/1477-7525-3-53
- Büssing, A., Ostermann, T., & Matthiesen, P. F. (2008). The SpREUK Questionnaires as Tools to Measure Spiritual/Religious Attitudes of Patients Dealing Will Chronic Diseases. *European Journal of Integrative Medicine*, *1*, 29-30. https://doi.org/10.1016/j.eujim.2008.08.054
- Büssing, A., Ostermann, T., & Matthiessen, P. F. (2005b). Role of Religion and Spirituality in Medical Patients: Confirmatory Results with the SpREUK Questionnaire. *Health and Quality of Life Outcomes, 3*, Article No. 10. https://doi.org/10.1186/1477-7525-3-10
- Cortina, J. M. (1993). What Is Coefficient Alpha? An Examination of Theory and Applications. *Journal of Applied Psychology*, *78*, 98-104. https://doi.org/10.1037/0021-9010.78.1.98
- Cronbach, L. J. (1951). Coefficient Alpha and the Internal Structure of Tests. *Psychometrika*, *16*, 297-334. https://doi.org/10.1007/BF02310555
- Dragioti, E., Radua, J., Solmi, M., Gosling, C. J., Oliver, D., Lascialfari, F., Ahmed, M., Cortese, S., Estradé, A., Arrondo, G., Gouva, M., Fornaro, M., Batiridou, A., Dimou, K., Tsartsalis, D., Carvalho, A. F., Shin, J. I., Berk, M., Stringhini, S. et al. (2023). Impact of Mental Disorders on Clinical Outcomes of Physical Diseases: An Umbrella Review Assessing Population Attributable Fraction and Generalized Impact Fraction. World Psychiatry, 22, 86-104. https://doi.org/10.1002/wps.21068
- Dragioti, E., Vitoratou, S., Kaltsouda, A., Tsartsalis, D., & Gouva, M. (2011). Psychometric Properties and Factor Structure of the Greek Version of the Cardiac Anxiety Questionnaire (CAQ). *Psychological Reports, 109,* 77-92.

#### https://doi.org/10.2466/08.09.15.PR0.109.4.77-92

- Dziuban, C. D., & Shirkey, E. C. (1974). When Is a Correlation Matrix Appropriate for Factor Analysis? Some Decision Rules. *Psychological Bulletin, 81*, 358-361. https://doi.org/10.1037/h0036316
- Elhag, M., Awaisu, A., Koenig, H. G., & Mohamed Ibrahim, M. I. (2022). The Association between Religiosity, Spirituality, and Medication Adherence among Patients with Cardiovascular Diseases: A Systematic Review of the Literature. *Journal of Religion and Health*, *61*, 3988-4027. https://doi.org/10.1007/s10943-022-01525-5
- Evans, W. R., Stanley, M. A., Barrera, T. L., Exline, J. J., Pargament, K. I., & Teng, E. J. (2018). Morally Injurious Events and Psychological Distress among Veterans: Examining the Mediating Role of Religious and Spiritual Struggles. *Psychological Trauma: Theory, Research, Practice, and Policy, 10,* 360-367. https://doi.org/10.1037/tra0000347
- Gatignon, H. (2014). Confirmatory Factor Analysis. In H. Gatignon (Ed.), *Statistical Analysis of Management Data* (pp. 77-154). Springer. https://doi.org/10.1007/978-1-4614-8594-0\_4
- Gouva, M., Damigos, D., Kaltsouda, A., P, B., Tsabouri, S., Mavreas, V., & Bourantas, K. (2009). Psychological Risk Factors in Acute Leukemia. *Interscientific Health Care, 1,* 16-20.
- Gouva, M., Dragioti, E., Konstanti, Z., Kotrotsiou, E., & Koulouras, V. (2016). Translation and Validation of a Greek Version of the Family Crisis Oriented Personal Evaluation Scales (F-COPES). *Interscientific Health Care, 8*, 64-72.
- Hooper, D., Coughlan, J., & Mullen, M. (2007). Structural Equation Modeling: Guidelines for Determining Model Fit. *The Electronic Journal of Business Research Methods*, *6*, 53-60.
- Kharroubi, S. A., & Elbarazi, I. (2023). Editorial: Health-Related Quality of Life in Health Care. *Frontiers in Public Health, 11*, Article 1123180. https://doi.org/10.3389/fpubh.2023.1123180
- Klimasiński, M., Baum, E., Praczyk, J., Ziemkiewicz, M., Springer, D., Cofta, S., & Wieczorowska-Tobis, K. (2022). Spiritual Distress and Spiritual Needs of Chronically Ill Patients in Poland: A Cross-Sectional Study. *International Journal of Environmental Research and Public Health*, 19, Article 5512. <a href="https://doi.org/10.3390/ijerph19095512">https://doi.org/10.3390/ijerph19095512</a>
- Kline, R. B. (2011). Principles and Practice of Structural Equation Modeling (3rd ed.). Guilford Press.
- Koenig, H. G. (2006). Religion, Spirituality and Aging. *Aging & Mental Health*, *10*, 1-3. https://doi.org/10.1080/13607860500308132
- Koenig, H., King, D., & Carson, V. (2012). *Handbook of Religion and Health.* Oxford University Press.
- Kyriazos, T. (2018). Applied Psychometrics: Sample Size and Sample Power Considerations in Factor Analysis (EFA, CFA) and SEM in General. *Psychology, 9*, 2207-2230. https://doi.org/10.4236/psych.2018.98126
- Lanz, M., & Maino, E. (2014). Family Environment Scale. In A. C. Michalos (Ed.), Encyclopedia of Quality of Life and Well-Being Research (pp. 2170-2173). Springer. https://doi.org/10.1007/978-94-007-0753-5\_999
- Lim, S., & Jahng, S. (2019). Determining the Number of Factors Using Parallel Analysis and Its Recent Variants. *Psychological Methods*, 24, 452-467. <a href="https://doi.org/10.1037/met0000230">https://doi.org/10.1037/met0000230</a>
- Lima, S., Garrett, C., Machado, J. C., Vilaça, M., & Pereira, M. G. (2020). Quality of Life in Patients with Mild Alzheimer Disease: The Mediator Role of Mindfulness and Spiri-

- tuality. *Aging & Mental Health, 24*, 2103-2110. https://doi.org/10.1080/13607863.2019.1650891
- Loveland-Cherry, C. J., Youngblut, J. M., & Leidy, N. W. (1989). A Psychometric Analysis of the Family Environment Scale. *Nursing Research*, *38*, 262-266. https://doi.org/10.1097/00006199-198909000-00002
- Manning, L., Ferris, M., Rosario, C. N., Prues, M., & Bouchard, L. (2019). Spiritual Resilience: Understanding the Protection and Promotion of Well-Being in the Later Life. *Journal of Religion, Spirituality & Aging, 31,* 168-186. https://doi.org/10.1080/15528030.2018.1532859
- McCubbin, H. I., Larsen, A. S. M., & Olson, D. H. (1985). *F-COPES: Family Crisis Oriented Personal Evaluation Scales*. University of Wisconsin System.
- Moos, R. H. (1990). Conceptual and Empirical Approaches to Developing Family-Based Assessment Procedures: Resolving the Case of the Family Environment Scale. *Family Process, 29,* 199-208. https://doi.org/10.1111/j.1545-5300.1990.00199.x
- Moos, R. H., & Moos, B. S. (1986). *Family Environment Scale Manual* (2nd ed.). Consulting Psychologists Press.
- Ostermann, T., Büssing, A., & Matthiessen, P. F. (2004). Pilotstudie zur Entwicklung eines Fragebogens zur Erfassung der spirituellen und religiosen Einstellung und des Umgangs mit Krankheit (SpREUK). *Forsch Komplementarmed Klass Naturheilkd, 11*, 346-353. https://doi.org/10.1159/000082816
- Pargament, K. I., Koenig, H. G., & Perez, L. M. (2000). The Many Methods of Religious Coping: Development and Initial Validation of the RCOPE. *Journal of Clinical Psychology*, 56, 519-543.
  - https://doi.org/10.1002/(SICI)1097-4679(200004)56:4<519::AID-JCLP6>3.0.CO;2-1
- Park, C. (2005). Religion as a Meaning-Making Framework in Coping with Life Stress. *Journal of Social Issues*, *61*, 707-729. https://doi.org/10.1111/j.1540-4560.2005.00428.x
- Pasalar, M., Bagheri, Z., Hojati-Moghadam, A., Büssing, A., & Parvizi, M. M. (2022). Psychometric Properties of a Persian Version of the SpREUK-P Questionnaire: An Instrument for Measuring the Importance and Frequency of Spiritual/Religious Practices in Iranian Patients with Chronic Gastrointestinal Diseases. *Journal of Religion and Health*, *61*, 3458-3469. https://doi.org/10.1007/s10943-021-01427-y
- Polit, D. F., Beck, C. T., & Owen, S. V. (2007). Is the CVI an Acceptable Indicator of Content Validity? Appraisal and Recommendations. *Research in Nursing & Health*, *30*, 459-467. https://doi.org/10.1002/nur.20199
- Rosseel, Y. (2012). lavaan: An R Package for Structural Equation Modeling. *Journal of Statistical Software*, 48, 1-36. https://doi.org/10.18637/jss.v048.i02
- Ryff, C. D. (2021). Spirituality and Well-Being: Theory, Science, and the Nature Connection. *Religions (Basel), 12,* Article 914. https://doi.org/10.3390/rel12110914
- Steiger, J. H. (1990). Structural Model Evaluation and Modification: An Interval Estimation Approach. *Multivariate Behavioral Research*, *25*, 173-180. https://doi.org/10.1207/s15327906mbr2502\_4
- Thuné-Boyle, I. C., Stygall, J. A., Keshtgar, M. R., & Newman, S. P. (2006). Do Religious/Spiritual Coping Strategies Affect Illness Adjustment in Patients with Cancer? A Systematic Review of the Literature. *Social Science & Medicine*, *63*, 151-164. https://doi.org/10.1016/j.socscimed.2005.11.055
- Van de Vijver, F., & Hambleton, R. (1996). Translating Tests: Some Practical Guidelines. *European Psychologist, 1,* 89-99. https://doi.org/10.1027/1016-9040.1.2.89
- Van der Walt, J. L., Wolhuter, C. C., & Potgieter, F. (2008). The Intrinsic Relationship be-

- tween Education and Spirituality. Koers-Bulletin for Christian Scholarship, 73, 1-14.
- Vaughan, F. (2002). What Is Spiritual Intelligence? *Journal of Humanistic Psychology*, 42, 16-33. https://doi.org/10.1177/0022167802422003
- Villani, D., Sorgente, A., Iannello, P., & Antonietti, A. (2019). The Role of Spirituality and Religiosity in Subjective Well-Being of Individuals with Different Religious Status. Frontiers in Psychology, 10, Article 1525. <a href="https://doi.org/10.3389/fpsyg.2019.01525">https://doi.org/10.3389/fpsyg.2019.01525</a>
- Zamanzadeh, V., Ghahramanian, A., Rassouli, M., Abbaszadeh, A., Alavi-Majd, H., & Nikanfar, A. R. (2015). Design and Implementation Content Validity Study: Development of an Instrument for Measuring Patient-Centered Communication. *Journal of Caring Sciences*, 4, 165-178. https://doi.org/10.15171/jcs.2015.017
- Zimmer, Z., Jagger, C., Chiu, C.-T., Ofstedal, M. B., Rojo, F., & Saito, Y. (2016). Spirituality, Religiosity, Aging and Health in Global Perspective: A Review. *SSM-Population Health*, *2*, 373-381. <a href="https://doi.org/10.1016/j.ssmph.2016.04.009">https://doi.org/10.1016/j.ssmph.2016.04.009</a>

## **Supplementary Material**

**Table S1.** Item reliability statistics total sample (N = 429).

	Mean	SD	Item-rest correlation	If item dropped Cronbach's α
SpREUK1	3.37	1.23	0.416	0.885
SpREUK2	2.18	1.17	0.549	0.879
SpREUK3	2.16	1.14	0.672	0.874
SpREUK4	2.82	1.26	0.643	0.875
SpREUK5	2.02	1.17	0.698	0.873
SpREUK6	2.23	1.19	0.705	0.872
SpREUK7	3.12	1.35	0.577	0.878
SpREUK8	2.93	1.20	0.438	0.884
SpREUK9	3.02	1.23	0.539	0.880
SpREUK10	2.80	1.21	0.551	0.879
SpREUK11	2.73	1.17	0.496	0.881
SpREUK12	3.59	1.14	0.419	0.884
SpREUK13	1.97	1.13	0.590	0.878
SpREUK14	2.13	1.26	0.596	0.877
SpREUK15	2.97	1.30	0.376	0.887

Table S2. Goodness-of-fit statistics for the two examined models.

	Or	ne factor mo	RMSEA 90% CI		
-	TLI	SRMR	RMSEA	Lower	Upper
CFI					
0.762	0.722	0.160	0.119	0.105	0.133
Three-factor model					
0.908	0.889	0.084	0.0570	0.0478	0.0665

*Note*: CFI = Comparative Fit Index; TLI = Tucker-Lewis Index; RMSEA = Root Mean Square Error of Approximation; SRMR = Standardized Root Mean Square Residual.

Table S3. Factor covariances.

		Estimata	Estimate SE -		95% confidence interval			Stand.
		Estimate SE		Lower	Upper	Z	P	estimate
	Search for support	1.000a						
Search for support	Trust in higher guidance	0.844	0.0319	0.782	0.907	26.5	< 0.001	0.844
	Reflection	0.532	0.0440	0.446	0.619	12.1	< 0.001	0.532
Trust in higher	Trust in higher guidance	$1.000^{\mathrm{a}}$						
guidance	Reflection	0.523	0.0522	0.421	0.626	10.0	< 0.001	0.523
Reflection	Reflection	1.000a						

Note: <sup>a</sup>Fixed parameter.

**Table S4.** Correlation matrix total sample (N = 429).

		SEARCH_FOR _SUPPORT_ SpREUK	TRUST_IN_ HIGHER_ SpREUK	REFLECTI ON_ SpREUK	TOTAL_S COR_ SpREUK	FES_MRE	SPIRITUAL_ SUPPORT_ F_COPES
SEARCH_FOR_SUPPORT_S	Pearson's r	_					
pREUK	<i>p</i> -value	_					
TRUST_IN_HIGHER_SpRE UK	Pearson's r	0.694***	_				
	<i>p</i> -value	< 0.001	_				
DEFI ECTION & DELIK	Pearson's r	0.475***	0.445***	_			
REFLECTION_SpREUK	<i>p</i> -value	< 0.001	< 0.001	_			
	Pearson's r	0.878***	0.853***	0.764***	_		
TOTAL_SCOR_SpREUK	<i>p</i> -value	< 0.001	< 0.001	< 0.001	_		
EEC MDE	Pearson's r	0.372***	0.447***	0.166***	0.395***	_	
FES_MRE	<i>p</i> -value	< 0.001	< 0.001	< 0.001	< 0.001	_	
SPIRITUAL_SUPPORT_F_C	Pearson's r	0.436***	0.538***	0.269***	0.498***	0.551***	_
OPES	<i>p</i> -value	< 0.001	< 0.001	< 0.001	< 0.001	< .001	_

*Note*:  ${}^*p < 0.05$ ,  ${}^{**}p < 0.01$ ,  ${}^{***}p < 0.001$ .

Table S5. Means, standard deviations, and correlations.

	Total (N	= 429)	Men (N = 148)	Cronbach's	Correlation		
	Mean	SD	Mean (SD)	Mean (SD)	α	1	2
1. Search for support	11.40	4.79	10.80 (4.52)	11.70 (4.91)	0.87	_	
2. Trust in higher guidance	13.60	4.32	12.90 (4.47)	13.90 (4.21)	0.78	0.69***	_
3. Reflection	15.00	4.40	14.30 (4.66)	15.40 (4.21)	0.66	0.48***	0.45***

*Note*: p < 0.05, p < 0.01, p < 0.01.