

# **SOC Turnover and Lime-CO<sub>2</sub> Evolution during Liming of an Acid Andisol and Ultisol**

Wilfredo A. Dumale Jr.<sup>1,2\*</sup>, Tsuyoshi Miyazaki<sup>2</sup>, Kenta Hirai<sup>2</sup>, Taku Nishimura<sup>2</sup>

<sup>1</sup>Department of Plant Science, Nueva Vizcaya State University, Bayombong, Nueva Vizcaya, Philippines; <sup>2</sup>Department of Biological and Environmental Engineering, University of Tokyo, Tokyo, Japan. Email: <sup>\*</sup>dumalewajr@soil.en.a.u-tokyo.ac.jp; dumalewajr@nvsu.edu.ph

Received June 15th, 2011; revised July 24th, 2011; accepted August 10th, 2011

# ABSTRACT

Agricultural liming contributes significantly to atmospheric  $CO_2$  emission from soils but data on magnitude of limecontributed  $CO_2$  in a wide range of acid soils are still few. Data on lime-contributed  $CO_2$  and SOC turnover for global acid soils are needed to estimate the potential contribution of agricultural liming to atmospheric  $CO_2$ . Using  $Ca^{13}CO_3$ ( $^{13}C$  99%) as lime and tracer, here we separated lime-contributed and SOC-originated  $CO_2$  evolution in an acidic Kuroboku Andisol from Tanashi, Tokyo Prefecture ( $35^{\circ}44' N$ ,  $139^{\circ}32' E$ ) and Kunigami Mahji Ultisol of Nakijin, Okinawa Prefecture, Japan ( $26^{\circ}38' N$ ,  $127^{\circ}58' E$ ). On the average, lime- $CO_2$  was 76.84% (Kuroboku Andisol) and 66.36% (Kunigami Mahji Ultisol) of overall  $CO_2$  emission after 36 days. There was increased SOC turnover in all limed soils, confirming priming effect (PE) of liming. The calculated PE of lime (Kuroboku Andisol, 51.97% - 114.95%; Kunigami Mahji Ultisol, 10.13% - 35.61%) was entirely  $^{12}C$  turnover of stable soil organic carbon (SOC) since SMBC, a labile SOC pool, was suppressed by liming in our experiment. Our results confirmed that mineralization of lime-carbonates is the major source of  $CO_2$  emission from acid soils during agricultural liming. Liming can influence the size of  $CO_2$  evolution from agricultural ecosystems considering global extent of acid soils and current volume of lime utilization. We propose the inclusion of liming in simulating carbon dynamics in agricultural ecosystems.

Keywords: Agricultural Liming, Soil Organic Carbon, SOC Turnover, Andisol, Ultisol

# 1. Introduction

Agricultural liming has increased with agricultural intensification and periodic use has become necessary to counteract acidification of cultivated soils [1,2] brought by inorganic fertilization, cultivation of N-fixing crops, and crop removal. The chemical liberation of CO<sub>2</sub> from lime has been recognized to contribute significantly to the CO<sub>2</sub> emissions from agricultural soils [3,4]. However, the default methodology of the Intergovernmental Panel for Climate Change that assumes that all carbon in applied lime dissolve as  $CO_2$  [5] tends to overestimate lime contribution to atmospheric CO<sub>2</sub>. This is challenged by several authors [6,7]. Biological theory suggests that the dissolution of carbonate minerals can act as either a net source or sink for  $CO_2$  [6], depending whether the reaction occurs with either strong acids or carbonic acid. The dissolved "soil CO2", from root and microbial respiration exists in equilibrium with the weak acid H<sub>2</sub>CO<sub>3</sub>. Soil CO<sub>2</sub> reacts with the lime involving dolomite as an example:

$$CaMg(CO_3)_2 + 2H_2CO_3 \leftrightarrow Ca^{2+} + Mg^{2+} + 4HCO_3^-$$

This case is a sink for soil  $CO_2$  since the reaction produces two moles of  $CO_2$ -equivalent  $(2HCO_2^-)$  for every mole of gaseous  $CO_2$  taken up. Most of the dissolution of carbonate minerals in moderately acid, neutral and alkaline soils can be pointed to carbonic acid weathering. This is the major natural process of limestone weathering and the primary source of alkalinity of most surface and groundwaters [8]. If, however, H<sup>+</sup> comes in contact with the  $HCO_3^-$ , it will be consumed and  $CO_2$  will be produced [6]. During nitrification of  $NH_4^+$  to  $NO_3^-$ , strong acids such as  $HNO_3$  may be present, and the dissolution of carbonate minerals acts as a  $CO_2$  source:

$$CaMg(CO_3)_2 + 4HNO_3 \leftrightarrow$$
$$Ca^{2+} + Mg^{2+} + 4NO_3^- + 2CO_2 + 2H_2O_2$$

This reaction becomes important at pH < 5 and greatly enhances the dissolution rate of lime [9]. Experimental data is still insufficient to reliably estimate how much of the applied lime is released as  $CO_2$  to the atmosphere [5], and its effect to the soil organic carbon (SOC) pools. Results on effects of lime on  $CO_2$  emissions are highly diverse [10]; hence, a refinement of the  $CO_2$  emissions as a consequence of liming in acid soils is needed. The use of tracers allows the separation of lime and SOC-CO<sub>2</sub>, which is impossible using conventional methods. In the present study, we separated lime- and SOC-CO<sub>2</sub> using  $Ca^{13}CO_3$  (<sup>13</sup>C 99%) as lime and tracer. Specifically, the study aimed to determine (1) the relative contribution of applied lime and SOC to  $CO_2$  evolution; and (2) measure the priming effect (PE) of lime to SOC.

### 2. Materials and Methods

#### 2.1. Soil Sampling and Incubation Experiment

Two acid soils high and low in carbon content (Table 1): a Kuroboku Andisol from Tanashi, Tokyo Prefecture (35°44' N 139°32' E) and Kunigami Mahji Ultisol of Nakijin, Okinawa Prefecture, Japan (26°38' N 127°58' E) were used. The soil samples were sieved in 2-mm copper sieve after air drying for two to three days. Visible roots and other organic debris were handpicked during sieving. In a separate experiment, the field capacity (FC) of the samples was measured for moisture adjustments in the experimental treatments. To determine the amount of lime (Ca<sup>13</sup>CO<sub>3</sub>; <sup>13</sup>C 99 %) needed to raise the soil pH to 6.5 (results in Table 1), a separate liming experiment using the calcium carbonate and aeration method [11] was done. Laboratory incubation was conducted at 20°C constant temperature for 36 days in transparent 500-ml glass bottles [12]. Experimental units consisted of 10 g soil adjusted to 70 (FC70) and 30% (FC30) of the soils' field capacity. The lime was incorporated to the soil before sealing the bottles. Air and moisture were replenished inside the bottles every six days. This was done by passing the air in a canister of de-ionized water. The inlet and outlet valves of the experimental bottles were allowed open for two minutes for this purpose. Sufficient number of experimental units was prepared to allow for three replicates per treatment.

#### 2.2. Gas Chromatography-Mass Spectrometry

 $CO_2$  evolution was measured once every 24 hours during the first 12 days and thereafter at three days interval. Gas samples (3 ml) were obtained using a 5-ml plastic syringe (Nipro, Japan) fitted with  $0.70 \times 38.00$  mm needle (Nipro, Japan). These were injected in transparent 3-ml capacity pre-evacuated glass vials fitted with a rubber septum. From there, 0.3 milliliter gas sample was injected into a GCMS2010 chromatograph (Shimadzu Corporation, Japan) coupled to a GCMS 2010Plus gas chromatograph mass spectrometer (Shimadzu Corporation, Japan) to distinguish <sup>12</sup>CO<sub>2</sub> and <sup>13</sup>CO<sub>2</sub> evolution. Priming effect (PE, %) was calculated as:

$$PE = 100[({}^{12}CO_2 - C_{limed} - {}^{12}CO_2 - C_{non-limed})/{}^{12}CO_2 - C_{non-limed}].$$

#### 2.3. Soil Microbial Biomass Carbon

Before and after incubation, soil microbial biomass carbon (SMBC) was measured using the chloroform-fumigation method [13] to determine the effect of lime to microbial growth. The organic carbon in the extracts was measured using a TOC-VCSN organic carbon analyzer (Shimadzu Corporation, Japan). SMBC was calculated using the formula [14]:

 $SMBC(mg \cdot kg^{-1}) = 0.45[TOC_{fumigated} - TOC_{non-fumigated}].$ 

# 3. Results and Discussion

# 3.1. Lime-C (<sup>13</sup>CO<sub>2</sub>-C) in Evolved CO<sub>2</sub>

Lime solubilization was highly dependent on the availability of sufficient soil moisture which influenced lime-CO<sub>2</sub> evolution (Figure 1). In Kuroboku Andisol at FC70, <sup>13</sup>CO<sub>2</sub>-C evolution was dramatic in the first 24 hours after lime application, where 83. 93 mg $\cdot$ kg<sup>-1</sup> has evolved. Cumulative <sup>13</sup>CO<sub>2</sub>-C evolution after 36 days was 292.87 mg·kg<sup>-1</sup>, which was 22.8% of applied Ca<sup>13</sup>CO<sub>3</sub>-C. At FC30, the slope of increase of cumulative <sup>13</sup>CO<sub>2</sub>-C was almost uniform during the first 12 days after lime application. Cumulative <sup>13</sup>CO<sub>2</sub>-C was 297.28 mg·kg<sup>-1</sup>, which corresponded to 23.1% of the Ca<sup>13</sup>CO<sub>3</sub>-C. The wide difference in <sup>13</sup>CO<sub>2</sub>-C evolution between FC70 and FC30 was only highly evident during the early stage of incubation. At latter stage (starting at 12 days), the difference in <sup>13</sup>CO<sub>2</sub>-C between FC70 and FC30 was small. At this stage, soil moisture would have been similar, explaining the nearly equivalent amounts of solubilized  $Ca^{13}CO_3$ and evolved <sup>13</sup>CO<sub>2</sub>-C. This trend was also observed in Kunigami Mahji Ultisol, where abrupt lime solubilization also occurred within 24 hours. Cumulative <sup>13</sup>CO<sub>2</sub>-C evolution was 79.44 mg·kg<sup>-1</sup>, which was 14.1% of applied Ca<sup>13</sup>CO<sub>3</sub>-C at FC70. At FC30, the slope was almost uniform starting from 48 hours (2 days) after liming. Cumulative <sup>13</sup>CO<sub>2</sub>-C evolution was 29.93 mg·kg<sup>-1</sup>, which corresponded to 5.3% of applied Ca<sup>13</sup>CO<sub>3</sub>-C. Our data showed that when the soil tends to be dry, the applied

Table 1. Some physico-chemical properties of Kuroboku Andisol and Kunigami Mahji Ultisol.

Soil	Texture	Field capacity (%)	Total C (%)	Total N (%)	pН	Lime requirement (tons·ha <sup>-1</sup> )
Kuroboku Andisol	light clay	52.00	11.1	0.75	5.2	6.0
Kunigami Mahji Ultisol	light clay	28.13	0.25	-	4.2	4.8

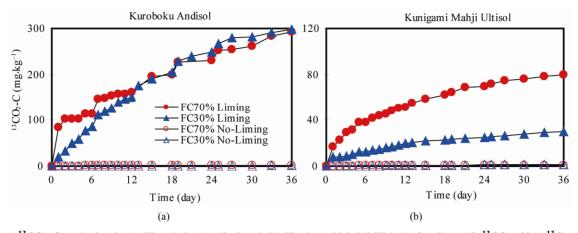


Figure 1. <sup>13</sup>CO<sub>2</sub>-C evolution in (a) Kuroboku Andisol and (b) Kunigami Mahji Ultisol after lime (Ca<sup>13</sup>CO<sub>3</sub>; 99% <sup>13</sup>C) application.

lime may not be solubilized at once. After 36 days, less than 25% of applied Ca<sup>13</sup>CO<sub>3</sub>-C evolved as CO<sub>2</sub> in all limed soils, indicating that most of the lime was retained in soil. However, lime-CO<sub>2</sub> was 74.37% - 79.32%, and 62.32% - 70.4% of CO<sub>2</sub>-C evolutions from Kuroboku Andisol, and Kunigami Mahji Ultisol, respectively. This showed that most of the CO<sub>2</sub> evolution in limed soils originated from lime. Biasi *et al.* [15], found that "more than 50%" of CO<sub>2</sub> release was attributable to lime-carbonates in a similar short-term incubation study.

### 3.2. <sup>12</sup>C Turnover and Soil Microbial Biomass Carbon

In our experiment, evolved <sup>12</sup>CO<sub>2</sub>-C entirely originated from SOC turnover, since there was no source of <sup>12</sup>C other than the SOC. Cumulative <sup>12</sup>CO<sub>2</sub>-C was consistently higher in limed treatments of both soils (**Figure 2**). In Kuroboku Andisol, cumulative <sup>12</sup>CO<sub>2</sub>-C at FC70, 36 days after liming was 100.91, compared to 66.4 mg·kg<sup>-1</sup> in the non-limed treatment. At FC30, cumulative <sup>12</sup>CO<sub>2</sub>-C was 77.51 and 36.06 mg·kg<sup>-1</sup> in the limed and nonlimed treatments, respectively. In Kunigami Mahji Ultisol, cumulative <sup>12</sup>CO<sub>2</sub>-C was 33.4 in the limed treatment and 24.63 mg kg<sup>-1</sup> in the non-limed at FC70. At FC30, limed and non-limed soils had cumulative <sup>12</sup>CO<sub>2</sub>-C of 18.1 and 16.43 mg·kg<sup>-1</sup>, respectively. The higher emission in Kuroboku Andisol than in Kunigami Mahii Ultisol can be explained by the difference in their carbon contents (Table 1). The rate of SOC loss is higher in soils with high initial SOC levels than those with low initial levels [16]. Our data confirmed that there was increase in SOC turnover when lime is added to acid soils. This is priming effect of lime application. Priming effects are strong short-term changes in the turnover of soil organic matter caused by comparatively moderate treatments of the soil [17].

To determine whether the increases in  ${}^{12}CO_2$ -C evolution in the limed soils were a result of the flush in micro-

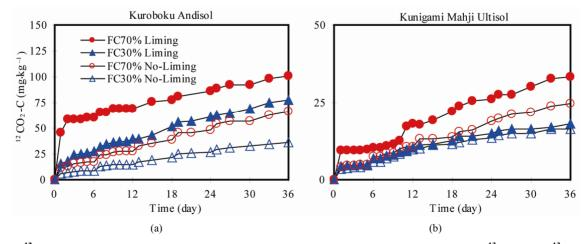


Figure 2. <sup>12</sup>CO<sub>2</sub>-C evolution in (a) Kuroboku Andisol and (b) Kunigami Mahji Ultisol after lime (Ca<sup>13</sup>CO<sub>3</sub>; 99% <sup>13</sup>C) application.

bial population, we compared SMBC in limed and nonlimed soils at the end of incubation. SMBC is a measurable fraction of labile SOC, having turnover times of days to months [18]. It is generally accepted that lime application to soil causes a change in microbial biomass, and microbial dynamics and diversity [19,20]. Some workers reported 20-fold increase in bacterial population in 32 days [21] and by about 12% increase in SMBC [22].

SMBC was suppressed in all limed treatments (Figure 3), contrary to previous findings [e.g. 23]. This confirmed the suppressive effect of liming on microbial growth. Bååth et al. [24] also found a strong decrease in the number of fungi and bacteria after the use of lime in a spruce forest, despite an increase in pH. At higher soil pH, fungi cannot function optimally and as the acidic habitat changes, their role is taken over by different microorganisms, possibly prokaryotes [20]. New populations could have been activated with the rise in pH. After liming, the increase in pH allowed a wide range of prokaryotes to develop. This consequently limited thespectrum of fungal species and resulted to the decrease in SMBC in our experiment. The rise in soil pH may have allowed microbial communities able to use SOC. Fontaine et al. [25] proposed a similar mechanism involving organic matter. Therefore, the extra <sup>12</sup>CO<sub>2</sub>-C in limed treatments cannot be explained by increase in SMBC, since liming significantly suppressed the microbial population in our experiment. According to the theory of stressed ecosystems [26], the rise in CO<sub>2</sub> was a result of increased respiration of the stressed microbial community due to liming.

#### 3.3. Priming Effect of Lime Application

Extra  ${}^{12}CO_2$ -C evolution from Kuroboku Andisol was 34.51 and 41.45 mg·kg<sup>-1</sup> in the FC70 and F30 treatments,

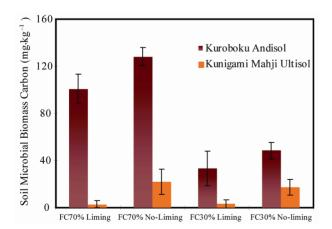


Figure 3. Change in soil microbial biomass carbon (SMBC) after 36 days.

respectively (**Figure 4**). In Kunigami Mahji Ultisol, lime-induced extra  $^{12}CO_2$ -C evolution was 8.77 (FC70) and 1.66 (FC30) mg·kg<sup>-1</sup>. Calculated PE for Kuroboku Andisol was 51.97% - 114.95%, while 10.13% - 35.61% for Kunigami Mahji Ultisol. These corresponded to 0.03% - 0.04% and 0.07% - 0.35% of SOC, respectively. Priming effect of this magnitude can significantly contribute to atmospheric CO<sub>2</sub> concentrations considering present global area of acid soils that periodically receive lime. Small SOC turnover could significantly alter CO<sub>2</sub> concentration in the atmosphere [27].

For example, in the US in 2001, an estimated 4.4 - 6.6 million tons CO<sub>2</sub> was produced from the total lime applications, equivalent to 22% of applied lime [7]. In Brazil, average lime-derived CO<sub>2</sub> emission during 1990-2000 was 7.2 million tons  $y^{-1}$  [28] which was almost 1% of the total greenhouse gas emissions of Brazil in 1994 [29]. Reports of agronomically significant increases in mineralization after liming [4,23] did not identify which specific SOC pool was the source of extra CO<sub>2</sub> evolution. Here we have confirmed that the extra <sup>12</sup>CO<sub>2</sub>-C evolution in our limed treatments is real priming effect [17]. This originated from a stable SOC pool, and not from the labile SOC, as evidenced by the decrease in SMBC (Figure 3). Dumale et al. [12] put forward earlier observations after finding significant decline in mineral-associated organic carbon, a stable SOC fraction, after fresh organic matter is added to the soil.

# 4. Conclusions

The magnitude of lime- $CO_2$  during liming of acid soils could significantly impact global  $CO_2$  emissions from agricultural ecosystems considering present global volume of lime utilization and continued increase in area of

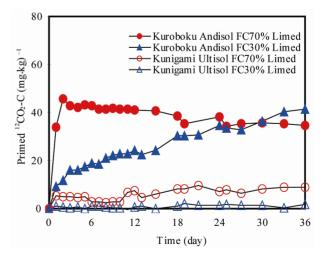


Figure 4. Primed <sup>12</sup>CO<sub>2</sub>-C in limed Kuroboku Andisol and Kunigami Mahji Ultisol.

world's acid soils. Further, brief and small SOC turnover (priming effect) from limed acid soils can also influence global atmospheric  $CO_2$  and could alter carbon storage capacities of these soils. To this end, data on SOC turnover and the extent of lime-contributed  $CO_2$  emission in the world's major acid soils are needed. More research must be done in this area. We need to incorporate the effect of lime utilization in our present soil organic matter models and  $CO_2$  cycling simulation studies in agricultural ecosystems.

# 5. Acknowledgements

The authors thank Mr. Hiromi Imoto for his assistance and expertise in the instrumentations, and to all members of the Laboratory of Soil Physics and Soil Hydrology, Department of Biological and Environmental Engineering of the University of Tokyo for their assistance in soil sampling.

#### REFERENCES

- J. Fisher, A. Diggle and B. Bowden, "Quantifying the Acid Balance for Broad-Acre Agricultural Systems," A. D. Robson, *Handbook of Soil Acidity*, CRC Press, Boca Raton, Florida, 2003, pp. 117-133.
- [2] K. R. Helyar and W. M. Porter, "Soil Acidification, Its Measurement and the Processes Involved," A. D. Robson, *Soil Acidity and Plant Growth*, Elsevier, New York, 1989, pp. 61-101.
- [3] G. P. Robertson, E. A. Paul and R. R. Harwood, "Green-House Gases in Intensive Agriculture: Contributions of Individual Gases to the Radiative Forcing of the Atmosphere," *Science*, Vol. 289, No. 5486, 2001, pp. 1922-1925. doi:10.1126/science.289.5486.1922
- [4] J. A. Baldock, M. Aoyama, J. M. Oades, C. Susanto and D. Grant, "Structural Amelioration of a South Australian Red-Brown Earth Using Calcium and Organic Amendments," *Australian Journal of Soil Research*, Vol. 32, No. 3, 1994, pp. 571-594. <u>doi:10.1071/SR9940571</u>
- [5] IPCC, "IPCC Guidelines for National Greenhouse Gas Inventories: Agriculture, Forestry and other Land Use," Vol. 4, IPCC/OECD/IEA, Japan, 2006.
- [6] S. K. Hamilton, A. L. Kurzman, C. Arango, L. Jin and G. P. Robertson, "Evidence for Carbon Sequestration by Agricultural Liming," *Global Biogeochemical Cycles*, Vol. 21, 2007, GB2021. <u>doi:10.1029/2006GB002738</u>
- [7] T. O. West and A. C. McBride, "The Contribution of Agricultural Lime to Carbon Dioxide Emissions in the United States: Dissolution, Transport, and Net Emissions," *Agricultural Ecosystems and Environment*, Vol. 108, No. 2, 2005, pp. 145-154. doi:10.1016/j.agee.2005.01.002

- [8] W. Stumm and J. Morgan, "Aquatic Chemistry: Chemical Equilibria and Rates in Natural Waters," 3rd Edition, John Wiley & Sons Ltd., Hoboken, New Jersey, 1996.
- [9] L. N. Plummer, D. L. Parkhurst and T. M. Wigley, "Critical Review of the Kinetics of Calcite Dissolution and Precipitation," C. Daniel, R. L. Melchior, *et al.* (eds.), *Chemical Modeling of Aqueous Systems*, American Chemical Society, Washington, D.C., 1979, pp. 537-573.
- [10] P. J. Martikainen, "Microbial Processes in Boreal Forest Soils as Affected by Forest Management Practices and Atmospheric Stress," In: G. Stotzky and J. M. Bollag, Eds., *Soil Biochemistry*, Marcel and Dekker, Inc., New York, 1996, pp. 195-232.
- [11] A. Chiba and H. Shinke, "Estimation of Lime Requirement of Soil with Calcium Carbonate and Aeration Method," *Japanese Journal of Soil Science and Plant Nutrition*, Vol. 48, No. 7-8, 1997, pp. 237-242.
- [12] W. A. Dumale Jr., T. Miyazaki, T. Nishimura and K. Seki, "CO<sub>2</sub> Evolution and Short-Term Carbon Turnover in Stable Soil Organic Carbon from Soils Applied with Fresh Organic Matter," *Geophysical Research Letters*, Vol. 36, 2009, p. 6. <u>doi:10.1029/2008GL036436</u>
- [13] E. D. Vance, P. C. Brookes and D. S. Jenkinson, "An Extraction Method for Measuring Soil Microbial Biomass C," Soil Biology & Biochemistry, Vol. 19, No. 6, 1987, pp. 703-707. doi:10.1016/0038-0717(87)90052-6
- [14] J. Wu, R. G. Joergensen, B. Pommerening, R. Chaussod and P. C. Brookes, "Measurement of Soil Microbial Bio-Mass C by Fumigation-Extraction—An Automated Procedure," *Soil Biology & Biochemistry*, Vol. 22, No. 8, 1990, pp. 1167-1169. <u>doi:10.1016/0038-0717(90)90046-3</u>
- [15] C. Biasi, S. E. Lind, N. M. Pekkarinen, J. T. Huttunen, N. J. Shurpali, N. P. Hyvönen, M. E. Repo and P. J. Martikainen, "Direct Experimental Evidence for the Contribution of Lime to CO<sub>2</sub> Release from Managed Peat Soil," *Soil Biology & Biochemistry*, Vol. 40, No. 10, 2008, pp. 2660-2669. doi:10.1016/j.soilbio.2008.07.011
- [16] L. K. Mann, "Changes in Soil Carbon Storage after Cultivation," *Soil Science*, Vol. 142, 1986, pp. 279-288. doi:10.1097/00010694-198611000-00006
- [17] Y. Kuzyakov, J. K. Friedel and K. Stahr, "Review of Mechanisms and Quantification of Priming Effects," *Soil Biology & Biochemistry*, Vol. 32, No. 11-12, 2000, pp. 1485-1498. doi:10.1016/S0038-0717(00)00084-5
- [18] L. A. Sherrod, G. A. Peterson, D. G. Westfall and L. R. Ahuja, "Soil Organic Carbon after 12 Years in No-Till Dryland Agroecosystems," *Soil Science Society of America Journal*, Vol. 69, No. 5, 2005, pp. 1600-1608. doi:10.2136/sssaj2003.0266
- [19] V. Acosta-Martinez and M. A. Tabatabai, "Enzyme Activities in a Limed Agricultural Soil," *Biology and Fertility of Soils*, Vol. 31, No. 1, 2000, pp. 85-91. <u>doi:10.1007/s003740050628</u>