

Electron Energy in Nanoheterostructure, Including Unmagnetic and Magnetic Layers

C. C. Tovstyuk, V. I. Zavarynskyi, M. S. Mantoshko

Institute of Telecommunications, Radio and Electronic Devices, National Technical University "Lvivska Politehnika", Lviv, Ukraine Email: cornelia_tovstyuk@hotmail.com

Received August 28, 2012; revised September 30, 2012; accepted October 10, 2012

Copyright © 2013 C. C. Tovstyuk *et al.* This is an open access article distributed under the Creative Commons Attribution License, which permits unrestricted use, distribution, and reproduction in any medium, provided the original work is properly cited.

ABSTRACT

In this communication, we report about the influence of barrier U_1 , formed by magnetic layer (Zn_{0.9}Be_{0.05}Mn_{0.05}Se) and changed by extending magnetic field due to Zeeman effect on the ground state energy of electron in nanoheterostructure Zn_{0.943}Be_{0.057}Se-Zn_{0.943}Be_{0.057}Se-Zn_{0.943}Be_{0.057}Se-Zn_{0.986,057}Se-Zn_{0.9}Be_{0.05}Mn_{0.05}Se. The investigations were also carried out for different width of unmagnetic layer (Zn_{0.943}Be_{0.057}Se), with which such structures were prepared. The results point on decreasing of the ground state energy with magnetic field increasing. The unmagnetic layer width does not change essentially the energy of electrons in strong fields. In small fields, it is shown that the electron energy does not always depend on the extended field. These cases are also dependent on non magnetic layer width. The received dependences are in qualitative agreement with the experiment data on photoluminescence spectra.

Keywords: Nanostructures with Magnetic Layer; Electron Spectrum; Zeeman Effect

1. Introduction

Quantum heterostructures containing layers of diluted magnetic semiconductors (Mn, Fe) are studied extensively in literature both fundamentally and practically as materials designed for spin-electronic devices. In this communication, we report about the one-particle electron spectrum investigation in nanoheterostructure

 $Zn_{0.943}Be_{0.057}Se-ZnSe-Zn_{0.943}Be_{0.057}Se-Zn_{0.9}Be_{0.05}Mn_{0.05}Se$. Its photoluminescence spectra were obtained in [1-3]. The magnetic field effect on photoluminescence spectra generally includes two components: effect on one-particle spectra and particularly produced by its effect on exchange interaction between current carries and 3d element ions. We investigated the one-particle spectra effect by magnetic field, which developed the exchange potential barrier *U*1 (correspondent to layer $Zn_{0.9}Be_{0.05}Mn_{0.05}Se$) due to Zeeman effect. Energy splitting consequence to magnetic field produces levels with increasing and decreasing energies (due to negative m_j). For such levels, the energy of electron ground state was investigated.

2. Analytical Expressions

We investigate the ground state energy of electrons in a structure, formed by quantum well corresponding to layer

Copyright © 2013 SciRes.

ZnSe and asymmetrical potential barriers, produced by layeres ZnBeMnSe and ZnBeSe, as it is are shown in **Figure 1**.

The bounded state energy can be fined from the solution of stationary Schredinger equation, with the potential:

$$U(x) = \begin{cases} U_2, & \text{for } 0 < x < a; \\ 0, & \text{for } a < x < l_1; \\ U_2, & \text{for } l_1 < x < l_2; \\ U_1, & \text{for } l_2 < x < l_2 + d. \end{cases}$$
(1)

The eigenfunctions of (1) are:

$$\psi_j(x) = C_{j1} \exp\left(\kappa_{s(j)}x\right) + C_{j2} \exp\left(-\kappa_{s(j)}x\right), \qquad (2)$$

with
$$j = 1, 3$$
; $s(1) = s(3) = 2$; $\kappa_2 = \sqrt{\frac{2m}{\hbar^2}U_2 - k^2}$,
if $E < U_1$, $j = 4$, $s(4) = 1$; $\kappa_1 = \sqrt{\frac{2m}{\hbar^2}U_1 - k^2}$, $C_{j1} = 0$.
 $\psi_1(x) = C_1 \cos(k(x - x_{i0}))$;

$$l = 2, \ x_{20} = a + b/2;$$
if $E > U_1, \ l = 4, \ x_{40} = l_2 + dd/2.$
(3)

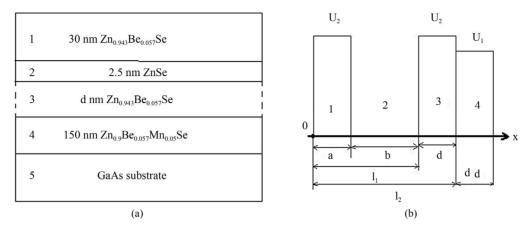


Figure 1. Nanoheterostructure, investigated in [1-3] (a) and its representation in space-energy diagram (b).

The finite properties of wave-function and an essential width of the layer 4 (**Figure 1(a)**) determine $C_{41} = 0$ in (2). The solution (3) was received with consideration that the wave function of the ground state of the particles does not have any knot inside the interval. Infinity of wave function and its derivation [7] determine the system of linear equations. Quasimimentum \mathbf{k} and energy $E(\mathbf{k})$ are found while the determinant of the system of linear equations compared to zero. Considering two analytical solution for layer 4, we get for $E < U_1 < U_2$

For $U_1 < E < U_2$

Calculations were carried out for effective mass $m_e = 0.2 m_0$ and $U_2 = 36$ meV.

3. The Ground State Energy of Electron and Its Dependence on External Magnetic Field

Determinants (4) and (5) are represented in **Figures 2** and **3**, where *j* determines a change of U_1 (increasing *j* results the increasing of the external magnetic field and decreasing of U_1 , while *n*-numbers the step for **k**).

As it follows from Figure 2(a), the solution of (4) requires separate consideration in area of 99 < j < 100. Figure 2(b) shows that for some *j* the solutions of $|\Delta 2(j,n)|$ must be considered: for example we see that $|\Delta 1(79, n)|$ does not have any solution. Figure 3 represents $|\Delta 2(j, n)|$ for the different *n* at *j* = 1, 50, 99. As it follows from Figure 3, $|\Delta 2(j, n)|$ represents the wave with decaying amplitude while *j* increases $(U_1 \rightarrow U_2)$. Figure 4 shows the energy of ground level as a function of U_1 , changing in magnetic field due to Zeeman effect, for different width of nonmagnetic layer. Figure 5 includes these levels in area of their non monotony dependences. In Figure 5, we see experimentally received magnetic field dependence of the energy positions of Lorentz components from [1-3].

4. Conclusions

As can be seen from **Figure 4**, for any width of unmagnetic layer increasing of magnetic-field (decreasing of U_1), results are the decreasing of electron ground-state energy. For the large fields, such reduction does not depend on the unmagnetic layer width. For small fields, we obtain the area horizontal lines in **Figures 4(a)** and **(b)** and **5**, where the energy of the level does not depend on the field. This area is increasing while unmagnetic layer width is increasing. The thickness of unmagnetic layer is noticeable on level energy at the small fields, while unmonotonic dependence of energy takes place. These areas are increasing with unmagnetic layer width decreasing.

$$\Delta 1(k) = 0, \ \Delta 1(k) = \begin{vmatrix} \cos(k(l_1 - x_{10})) & -\exp\{\kappa_2 l_1\} & -\exp\{-\kappa_2 l_1\} & 0 \\ -k\sin(k(l_1 - x_{10})) & -\kappa_2 \exp\{\kappa_2 l_1\} & \kappa_2 \exp\{-\kappa_2 l_1\} & 0 \\ 0 & \exp\{\kappa_2 l_2\} & \exp\{-\kappa_2 l_2\} & -\exp\{\kappa_1 l_2\} \\ 0 & \kappa_2 \exp\{\kappa_2 l_2\} & -\kappa_2 \exp\{-\kappa_2 l_2\} & \kappa_1 \exp\{-\kappa_1 l_2\} \end{vmatrix} \end{vmatrix}.$$

$$\Delta 2(k) = 0, \ \Delta 2(k) = \begin{vmatrix} \cos(k(l_1 - x_{10})) & -\exp\{\kappa_2 l_1\} & -\exp\{\kappa_2 l_1\} & 0 \\ -k\sin(k(l_1 - x_{10})) & -\kappa_2 \exp\{\kappa_2 l_1\} & -\exp\{\kappa_2 l_1\} & 0 \\ 0 & -\exp\{\kappa_2 l_2\} & \exp\{-\kappa_2 l_2\} & -\cos(\kappa_1(l_2 - x_{20})) \\ 0 & \kappa_2 \exp\{\kappa_2 l_2\} & -\kappa_2 -\exp\{-\kappa_2 l_2\} & \kappa_1 \sin(\kappa_1(l_2 - x_{20})) \end{vmatrix} \end{vmatrix}.$$
(4)

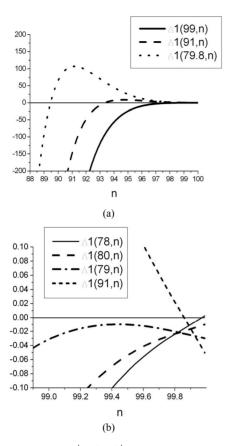


Figure 2. Determinant $|\Delta 1(j,n)|$ for different j (a) 88 < n < 100; (b) 88 < n < 100.

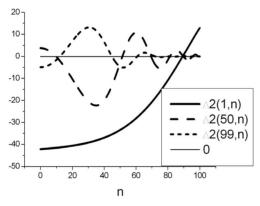


Figure. 3. Determinant $\Delta 2(j, n)$.

Compare the received results with experimental data for luminescence spectra in [1-3], then, we see the mismatching of numerical results. It can be explained as in this paper we report about the ground state energy of electrons, while in experiment the energy gap (includes holes energy) is investigated. Besides, the exchange energy (3*d*-electrons of magnetic layer and current carries) is important for such structures. Such energy was not considered in this work.

Nevertheless, some peculiarities in experiment data can

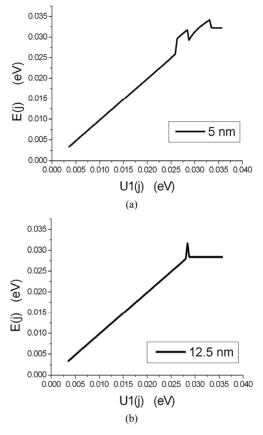


Figure 4. Ground state energy of electron as a function of potential U_1 , changing in magnetic field because of Zeeman effect for different width of unmagnetic layer.

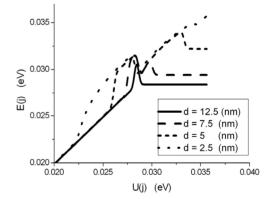


Figure 5. Electron ground state energy in the area of non monotony dependences for different width of unmagnetic layer.

be explained using our results.

- Figure 6 (taken from [1] for polarizations σ⁻) shows the decreasing of energy with increasing of field for strong fields, which takes place for any (from analyzed) width of unmagnetic layer for polarization σ⁻ (corresponds to analyzed in this work decreasing of U₁ with increasing of field).
- For small fields the areas of energy independence on

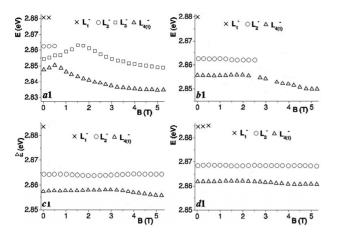


Figure 6. Magnetic field dependences of the energy positions of the Lorentz components for σ^- polarizations taken from [1]; a1: at d = 0; b1: at d = 2.5 nm; c1: at d = 7.5 nm; d1: at d = 12.5 nm.

field are received in [1-3].

- Figure 6(a) denotes non monotony dependence of energy on field.
- In Figure 6, we see the decrease of energy (which does not depend on field) with increase of *d*.
- With increasing of *d* the independence of the energy on the magnetic field (horizontal line in **Figure 5**) takes place for larger magnetic fields.

REFERENCES

[1] D. M. Zayachuk, T. Slobodskyy, G. V. Astakhov, C. Gould, G. Schmidt, W. Ossau and L. W. Molenkamp, "Interaction between Mn Ions and Free Carriers in Quantum Wells with Asymmetrical Semimagnetic Barriers," *Letters Journal Exploring the Frontiers of Physics*, Vol. 91, No 6, 2010, Article ID: 67007.

- [2] D. M. Zayachuk, T. S. lobodskyy, G. V. Astakhov, A. Slobodskyy, C. Gould G. Schmidt, W. Ossau and L. W. Molenkamp, "Magnetic-Field-Induced Exchange Effects between Mn Ions and Free Carriers in ZnSe Quantum Wells through the Intermediate Nonmagnetic Barrier Studied by Photoluminescence," *Physical Review B*, Vol. 83, No. 8, 2011, 12 pages, Article ID: 085308.
- [3] D. M. Zayachuk, "Magnetic Field-Induced Dynamics of the Phototluminescence Bands of the II-VI Semimagnetic Quantum Structures," *Journal of Luminescence*, Vol. 131, No. 8, 2011, pp. 1696-1700. doi:10.1016/j.jlumin.2011.03.049
- [4] A. S. Davydov, "Quantum Mechanics," Nauka, Moscow, 1973, 703 pages (in Russian).
- [5] L. D. Landau and I. M. Lifshic, "Quantum Mechanics," GIZ of phys. - math. lit., Moscow, 1963, 703 pages (in Russian).
- [6] I. O. Vakarchuk, "Quantum Mechanics. Lviv State University, Lviv, 1998, 614 pages (in Ukrainian).
- [7] C. C. Tovstyuk, Yu. V. Pryima and M. V. Duma, "The Energy Band Modification in Nanostructure According to Its Configuration," Visnyk of National University, Lviv, 2011, pp. 168-173 (in Ukrainian).