

Optimization of Biogas Production from Organic Municipal Waste: Development of Activated Sludge as Digesters Inoculum

Mahamadi Nikièma^{1*}, Marius K. Somda¹, Kifouli Adéoti², Désiré Traoré¹, Farid Baba-Moussa², Fatiou Toukourou², Dayéri Dianou³, Alfred S. Traoré¹

¹Centre de Recherche en Sciences Biologiques Alimentaires et Nutritionnelles (CRSBAN), Département de Biochimie-Microbiologie, Université Ouaga I, Pr Joseph KI-ZERBO, 03 BP 7131Ouagadougou 03, Burkina Faso ²Laboratoire de Microbiologie et Technologies Alimentaires (LAMITA), Département de Biologie végétale, Université d'Abomey-Calavi, B.P. 526 Abomey-Calavi, Bénin

³Centre National de la Recherche Scientifique et Technologique (CNRST), 03 BP 7192 Ouagadougou 03 Burkina Faso, Ouagadougou, Burkina Faso

Email: *mahamadinikiema87@gmail.com

How to cite this paper: Nikièma, M., Somda, M.K., Adéoti, K., Traoré, D., Baba-Moussa, F., Toukourou, F., Dianou, D. and Traoré, A.S. (2017) Optimization of Biogas Production from Organic Municipal Waste: Development of Activated Sludge as Digesters Inoculum. *Journal of Environmental Protection*, **8**, 1674-1687. https://doi.org/10.4236/jep.2017.813103

Received: October 11, 2017 Accepted: December 26, 2017 Published: December 29, 2017

Copyright © 2017 by authors and Scientific Research Publishing Inc. This work is licensed under the Creative Commons Attribution International License (CC BY 4.0). http://creativecommons.org/licenses/by/4.0/

Abstract

This study is a contribution to the optimization of organic fraction of municipal waste bioconversion into biomethane, by activated sludge production as inoculum for digesters. The wastewater (WW) and cow dung (CD) samples were taken from the slaughterhouse of Ouagadougou town, Burkina Faso. Different mixtures were made, enriched with mineral solution and cellulose at 5% (w/v) as: 10% CD + 90% WW (C7), 30% CD + 70% WW (C6), 50% CD + 50% WW (C5), 70% CD + 30% WW (C4), 90% CD + 10% WW (C3), 100% CD (C2) and 100% WW (C1). The pH evolution and biogas (CH_4 and CO_2) production were followed for 25 days. Cultures tend to acidify with increase in cow dung proportion. Biogas production was significantly higher (p < 0.05) in C5 (880.0 mL), C6 (862.0 10 mL) and C7 (772.0 mL). Mixture C5 had a highest level of CO₂ production (40%). Also C7 and C6 retained in the experiment contained respectively organic matter, volatile fatty acids (VFA) and total alkalinity (TAC) as 41.06%, 47.02%, 1320 mg acetic acid/L, 3036 mg Acetic acid/L and 520 mg CaCO₃/L, 1310 mg CaCO₃/L. Mixture C6 was the best medium for microorganism proliferation stability with 3.5×10^5 UFC/ml of methanogens bacteria. It also possessed buffering capacity, which prevents acidification of medium during VFAs production.

Keywords

Bioconversion, Municipal Waste, Activated Sludge, Biomethane, Burkina Faso

1. Introduction

Demographic and economic growth, rapid urbanization and rising living standards lead to an increase in quantity and quality of solid waste production [1] [2] [3]. This phenomenon creates enormous risks to the environment and consequently to population health [4] [5]. The management of solid waste has become a major problem today, especially in developing countries (DCs), due to the lack of resources and difficulty to develop an approach adapted to their context. Despite recommendations and regulatory measures to reduce waste generation at source and ultimate waste, promoting eco-design, sorting, recycling and incineration, landfill remains a significant part of waste. In order to protect environment, the controlled methanization process in sealed enclosed spaces has been developed as opposed to landfill centers [6]. Indeed, the advantages of this technique are multiple. Methanization requires less space and considerably reduces volume and weight of waste to be buried. It permits significant reductions in greenhouse gas emissions (CO_2 and CH_4), and odors elimination. The digestate issued can be used to reinforce agriculture. The biogas (renewable fuel) generated can be used in several final applications. Therefore, methanization is more profitable than all other forms of waste treatment [7] [8] [9] [10] [11]. Biogas containing methane was recognized as a new renewable energy source according European Directive 2001/77/EC. Also, it added that 20% of energy consumed in EU in 2020 will coming from renewable sources. Thus, studies have been carried out in a context of anaerobic digestion process optimization. The different stages of anaerobic digestion process were dissected [12]-[17]. Many studies are interested in substrates diversification and their biomethanogenic potential [18] [19] [20] [21]. Co-digestion systems that treat a mixture of different king of waste, including animal, food and organic household waste have been developed [22] [23] [24]. Nations have embarked on energy crops to increase renewable energy production more rapidly [25] [26]. Amarante [27] reported several commercialized technologies worldwide for municipal organic residues treatment. The use of adequate inoculums is an important parameter for anaerobic digestion. It must be adapted to the substrate. Most digesters are inoculated with old sludges from other mesophilic or thermophiles anaerobic digesters [28] [29] [30]. In other studies a commercial solution containing some microorganisms was involved in anaerobic degradation [31]. Nikièma et al. [32] and Traoré et al. [33] showed the possibility of using wastewater and bovine dung from slaughterhouse as a source of inoculum for biogas production. Nature and proportion of inoculums used have potentially a significant impact on methane production [34] [35] [36] [37] [32]. The aim of this study was to develop activated sludge to inoculate municipal organic solid waste digesters.

2. Material and Methods

2.1. Inoculum Sampling

Wastewater (WW) and bovine dung (BD) were sampled at slaughterhouse in

Ouagadougou, Burkina Faso ($12^{\circ}25'5.87"N$, $1^{\circ}28'29.23"O$). The cow dung was freshly removed, placed in a sterile stomacher plastic bag and transferred to the Laboratory. The wastewater was removed at depth (1 meter) and all samples were stored at $4^{\circ}C$.

2.2. Experimental Conditions

The experimental conditions for the production of activated sludge described was adapted from the process of Angelidaki [38]. The experimental conditions are presented in Table 1.

Experiments were carried out in 300 mL flask filled with 20 ml of mineral solution supplemented with 29 mL cellulose 5% (w/v). Combinations of different proportions of bovine dung and wastewater were used as inoculum: 100% WW, 100% CD, 90% CD + 10% WW, 70% CD + 30% WW, 50% CD + 50% WW, 30% CD + 70% WW and 10% CD + 90% WW. 0.4 ml of a buffer solution (NaHCO₃, 10%) and 0.6 ml of a reducing solution (Na₂S₉, H₂O, 2.4%) were added in a sterile manner. The tests were carried out in duplicate. The cow dung was washed in distilled water (2% w/v) prior to combinations.

The mineral solution contained 10 mL of phosphate buffer 10 mL (2 g/L K_2 HPO₄ and 2 g/L NH₄Cl), 8 mL of Balch's trace mineral solution [39]; 1 mL of Widdel trace element solution [40] and 1 mL of vitamin solution.

2.3. Evaluation of Methanogenic Activities

The evaluation of activity of the different microbial groups was followed by the measurement of methane production [41]. Estimation of biogas production was carried out using liquid raising method. The gaseous products (CO_2 and CH_4) were analyzed using a gas chromatograph (Girdel series 30 catharometer equipped with a thermal conductivity detector [TCD] associated to SERVOTRACE potentiometer recorder type Sefram Paris of 1 mV). CH_4 and CO_2 were analyzed under following: Injector temperature 90°C, column temperature 60°C, detector temperature 100°C, filament current 150 mA, carrier gas pressure 1 bar, and attenuation 32, Paper flow rate 10 mm/min. 0.5 ml of the flask gas phase was taken

Combination	MS (mL)	WW (mL)	BD (mL)	Cellulose 5% (mL)
100% WW (C1)	20	100	0	29
100% CD (C2)	20	0	100	29
90% CD + 10% WW (C3)	20	90	10	29
70% CD + 30% WW (C4)	20	70	30	29
50% CD + 50% WW (C5)	20	50	50	29
30% CD + 70% WW (C6)	20	30	70	29
10% CD + 90% WW (C7)	20	10	90	29

Table 1. Experimental design matrix.

MS: Mineral solution, WW: Wastewater, CD: Cow dung.

and then injected into the chromatograph using a 1 ml waterproof syringe. The CH_4 and CO_2 content were determined using a standard curve based on CH_4 and CO_2 .

2.4. Monitoring for the Selection of Microbial Complex

The microbial complex that gave more production of biogas was chosen as the best activated sludge. For this complex, the physicochemical parameters were determined. PH, salinity, Total dissolved solutes (TDS), electrical conductivity (EC) and resistivity were measured with a multi-parameter analyzer (9420 WTW). Dry matter (DM), total ash (Ct), organic matter (MO), total organic carbon (TOC) in the sample was obtained according to the protocol described by Sakaki [42]. Total alkalinity (TAC) and volatile fatty acids (VFAs) content were determined using the method described by Dilallo and Albertson [43]. An amount of 25 mL of the sample was titrated with H₂SO₄ (0.1 M) at pH 4.0 and the amount of titration was noted. The sample was then boiled lightly for 3 minutes, cooled, titrated with Na₂CO₃ (0.05 M), and the titration amount was noted from pH 4.0 to 7.0. Viable methanogenic bacteria were enumerated by the three-tube most probable number (MPN) technique (8-fold dilutions) using a medium adapted from Dianou [44] and a modified medium of Zhilina [45]. The composition of medium for serial dilution was respectively: NH₄Cl 2 g/L, K₂HPO4 0.33 g/L, KH₂PO₄ 0.33 g/L, methanol 10 mM, sodium acetate 20 mM, sodium formate 20 mM, yeast extract 1 g/L, oligoelements solution 1 mL, resazurin solution (0.1%: v/v) 1 mL. Also 1 mL reducing solution was added to the medium and the headspace was filled with N₂ gas.

2.5. Statistical Analysis

The XLSAT software was used for statistical analysis of the data. The analysis of variance (ANOVA) was carried out to compare the mean values of biogas production obtained from different combinations using Fisher's tests at the probability threshold p = 5%. Principal Component Analysis (PCA) was performed to reduce geometric space and visualize data, using a linear combination of variables that maximizes variance. This method allowed to visualize the typology of the different combinations and to avoid the redundancy of the variables by considering the study in the reduced space of uncorrelated.

3. Results and Discussion

3.1. Evolution of pH

Figure 1 shows the evolution of pH according to the combinations of inoculums during the anaerobic digestion. The optimum pH during the anaerobic digestion is around neutrality and varied from, 6.5 to 8. pH value is less than 6.5 or greater than 8, a malfunction of the process [46] [47]. The analytical follow-up concerned the control of pH by adding NaOH (5N), in order to correct it. The pH of mixture C1 (100% WW) was increased to around 9. Parawina *et al.* [48] have

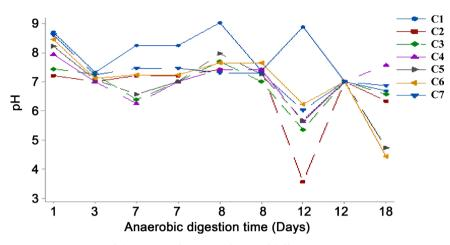


Figure 1. Evolution of the pH as a function of time of different inoculums.

found similar results with pH evolving from 6 to 9 until the 20th of anaerobic digestion. These results are in agreement with those previously reported by Cuetos et al. [49] and [50]. According to Bechir [51], wastewaters from the slaughterhouse of Ouagadougou are loaded with solid waste, organic material (residue of rumen) and concentrated by blood, flesh, fat, haires, excrement and urine of slaughtered animals. These waters have COD and BOD in order 2827, 1620 mg O₂/L, respectively [52]. This is confirmed by [53] [54]. Study of Cuetos *et al.* [49] was showed that the first 10 days, nitrogen compounds are degraded and ammonia nitrogen is released into the environment. Indeed, anaerobic bacteria mainly needed in organic form, nitrogen source (ammonia or urea nitrogen) and a source of phosphorus (orthophosphates). These nutrients are used for synthesis of molecule and energy during biological reactions. In the case of bovine dung, an increase of proportion causes acidification of environment. As also underlined some studies, the anaerobic digestion of bovine dung causes acidification of environment [55] [56]. Acidification is due to the presence of macromolecules in rapidly decomposing bovine dung [8] [57]. A weak variation in pH around neutrality (pH 7) was observed with the combinations C7 and C6.

3.2. Microbial Activities

Microbial activities were correlated by gas production during anaerobic digestion [41]. Studies showed that animal manure as co-substrate allows optimization of biomethane production, thus improving the anaerobic digestion system [58] [59]. These conditions permit a good development of microbial communities (bacteria and archaea) in anaerobic digestion process. Microbial community plays a role in process performance and stability [60].

3.3. Assessment of Biogas Production

Combinations C5, C6 and C7 were presented in Table 2 and demonstrated no significant difference about biogas production. The difference in production was found significant (p < 0.05) between two combination groups as C5, C6, C7 and

C1, C4, C3, C2. Biogas production was depleted with the increasing of cow dung proportion in the mixture. In fact, cow dung contains macromolecules, the disintegration of which could produce acids components implicated in instability of process [8] [55] [57] [61]. They argument that some toxic particles or molecules could limit anaerobic digestion and consequently block biogas synthesis. This report was supported by Mekonnen [57] who worked on anaerobic co-treatment of tannery wastewater and bovine dung. It revealed that tanneries rich in chromium and sulphide, were highly toxic to the anaerobic digestion process causing fall of biogas production [57] [62].

3.4. Comparison of Combinations Activities

The influence of matrices characteristics on the selection of combination was based on principal components analysis (PCA). This analysis was used for description and visualization of combinations with three parameters studied: Biogas, Methane (CH₄) and Carbon dioxide (CO₂). The main components are shown in **Figure 2**. The matrix of linear correlations is shown in **Table 3**. The Kaiser criterion indicated that two (02) principal components (PC) should be considered. Indeed, the three (02) first main components have an Eigen value greater than 1 (**Figure 2**). However, PC3 accounts for only 0.75% of data variability (**Figure 2**). Therefore, only the first two (02) components describing 99%

Inoculum	Volume of biogas (mL)	
C5	880.0^{a}	
C6	862.0 ^{a,b}	
C7	772.0 ^{a,b}	
C1	668 ^{b,c}	
C4	533.0 ^{c,d}	
C3	414.0^{d}	
C2	343.0 ^d	

Table 2. Biogas production after 25 days of anaerobic digestion (mean of 3 replicates).

In a column, values that have a different letter are not significantly different according to the Fisher test (LSD) at 5% threshold.

Table 3. Coordinates of variables and their contribution to identification.

Variables	Principal components			
	F1	F2	F3	
Biogas (mL)	0.570	0.587	-0.575	
CH ₄ (%)	0.755	-0.097	0.649	
CO ₂ (%)	-0.325	0.803	0.499	
Eigen values	1.719	1.259	0.023	
Variance (%)	57.292	41.952	0.756	
Cumulative (%)	57.292	99.244	100.000	

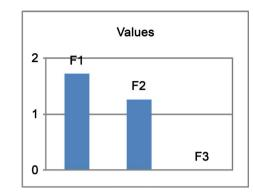


Figure 2. Results of principal component analysis.

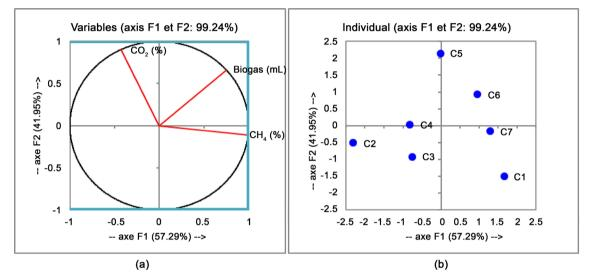


Figure 3. Principal component analysis (a) plot of variables biogas production, CO_2 and CH_4 proportions and (a) distribution of combinations on 1 × 2 axis of principal components.

of the data variability were retained for data description.

The typologies of variables (Biogas, CH₄ and CO₂) and samples on factorial planes constituted by axes 1 and 2 were presented in Figure 3(a) and Figure **3(b)**, respectively. In these two figures, only variables close to correlation circle should be taken into account. In Figure 3(a) there are clearly three groups of variables close to the circle (Biogas, CH₄ and CO₂, so that the projections on the F1 and F2 axes are 99.24%). The first group consisting of the Biogas variable was positively correlated with the two axes F1 and F2. The second group (CH₄) was positively correlated with axis 1 and negatively with axis 2. The third group (CO₂) was negatively correlated with axis 1 and positively with axis 2. It is interesting to note that there is no particular affinity or opposition with the production of Biogas and the proportions of CH_4 and CO_2 (Table 4). Since the biogas consists of CH₄ and CO₂, the correlation exists between the productions of different gas. The representation of the combinations on the two factorial planes described by the axes $F1 \times F2$ (Figure 3(a)) makes it possible to compare them according to the production of biogas and the proportions in CH₄ and CO₂. Combinations C5, C7 and C6 have a significant production of biogas. Combina-

Principal components	Biogas (mL)	CH4 (%)	CO ₂ (%)
Biogas (mL)	1	0.659	0.269
CH ₄ (%)		1	-0.513
CO ₂ (%)			1

Table 4. Pearson correlation matrix of variables distributions.

Table 5. Physicochemical characteristics of the best microbial complex.

Demonster	Means values		
Parameter –	C7	C6	
рН	7.21	7.68	
TS (g/L)	10.52	17.48	
TSV (%)	41.06	47.02	
Ash (%)	58.93	52.97	
COT (%)	23.81	27.54	
Salinity (g/L)	3.5	7	
TDS (g/L)	6.33	12.27	
EC (mS/cm)	6.32	12.27	
R (Ω*cm)	158.1	81.6	
VFAs (mg acetic acid/L)	1320	3036	
TAC (mg CaCO ₃ /L)	520	1310	
Methanogenic bacteria (CFU/mL)	$3.5 imes 10^5$	3.5×10^{5}	

CD = cow dung; WW = wastewater; C7 = 10CD + 90WW; C6 = 30CD + 70WW; TDS = Total dissolved solutes; EC = Electrical conductivity; R = Resistivity.

tions C1, C7 and C6 have high proportions of CH_4 . And the combination C5 has a high proportion of CO_2 .

3.5. Characteristics of the Sludge Produced

The physicochemical characteristics of the C7 and C6 sludge were presented in **Table 5**. Organic matter was respectively 41.06%, 47.02% for C7 and C6. VFAs and TAC concentration were 1320 mg acetic acid/L, 520 mg CaCO₃/L for C7 and 3036 mg acetic acid/L, 1310 mg CaCO₃ /L for C6. These characteristics are comparable to those of [50] [63] [64] [65] [66]. Ali Shah [67] showed that physicochemical parameters influence the densities of archaea and bacteria in the medium. In died, according to Aguilar [68] significant inhibitory effect was observed in the process at 10,000 mg/L of VFAs. Vedrenne [69] was found 2000 - 3000 mg/L with the same substrate. The alkalinity of the digesters should not exceed 1000 mg of CaCO₃/l of alkalinity according to Hawkes *et al.* [70]. The VFAs values in the case of C6 allow adaptation to microorganisms with high values of acid production in the digesters. Methanogenic bacteria were estimated to 3.5×10^5 CFU/mL for C7 and C6. Ueki *et al.* [71] obtained respectively 7.17 ×

 $10^4/mL$ or 1.6 \times 10 $^6/mL$ with $\rm H_2$ or acetate as the substrate, in anaerobic digestion of municipal sewage sludge.

4. Conclusion

The evolution of the pH showed that the formulation with the low proportion in cow dung had the best production profile. C7 and C6 gave best production of CH_4 and CO_2 then also exhibited the growth of methanogenic bacteria. Their physico-chemical characteristics showed an interesting media rich in organic matter, VFAs and TAC which could maintain microbial flora stability. The combination C6 was presented good conditions of growth and maintenance associated to anaerobic digestion of bacterial consortia. It buffering properties can use to prevent medium acidification during VFAs production. To conclude C6 could be considered as best inoculum for organic waste digesters.

Acknowledgements

We thank the Cooperation and Cultural Action Service (SCAC) of the French Embassy in Burkina Faso and UEMOA through the CRSBAN/University Ouaga I Prof. Joseph KI-ZERBO for their financial support.

Conflict of Interest Statement

We declare that we have no conflict of interest.

References

- Alouemine, S.O. (2006) Méthodologie de caractérisation des déchets ménagers à Nouakchott (Mauritanie): Contribution à la gestion des déchets et outils d'aide à la décision. Thèse, Université de Limoges, 192 p.
- [2] Guerrero, A.L., Maas, G. and Hogland, W. (2013) Waste Management. Waste Management, 33, 220-232. <u>https://doi.org/10.1016/j.wasman.2012.09.008</u>
- [3] Minghua, Z., Xiumin, F., Rovetta, A., Qichang, H., Vicentini, F., Bingkai, L., Giusti, A. and Yi, L. (2009) Municipal Solid Waste Management in Pudong New Area, China. *Waste Management*, 29, 1227-1233. https://doi.org/10.1016/j.wasman.2008.07.016
- Sharholy, M., Ahmad, Vaishya, K.R.C. and Gupta, R.D. (2007) Municipal Solid Waste Characteristics and Management in Allahabad, India. *Waste Management*, 27, 490-496. <u>https://doi.org/10.1016/j.wasman.2006.03.001</u>
- [5] Seng, B., Kaneko, H., Hirayama, K. and Katayama-hirayama, K. (2011) Municipal solid Waste Management in Phnom Penh, Capital City of Cambodia. *Waste Man-agement & Resource*, 29, 5. https://doi.org/10.1177/0734242X10380994
- [6] Directive Landfill (1999) Council Directive 1999/31/EC of 26 the April 1999 on the landfill of waste. *Official Journal of the European Communities*, L 18/1-19.
- [7] Romano, P.V., Krogmann, U., Westendorf, M.L. and Strom, P.F. (2006) Small-Scale Composting of Horse Manure Mixed with Wood Shavings Small-Scale Composting of Horse Manure Mixed with Wood Shavings. *Compost Science & Utilization*, 14, 132-141. https://doi.org/10.1080/1065657X.2006.10702274
- [8] Sakar, S., Yetilmezsoy, K. and Kocak, E. (2009) Anaerobic Digestion Technology in

Poultry and Livestock Waste Treatment—A Literature Review. *Waste Management and Research*, **27**, 3-18. <u>https://doi.org/10.1177/0734242X07079060</u>

- [9] M'Sadak, Y., Ben M'Barek, A. and Baraket, S. (2011) Suivis physico-chimique et énergétique de la biométhanisation expérimentale appliquée à la biomasse bovine. *Revue "Nature et Technology*", n° 07, 81-86.
- [10] Nelson, M.C., Morrison, M., Schanbacher, F. and Yu, Z. (2012) Shifts in Microbial Community Structure of Granular and Liquid Biomass in Response to Changes to Infeed and Digester Design in Anaerobic Digesters Receiving Food-Processing Wastes. *Bioresource Technology*, **107**, 135-1343. https://doi.org/10.1016/j.biortech.2011.12.070
- [11] Appels, L., Houtmeyers, S., Ruyters, S., Busschaert, P., Lievens, B., Impe, J.V. and Dewi, R. (2013) Influence of Sludge Pre-Treatment on the Microbial Community Structure in Anaerobic Digesters. 13*th World Congr Anaerob Dig.*
- [12] Zehnder, A.J.B. and Brock, T.D. (1979) Methane Formation and Methane Oxidation by Methanogenic Bacteria. *Journal of Bacteriology*, **137**, 420-432.
- Stams, A.J.M. (1994) Metabolic Interactions between Anaerobic Bacteria in Methanogenic Environments. *Antonie Van Leeuwenhoek*, 66, 271-294. https://doi.org/10.1007/BF00871644
- [14] Lyberatos, G. and Skiadas, I.V. (1999) Modelling of Anaerobic Digestion—A Review. *GlobalNEST International Journal*, 1, 63-76.
- [15] Ostrem, K. (2004) Greening Waste: Anaerobic Digestion for Treating the Organic Fraction of Municipal Solid Waste. Columbia University (The Earth Engineering Center and the Henry Krumb School of Mines), 1-59.
- [16] Vigneron, V. (2005) Voies de réduction des oxydes d'azote lors de leur injection dans un massif de déchets ménagers et assimilés. Thèse, Université Paris-XII, Val-de-Marne.
- [17] Amani, T., Nosrati, M. and Sreekrishnan, T.R. (2010) Anaerobic Digestion from the Viewpoint of Microbiological, Chemical, and Operational Aspects—A Review. *Environmental Reviews*, 18, 255-278. <u>https://doi.org/10.1139/A10-011</u>
- [18] Girault, R., Peu, P., Béline, F., Lendormi, T. and Guillaume, S. (2013) Caractéristiques des substrats et interactions dans les filières de co-digestion: Cas particulier des co-substrats d'origine agro-industrielle. *Sciences Eaux & Territoires*, 3, 44-53.
- [19] Barrantes, L.M., Hosseini, K.E. and Eskicioglu, C. (2014) Anaerobic Co-Digestion of Wine/Fruit-Juice Production Waste with Landfill Leachate Diluted Municipal Sludge Cake under Semi-Continuous Flow Operation. *Waste Management*, 34, 1860-1870. <u>https://doi.org/10.1016/j.wasman.2014.06.027</u>
- [20] Hosseini, K.E., Barrantes, L.M., Eskicioglu, C. and Dutil, C. (2014) Mesophilic Batch Anaerobic Co-Digestion of Fruit-Juice Industrial Waste and Municipal Waste Sludge: Process and Cost-Benefit Analysis. *Bioresource Technology*, **152**, 66-73. https://doi.org/10.1016/j.biortech.2013.10.072
- [21] Zhang, Q., Hu, J. and Lee, D. (2016) Biogas from Anaerobic Digestion Processes: Research Updates. *Renew Energy*, 98, 108-119. https://doi.org/10.1016/j.renene.2016.02.029
- [22] Hartmann, H. and Ahring, B.K. (2005) Anaerobic Digestion of the Organic Fraction of Municipal Solid Waste: Influence of Co-Digestion with Manure. *Water Resource*, 39, 1543-1552.
- [23] Macias-Corral, M., Samani, Z., Hanson, A., Smith, G., Funk, P., Yu, H. and Longworth, J. (2008) Anaerobic Digestion of Municipal Solid Waste and Agricultural Waste and the Effect of Co-Digestion with Dairy Cow Manure. *Bioresource Tech-*

nology, **99**, 8288-8293. https://doi.org/10.1016/j.biortech.2008.03.057

- [24] Nielsen, H.B. and Angelidaki, I. (2008) Congestion of Manure and Industrial Organic Waste at Centralized Biogas Plants: Process Imbalances and Limitations. *Water Science Technology*, 58, 1521-1528. <u>https://doi.org/10.2166/wst.2008.507</u>
- [25] Risoud, M.B. (1999) Développement durable et analyse énergétique des exploitations agricoles. *Économie Rural*, 252, 16-27. https://doi.org/10.3406/ecoru.1999.5096
- [26] Risoud, B. and Chopinet B. (1999) Efficacité énergétique et diversité des systèmes de production agricole—Application à des exploitations bourguignonnes. Ingénieries-EAT, IRSTEA Edition 1999, 17-25.
- [27] Amarante, J.A.L. (2010) Biométhanisation des déchets putrescibles municipaux— Technologies disponibles et enjeux pour le Québec. 99.
- [28] Shelton, D.R. and Tiedjei, J.M. (1984) Isolation and Partial Characterization of Bacteria in an Anaerobic Consortium That Mineralizes 3-Chlorobenzoic Acid. *Applied Environmental Microbiology*, 48, 840-848.
- [29] Chynoweth, D.P., Owens, J.M. and Legrand, R. (2001) Renewable Methane from Anaerobic Digestion of Biomass. *Renew Energy*, 22, 1-8. <u>https://doi.org/10.1016/S0960-1481(00)00019-7</u>
- [30] Hansen, T.L., Ejbye, J., Angelidaki, I., Marca, E., Jansen, C., Mosbæk, H. and Christensen, T.H. (2004) Method for Determination of Methane Potentials of Solid Organic Waste. *Waste Management*, 24, 393-400. <u>https://doi.org/10.1016/j.wasman.2003.09.009</u>
- [31] Lee, H. and Shoda, M. (2008) Stimulation of Anaerobic Digestion of Thickened Sewage Sludge by Iron-Rich Sludge Produced by the Fenton Method. *Journal of Bioscience and Bioengineering*, **106**, 107-110. <u>https://doi.org/10.1263/jbb.106.107</u>
- [32] Nikiema, M., Sawadogo, J.B., Somda, M.K., Traore, D., Dianou, D. and Traore, A. (2015) Optimisation de la production de biométhane à partir des déchets organiques municipaux [Optimization of Biomethane Production from Municipal Solid Organic Wastes]. *International Journal of Biological and Chemical Sciences*, 9, 2743-2756. <u>https://doi.org/10.4314/ijbcs.v9i5.43</u>
- [33] Traoré, D., Dianou, D. and Traoré, A.S. (2017) Valorization of Mango Waste by Biomethane Production in Burkina Faso. *Current Research in Microbiology and*. *Biotechnology*, 5, 1212-1218.
- [34] Owen, W.F., Stuckev, D.C., Healv, J.B., Young, L.Y. and Mccagrv, P.L. (1979) Bioassay for Monitoring of Biochemical Methane Potential and Anaerobic Toxicity. *Water Resource*, 13, 485-492.
- [35] Lopes, S.W., Leite, D.V. and Prasad, S. (2004) Influence of Inoculum on Performance of Anaerobic Reactors for Treating Municipal Solid Waste. *Bioresource Technology*, 94, 261-266. <u>https://doi.org/10.1016/j.biortech.2004.01.006</u>
- [36] Rouez, M. (2008) Dégradation anaérobie de déchets solides: Caractérisation, facteurs d'influence et modélisations. Thèse, 259 p.
- [37] Park, H., Rosenthal, A., Jezek, R., Ramalingam, K., Fillos. J. and Chandran, K. (2010) Impact of Inocula and Growth Mode on the Molecular Microbial Ecology of Anaerobic Ammonia Oxidation (Anammox) Bioreactor Communities. *Water Resource*, 44, 5005-5013. <u>https://doi.org/10.1016/j.watres.2010.07.022</u>
- [38] Angelidaki, I., Alves, M., Bolzonella, D., Borzacconi, L., Campos, J.L., Guwy, A.J., Kalyuzhnyi, S., Jenicek, P. and van Lier, J.B. (2009) Defining the Biomethane Poten-

tial (BMP) of Solid Organic Wastes and Energy Crops: A Proposed Protocol for Batch Assays. *Water Science & Technology*, **59**, 927-934. https://doi.org/10.2166/wst.2009.040

- [39] Balch, W.E., Fox, G.E., Magrum, L.J., Woese, C.R. and Wolfe, R.S. (1979) Methanogens: Reevaluation of a Unique Biological Group. *Microbiology Reviews*, 43, 260-296. <u>http://www.ncbi.nlm.nih.gov/pmc/articles/PMC281474/</u>
- [40] Widdel, N. and Pfennig, F. (1981) Studies on Dissimilatory Sulfate-Reducing Bacteria That Decompose Fatty Acids. Archives of Microbiology, 129, 395-400. https://doi.org/10.1007/BF00406470
- [41] Nopharatana, A., Clarke, W.P., Pullammanapallil, P.C., Silvey, P. and Chynoweth, D.P. (1998) Evaluation of Methanogenic Activities during Anaerobic Digestion of Municipale Solid Waste. *Bioresource Technology*, 64, 169-174. <u>https://doi.org/10.1016/S0960-8524(97)00190-9</u>
- [42] Sakaki, S. (2014) Etude de la production des acides gras volatils à partir de la fermentation acidogène des boues d'épuration des effluents issus d'un e usine de pâtes et papiers de la fermentation acidogène des boues d'épuration des effluents issus d'une usine de pates et papiers. Thèse, Université du Québec, Québec, 84.
- [43] DiLallo, R. and Albertson, O.E. (2014) Volatile Acids by Direct Titration. *Water Environment*, **33**, 356-365.
- [44] Dianou, D. (1993) Etude de l'influence des interactions entre les bactéries réductrices du cycle du soufre et les bactéries méthanogéniques sur la production du riz des bas-fonds. Thèse, Université de Ouagadougou, Ouagadougou, 155.
- [45] Zhilina, T.N. (1972) Death of Methanosarcina in the Air. *Microbiology*, **40**, 980-981.
- [46] Lee, D.H., Behera, S.K., Kim, J.W. and Park, H. (2009) Methane Production Potential of Leachate Generated from Korean Food Waste Recycling Facilities: A Lab-Scale Study. *Waste Management*, 29, 876-882. https://doi.org/10.1016/j.wasman.2008.06.033
- [47] Dobre, P., Nicolae, F. and Matei, F. (2014) Main Factors Affecting Biogas Production—An Overview. *Romanian Biotechnological Letters*, **19**, 9283-9296.
- [48] Parawira, W., Murto, M., Zvauya, R. and Mattiasson, B. (2006) Comparative Performance of a UASB Reactor and an Anaerobic Packed-Bed Reactor When Treating Potato Waste Leachate. *Renew Energy*, **31**, 893-903. https://doi.org/10.1016/j.renene.2005.05.013
- [49] Cuetos, M.J., Gomez, X., Otero, M. and Moran A. (2008) Anaerobic Digestion of Solid Slaughterhouse Waste (SHW) at Laboratory Scale: Influence of Co-Digestion with the Organic Fraction of Municipal Solid Waste (OFMSW). *Biochemical Engineering Journal*, 40, 99-106. <u>https://doi.org/10.1016/j.bej.2007.11.019</u>
- [50] Bouallagui, H., Rachdi, B., Gannoun, H. and Hamdi, M. (2009) Mesophilic and Thermophilic Anaerobic Co-Digestion of Abattoir Wastewater and Fruit and Vegetable Waste in Anaerobic Sequencing Batch Reactors. *Biodegradation*, 20, 401-409.
- [51] Bechir, M. (1989) Etude de la réhabilitation de la station de traitement des eaux usées de l'abattoir de Ouagadougou. 101.
- [52] Zongo, I., Diallo-Kone, M., Palm, K., Tiemtore, A., Sanogo, O., Guiguemde, E., Lapicque, F. and Leclerc, J.P. (2012) Review of Wastewater from the City of Ouagadougou: Self-Purification Capacity for the Production of Biogas. *Study & Research: Chemistry & Chemical Engineering, Biotechnology, Food Industry*, 13, 153-167.
- [53] Asselin, M. (2007) Utilisation de l'électrocoagulation dans le traitement des eaux

usées industrielles chargées en matières organique. Université du Québec, Québec.

- [54] Khennoussi, A., Chaouch, M. and Chahlaoui, A. (2013) Traitement des effluents d'abattoir de viande rouge par électrocoagulation flottation avec des électrodes en fer. *Revue des Sciences de l Eau*, 26, 81-171. <u>http://id.erudit.org/iderudit/1016064ar</u>
- [55] Zhu, G. and Jha, A.K. (2013) Psychrophilic Dry Anaerobic Digestion of Cow Dung for Methane Production: Effect of Inoculum. *Science Asia*, **39**, 500-510. https://doi.org/10.2306/scienceasia1513-1874.2013.39.500
- [56] Pratima, K.C. and Ale, B.B. (2015) Production of Biogas from Slaughterhouse Waste in Lalitpur Sub-Metropolitan City. *Proceedings of IOE Graduate Conference*, 143-149.
- [57] Mekonnen, A., Leta, S. and Njau, N.K. (2017) Kinetic Analysis of Anaerobic Sequencing Batch Reactor for the Treatment of Tannery Wastewater. *African Journal* of Environment Sciences and Technology, 11, 339-348. <u>http://academicjournals.org/journal/AJEST/article-abstract/022BE1B64383</u> <u>https://doi.org/10.5897/AJEST2017.2305</u>
- [58] Afilal, M.E., Belkhadi, N., Daoudi, H. and Elasri, O. (2013) Methanic Fermentation of Different Organic Substrates. *Journal of Materials and Environmental Science*, 4, 11-16.
- [59] Chomini, M.S., Ogbonna, C.I.C., Falemara, B.C. and Micah, P. (2015) Effect of Co-Digestion of Cow Dung and Poultry Manure on Biogas Yield, Proximate and Amino Acid Contents of Their Effluents. *Journal of Agriculture and Veterinary Science*, 8, 2319-2372.
- [60] Wang, S., Hou, X. and Su, H. (2017) Exploration of the Relationship between Biogas Production and Microbial Community under High Salinity Conditions. *Scientific Reports*, 7, Article No. 1149. <u>http://www.nature.com/articles/s41598-017-01298-y</u> https://doi.org/10.1038/s41598-017-01298-y
- [61] Abubakar, B.S.U.I and Ismail, N. (2017) Anaerobic Digestion of Cow Dung for Biogas Production. *Journal of Engineering and Applied Sciences*, 7, 3-7.
- [62] Mondal, N.C., Saxena, V.K. and Singh, V.S. (2005) Assessment of Groundwater Pollution Due to Tannery Industries in and around Dindigul, Tamilnadu, India. *Environmental Geology*, 48, 149-157. <u>https://doi.org/10.1007/s00254-005-1244-z</u>
- [63] Banks, C.J. and Wang, Z. (1999) Development of a Two Phase Anaerobic Digester for the Treatment of Mixed Abattoir Wastes. *Water Science & Technology*, 40, 69-76.
- [64] Yi, J., Dong, B., Jin, J. and Dai, X. (2014) Effect of Increasing Total Solids Contents on Anaerobic Digestion of Food Waste Under Mesophilic Conditions: Performance and Microbial Characteristics Analysis. *PLoS ONE*, 9, e102548. <u>https://doi.org/10.1371/journal.pone.0102548</u>
- [65] Dhamodharan, K., Kumar, V. and Kalamdhad, A.S. (2015) Effect of Different Livestock Dungs as Inoculum on Food Waste Anaerobic Digestion and Its Kinetics. *Bioresource Technology*, 180, 237-241.
 https://doi.org/10.1016/j.biortech.2014.12.066
- [66] Rajagopal, R. and Massé, D.I. (2016) Start-Up of Dry Anaerobic Digestion System for Processing Solid Poultry Litter Using Adapted Liquid Inoculum. *Process Safety* and Environmental Protection, **102**, 495-502. https://doi.org/10.1016/j.psep.2016.05.003
- [67] Ali Shah, F., Mahmood, Q., Maroof Shah, M., Pervez, A. and Ahmad Asad, S. (2014) Microbial Ecology of Anaerobic Digesters: The Key Players of Anaerobiosis. *The Scientific World Journal*, 2014, Article ID: 183752.

- [68] Aguilar, A., Casas, C. and Lema, J.M. (1995) Degradation of Volatile Fatty Acids by Differently Enriched Methanogenic Cultures: Kinetics and Inhibition. *Water Research*, 29, 505-509. <u>https://doi.org/10.1016/0043-1354(94)00179-B</u>
- [69] Vedrenne, F., Beline, F. and Bernet, N. (2007) Etude des processus de dégradation anaérobie et de production de méthane au cours du stockage des lisiers. Vol. Doctorat, Vie, Agronomie et Santé.
- [70] Hawkes, F.R., Guwy, A.J., Rozzi, A.G. and Hawkes, D.L. (1993) A New Instrument for On-Line Measurement of Bicarbonate Alkalinity. *Water Research*, 27, 167-170. https://doi.org/10.1016/0043-1354(93)90208-Y
- [71] Ueki, K., Ueki, K., Takahashi, K. and Iwatsu, M. (1992) The Role of Sulfate Reducing in Methanogenic Digestion of Municipal Sewage Sludge. *Journal of General and Applied Microbiology*, **38**, 195-207. <u>https://doi.org/10.2323/jgam.38.195</u>