

N/P/K Ratios and CO₂ Concentration Change Nitrogen-Photosynthesis Relationships in Black Spruce

Qing-Lai Dang^{1*}, Junlin Li¹, Rongzhou Man²

¹Faculty of Natural Resources Management, Lakehead University, Thunder Bay, Canada ²Ontario Ministry of Natural Resources, Ontario Forest Research Institute, Sault Ste. Marie, Ontario, Canada Email: *qdang@lakeheadu.ca

How to cite this paper: Dang, Q.-L., Li, J.L. and Man, R.Z. (2021) N/P/K Ratios and CO₂ Concentration Change Nitrogen-Photosynthesis Relationships in Black Spruce. *American Journal of Plant Sciences*, **12**, 1090-1105.

https://doi.org/10.4236/ajps.2021.127076

Received: June 8, 2021 **Accepted:** July 25, 2021 **Published:** July 28, 2021

Copyright © 2021 by author(s) and Scientific Research Publishing Inc. This work is licensed under the Creative Commons Attribution International License (CC BY 4.0). http://creativecommons.org/licenses/by/4.0/

Abstract

The relationship between photosynthesis and leaf nitrogen concentration is often used to model forest carbon fixation and ratios of different nutrient elements can modify this relationship. However, the effects of nutrient ratios on this important relationship are generally not well understood. To investigate whether N/P/K ratios and CO₂ concentration ([CO₂]) influence relationships between photosynthesis and nitrogen, we exposed one-year-old black spruce seedlings to two [CO₂] (370 and 720 µmol·mol⁻¹), two N/P/K ratio regimes (constant (CNR) and variable (VNR) nutrient ratio) at 6 N supply levels (10 to 360 μ mol·mol⁻¹). It was found that photosynthesis (P_n) was more sensitive to nitrogen supply and N/P/K ratios under the elevated [CO₂] than under ambient $[CO_2]$; under the elevated $[CO_2]$, P_n declined with increases in N supplies above 150 µmol·mol⁻¹ in the CNR treatment but was relatively insensitive to N supplies of the same range in the VNR treatment. Further, our data suggest that the nutrient ratio and the CO₂ elevation effects on photosynthesis were via their effects on the maximum rate of carboxylation (V_{cmax}) but not electron transport (J_{max}) or triose phosphate utilization (TPU). The results suggest that the CO₂ elevation increased the demand for all three nutrient elements but the increase was greater for N than for P and K. The CO₂ elevation resulted in greater photosynthetic use efficiencies of N, P and K, but the increases varied with the nutrient ratio treatments. The results suggest that under elevated [CO₂], higher net photosynthetic rates demand different optimal N-P-K ratios than under the current [CO₂].

Keywords

Maximum Rate of Carboxylation, Photosynthetic Electron Transport, Triose Phosphate Utilization, Nutrient Use Efficiency

1. Introduction

The close relationship between photosynthesis and nitrogen in plants ([1]-[8] is often used to predict photosynthesis and growth [9] [10] [11] [12] [13] as well as in ecosystem carbon flux models [9]-[14]. The relationship can explain much of the variation in plant performance even without considering the effects of other nutrient elements, such as phosphorus (P) and potassium (K) [15] [16]. Plants are generally more sensitive to N than to other nutrient elements [17] because N is required in the greatest quantity and is more closely related to the amount and functioning of photosynthetic machines [18] [19]. However, other elements can interact with N in affecting plant physiological processes and modify the N-photosynthesis relationship as well as affect N uptake [20] [21] [22]. For instance, high N supply induces K deficiency [22]; high N/K ratios reduce plant growth [20] [21] [22] [23]; and high K supply negatively affects N and P uptake [22] [24]. The N/P ratio influences the synthesis of photosynthetic enzymes and the shape of N-photosynthesis response curves [22] [25]. The nature and consequence of interactions among different nutrient elements depend on the specific concentration of each element along the concentration ranges defined by the critical deficiency concentration (CDC) and the critical toxic concentration (CTC) [2] [18] [20] [21] [22]. Too low a concentration will expose plants to the risk of growth suppression from CDC restraint while at too high concentration plants will face the risk of growth suppression from CTC [2] [18] [21]. Increasing nutrient supply between the CDC and CTC generally results in greater plant growth, but the pattern of the response varies with nutrient element [18] [21]. For example, responses to P and K are generally steeper than to N, particularly in the lower portion of the range [3] [18] [20] [22] [26] [27] [28]. However, N-photosynthesis relationships are generally investigated with P and K concentrations maintained constant [29] [30] [31] [32] [33] with few exceptions where N/K and N/P ratios are kept constant [29] [34] [35] [36].

Elevations in atmospheric CO₂ concentration can also modify the N-photosynthesis relationship [37] [38] [39] [40] [41]. Global climate change models predict that the atmospheric CO₂ concentration will double from the level of 2000 by the end of this century [42] [43]. While CO₂ elevations generally stimulate photosynthesis and enhance its nitrogen use efficiency, the stimulation may not sustain in the long term [44] [45] [46] [47] because of photosynthetic acclimation or down-regulation [48] [49] [50] [51] [52]. The degree of photosynthetic down-regulation is closely correlated to N supply [53] [54] [55]. Most studies suggest that photosynthetic down regulation is a result of nutrient limitation [51] [56] [57] [58] [59]. Consequently, CO₂ elevations may be less beneficial to trees growing on nutrient-poor sites [30]. Conversely, fertilization can increase CO₂ stimulation of photosynthesis and growth [49] [56] [58] [59]. CO₂ elevations generally increase nutrient demand [60] and the increase is generally greater for N than for P and K [18] [26] [27] [28] because plants require a greater amount of N than P and K [18] [26] [27] [28]. Elevated [CO₂] and increased N supply can have synergistic effects on photosynthesis and biomass production [30] [31] [39] [50] [61]. However, other nutrient elements can also interact with $[CO_2]$. For example, a low P supply can suppress the CO_2 stimulation of photosynthesis in some species [25] [62]. Therefore, a good understanding of how CO_2 elevation, nutrient supply and nutrient ratios affect the relationship between N supply and the photosynthesis and growth of plants is critical for an accurate and reliable prediction of plant growth trends under future climate conditions [8] [14] [63] [64].

Black spruce grows on sites with a wide range of N levels [65]. However, its physiological responses to CO_2 elevation are generally examined under optimal nutrient regimes [29] [66] [67] [68] [69]. The objective of this study was to investigate how elevated CO_2 , nitrogen supply and their interactions with P, K and N/P/K ratios affect the relationship between N and photosynthesis in black spruce. Since the increases in nutrient demand induced by CO_2 elevations are proportionally greater for N than for P and K, and CTC is reached faster for P and K than for N under elevated CO_2 when N/P/K ratios are maintained constant, we hypothesize that N/P/K ratios and CO_2 will interactively affect the N-photosynthetic relationship.

2. Materials and Methods

2.1. Plant Materials

One-year-old black spruce seedlings (*Piceamariana* [Mill.] B.S.P.) were obtained from the Hill's Greenhouses Ltd. in Murillo (west of Thunder Bay). The seedlings were relatively uniform in size at the beginning of the experiment (H = $22.8 \pm$ 0.16 cm, RCD = 2.05 ± 0.02 cm). The seedlings were transplanted into containers of 13 cm height and 12 cm diameter with a mixture of peat moss and vermiculite (1:1; v/v).

2.2. Experiment Design

There were two CO₂ treatments (AC 370, EC 720 μ mol·mol⁻¹), two nutrient ratio treatments within each CO₂ treatment (constant N/P/K ratio (CNR) vs. variable N/P/K ratio (VNR)), and six levels of Nsupplywithin each nutrient ratio treatment (10, 80, 150, 220, 290 and 360 μ mol N mol⁻¹solution). The CO₂ treatments were implemented in four greenhouses with identical dimensions and design (two replicates for each CO₂) in the Forest Ecology Complex of Lakehead University Thunder Bay campus. In the CNR treatment, the N/P/K ratios were 5/2/5 in all 6 N treatments; in the VNR treatment, P and K concentrations were the same in all 6 N treatments (60 μ mol·mol⁻¹ P, 150 μ mol·mol⁻¹ K). There were 4 seedlings per treatment combination (2 × 6 × 4 = 48 seedlings in each greenhouse).

The day/night air temperatures in the greenhouses were controlled at 25° C- 26° C/ 16° C- 17° C and the photoperiod at 16 hours in all the greenhouses. The natural light was supplemented using high-pressure sodium lamps on shorter days. All the experiment conditions (temperature, [CO₂] and light) were moni-

tored and controlled using a computerized Argus environment control system (Argus Control Systems Ltd, Vancouver, BC, Canada). Seedlings were watered as needed (generally every two days) to maintain the volumetric water content of the growing medium above 30%, as determined using an HH2 Moisture Meter and ML2X ThetaProbe (Delta-T Devices, Cambridge, U.K.). The experiment lasted 3.5 months.

2.3. Gas Exchange Measurement

Photosynthetic responses to $[CO_2]$ were measured at 50, 150, 250, 370, 550, 720, 1000 and 1400 µmol·mol⁻¹ $[CO_2]$ using a PP CIRAS open gas exchange system with a conifer leaf cuvette (PP System Inc. Amesbury, MA, USA). Other environment conditions in the leaf chamber were 25°C air temperature, 800 µmol·m⁻²·s⁻¹ photosynthetically active radiation (saturated) and 50% RH. The measurements were taken on the current year foliage on the terminal shoot. All measurements were made between 0730-1130 h *in situ*. Following the measurement, the foliage used forthe gas exchange measurement was harvested and scanned for projected leaf area using WinSEEDLE (Regent Instruments Inc., QuebecCity, Canada) and subsequently dried at 75°C for 48 hours for calculating specific leaf area and nutrient analyses. The A/Ci data were analysed using the Plantecophys package of R 4.0.2 to determine the maximum rate of Rubisco carboxylation (V_{cmax}) and light saturated rate of photosynthetic electron transport (J_{max}).

Leaf concentrations of nitrogen, Phosphorus and potassium were determined as described in [70]. Photosynthetic N-use efficiency (PNUE), P-use efficiency (PPUE) and K-use efficiency (PKUE) were calculated by dividing the net photosynthetic rate measured at the corresponding growth [CO₂] by the corresponding nutrient concentration.

2.4. Statistical Analysis

The data were examined graphically for the normality of distribution (probability plots for residuals) and homogeneity of variance (scatter plots). Since both assumptions for the Analysis of variance (ANOVA) were met, no data transformation was necessary. When ANOVA showed a significant effect ($p \le 0.05$) for N supply or an interaction, Fisher's Least Significant Difference (LSD) post hoc test was conducted. The analyses were conducted using the R software package.

3. Results

3.1. Net Photosynthetic Rate (P_n)

The response pattern of photosynthesis (P_n) to N supply was affected by both [CO₂] and nutrient ratio regime (significant 2- and 3-way interactions in **Table 1**). At the ambient [CO₂], the general response patterns were similar in the two nutrient ratio regimes: P_n increased with N increases from 10 to 150 µmol·mol⁻¹ and then decreased with further increases in N supply (**Figure 1**). Under the elevated [CO₂], however, the response patterns diverged between the two nu-

trient ratio regimes at N supplies above 150 μ mol·mol⁻¹: P_n in the CNR treatment decreased with further increases in N supply as in the ambient CO₂ treatment, but no such decreases occurred in the VNR treatment (**Figure 1**).

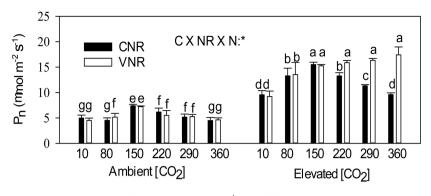
3.2. Biochemical Parameters

Both $[CO_2]$ and nutrient ratio regime influenced the response of maximum rate of carboxylation (V_{cmax}) to N supply but neither affected the response of light saturated rate of electron transport (J_{max}) (Table 1). While V_{cmax} increased with increasing N supply from 10 to 150 µmol·mol⁻¹ in both $[CO_2]$ treatments, the response differed between the two CO₂ treatments at higher N levels: V_{cmax} declined with further increases in N supply under the ambient $[CO_2]$ but it plateaued under the elevated $[CO_2]$ (Figure 2(a)). The response pattern of V_{cmax} to N supply in the CNR nutrient ratio regime was similar to that in the ambient $[CO_2]$ treatment while the response in the VNR was similar to that under the elevated $[CO_2]$ (Figure 2(a) & Figure 2(b)). J_{max} generally increased with increasing N supply from 10 to 150 µmol·mol⁻¹ and declined with further increases in N supply, but the difference between two adjacent N levels was not always statistically significant (Figure 2(c)). The CO₂ elevation significantly increased J_{max}

Variable -	Treatment effects						
	С	NR	Ν	C × NR	$C \times N$	$NR \times N$	$C \times NR \times N$
P _n	0.022	0.001	<0.001	<0.001	0.003	<0.001	0.013
V _{cmax}	0.021	0.084	<0.001	0.132	<0.001	0.027	0.566
J _{max}	0.050	0.626	<0.001	0.513	0.109	0.383	0.357
TPU	0.039	0.886	<0.001	0.930	0.103	0.341	0.293
gs	0.100	0.274	0.314	0.746	0.250	0.229	0.427
NUE	0.024	0.299	<0.001	0.028	0.476	0.159	0.324
PUE	0.052	0.364	0.012	0.012	0.103	<0.001	0.003
KUE	0.014	<0.001	<0.001	<0.001	<0.001	<0.001	<0.001

Table 1. P values for the effects of CO_2 concentration (C), nutrient ratio (NR), nitrogen supply (N) and their interactions on physiological variables in black spruce seedlings.

Notes: P_n = net photosynthetic rate, V_{cmax} = maximum rate of carboxylation, J_{max} = light saturated rate of electron transport, g_s = stomatal conductance, NUE = photosynthetic nitrogen-use efficiency, PUE = phosphorus-use efficiency, KUE = potassium-use efficiency, N_a , P_a and K_a are leaf area based foliar N, P and K concentrations. 1-year old seedlings were grown under two $[CO_2]$ (ambient $[CO_2] = 370 \ \mu mol \cdot mol^{-1}$, elevated $[CO_2] = 720 \ \mu mol \cdot mol^{-1}$), 6 N concentrations (10, 80, 150, 220, 290 and 360 \ \mu mol \cdot mol^{-1}), and two nutrient ratio regimes (CNR—constant N/P/K ratios at 5/2/5 and VNR where the concentration was 60 \ \mu mol \cdot mol^{-1} for P and 150 \ $\mu mol \cdot mol^{-1}$ K at allsix N concentrations) for 3.5 months. Significant effects ($p \le 0.05$) were bold-faced.



N supply (mmol mol⁻¹) and CO₂ concentration

Figure 1. Net photosynthetic rate(mean ± SEM) in black spruce seedlings grown under two $[CO_2]$ (ambient $[CO_2]$ 370 µmol·mol⁻¹; elevated $[CO_2]$ 720 µmol·mol⁻¹), 6 N concentrations (10, 80, 150, 220, 290 and 360 µmol·mol⁻¹), and two nutrient ratio regimes (CNR—constant N/P/K ratios at 5/2/5 and VNR where the same concentrations of 60 µmol·mol⁻¹ P and 150 µmol·mol⁻¹ K were used at all six N levels). The photosynthesis was measured at the corresponding growth $[CO_2]$. The significant 3-way interactions (P < 0.05) were labelled with lower case letters and means with different letters were significantly different from each other (P ≤ 0.05).

(from 72.8 to 101.5 μ mol CO₂ m⁻² s⁻¹). However, neither nutrient ratio regime nor [CO₂] had a significant effect on the response of J_{max} to N supply (Table 1).

3.3. Foliar Nutrient Use Efficiency

The CO_2 elevation significantly increased photosynthetic nitrogen-use efficiency (PNUE) and the increase was greater in the VNR than CNR treatment (**Table 1**, **Figure 3(a)**). Nutrient ratio regime had opposite effects on PNUE under different CO_2 treatments: under the ambient $[CO_2]$, PNUE was significantly lower in the VNR than in CNR; under the elevated $[CO_2]$, however, PNUE was significantly greater in the VNR than CNR (**Table 1** and **Figure 3(a)**). PNUE generally decreased with the increasing N supply (**Table 1** and **Figure 3(b)**).

The photosynthetic phosphorus-use efficiency (PPUE) was affected by both nutrient ratio and $[CO_2]$ (Table 1): under the elevated $[CO_2]$ and VNR, PPUE increased with increasing N supply from 10 to 80 µmol·mol⁻¹ and then became relatively stable with further increases in N supply; under the elevated $[CO_2]$ and CNR, there was not much change in PPUE as N supply increased from 10 to 150 µmol mol⁻¹ N but it decreased with further increases in N supply; there was generally very little variation in PPUE under the ambient $[CO_2]$ either with nutrient ratio or N supply (**Figure 3(c)**).

The responses of photosynthetic potassium-use efficiency (PKUE) to $[CO_2]$, nutrient ratio and N supply were similar to those of PPUE with the exception that PKUE increased with increasing N up to 150 µmol mol⁻¹ under the elevated $[CO_2]$ and VNR as compared to 80 µmol mol⁻¹ N for PPUE (Table 1, Figure 3(c) and Figure 3(d)).

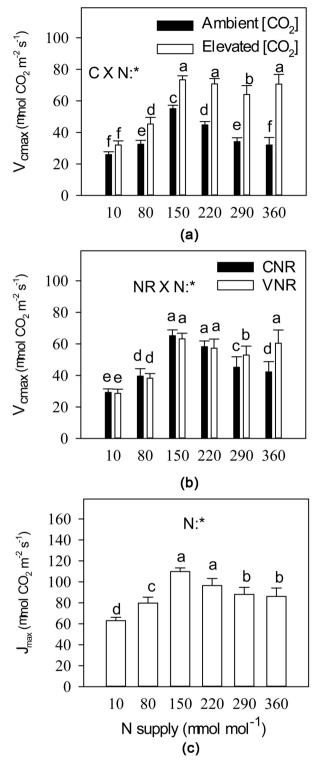


Figure 2. Effects of CO₂ concentration (C), nitrogen supply (N) and Nutrient ratios (NR) on maximum rate of carboxylation (*Vcmax*) and light saturated rate of electron transport (*Jmax*) in black spruce seedlings. Significant effects ($P \le 0.05$) were indicated with "*" and means (+SEM) different letters were significantly different from each other. Other explanations are as in **Figure 1**.

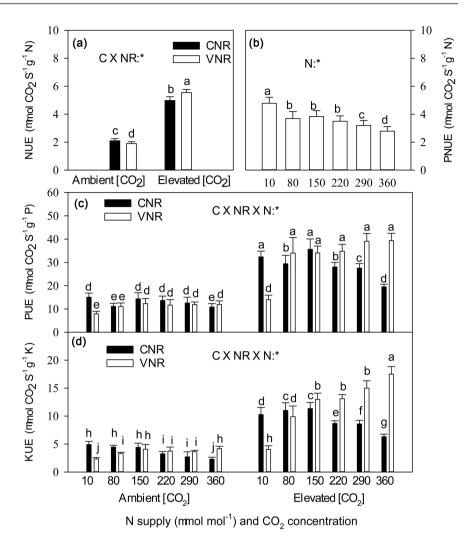


Figure 3. Effects of CO_2 concentration (C), nitrogen supply (N) and Nutrient ratios (NR) on photosynthetic nitrogen-use efficiency (NUE), photosynthetic phosphorus-use efficiency (PUE), and photosynthetic potassium-use efficiency (KUE) in black spruce seed-lings. Other explanations are as in **Figure 1** & **Figure 2**.

4. Discussions

The results of this study support the hypotheses that constant N/P/K ratios (CNR) would lead to reductions in photosynthetic rate at high N supplies (>150 μ mol mol⁻¹ N) under elevated [CO₂] and that CO₂ elevations would modify nitrogen-photosynthesis relationships. The fact that photosynthesis in the variable N/P/K ratios (VNR) (or constant P & K concentrations) did not show any sign of declines at higher N supply levels under the elevated CO₂ suggests that the decline in photosynthesis in the CNR treatment was attributed to toxic levels of P or K or both. Further, under the ambient [CO₂], photosynthesis at high N (>150 μ mol mol⁻¹ N) declined in both CNR and VNR, suggesting that the decline in photosynthesis under the ambient CO₂ was probably attributed to nitrogen toxicity. The above results also suggest that the CO₂ elevation increased the demand for nitrogen to greater extents than for phosphorus and potassium. However, the

CO₂ elevation modified the nitrogen-photosynthesis relationship only in the VNR treatment. Thus, it can be concluded that the highest nitrogen supply used in this study was not toxic to black spruce under the elevated CO₂ and that the phosphorus and/or potassium levels in the CNR were too high at nitrogen supplies greater than 150 µmol mol⁻¹ while those in the VNR was too low to maximize photosynthesis. This study suggests that neither P and K concentrations nor N/P/K ratios should be kept constant at the current optimums when increasing fertilization are used to increase plant productivity in the future. Instead the concentration combination of the three key nutrient elements should be considered as a single integrated factor. Further research is warranted to determine optimal combinations of these elements under the future doubled CO₂ environment. The results of this study are consistent with the concepts of critical deficiency concentration and critical toxic concentration as used by some other researchers [18] [28] [29]. Our data suggest that the nutrient ratios and the CO₂ elevation affected photosynthesis via their effects on V_{cmax} but not J_{max}. These results are in agreement with the findings of [14], but contradicted the results of [71]. The effects probably reflected specific performance of black spruce seedlings growing in our wide range of N supplies and various nutrient ratios.

The nutrient ratios modified the responses of photosynthetic use-efficiency of N, P and K (PNUE, PPUE and PKUE, respectively) to [CO₂] and N supply. The CNR treatment suppressed PNUE under the elevated [CO₂]. PPUE and PKUE, however, were suppressed by the CNR only at higher N supplies under elevated [CO₂]. As discussed previously on the suppressions of CDC and CTC, the decreases in PPUE and PKUE were probably attributable to the CTC effect of K. The PKUE under the elevated [CO₂] increased with increases of N supply in the VNR treatment (K availability remained equal across all N supply levels), indicating the enhanced effect of increasing N supply on PKUE; the reversed trend occurred to the PKUE in the CNR treatment (K supply increased with increases of N supply), indicating the high K availability decreased the PKUE, and this high K availability caused the seedlings passively absorbing K, which led [K] passing over the level of CTC of K. In addition, the CO₂ elevation in this study generally resulted in greater PNUE, PPUE and PKUE. The enhancing effect of CO₂ elevation on PNUE agreed with the findings of [72], and the negative relationship between PNUE and leaf [N] was consistent with the results of [35]. The changes of the PNUE provided evidence that the relationship between photosynthesis and nitrogen was modified by nutrient ratios.

The nutrient ratios changed the relationship between photosynthesis and leaf [N] in this study. [73] has pointed out that the effects of elevated $[CO_2]$ on V_{cmax} are largely through the changes in leaf [N] [73]. The results in this study indicated that the relationship between V_{cmax} and leaf [N] was also affected by N/P/K ratios. The high leaf N concentration at the high N supply levels resulted in greater V_{cmax} with the VNR treatment, but not in the CNR treatment. The effect was probably due to the toxic effects of K. Elevated $[CO_2]$ decreases leaf [N] [49]

[74] and reduces net photosynthetic rates measured at a common [CO₂]. Cao et al. ([3]) reported that the magnitude of photosynthetic acclimation in white birch (Betula papyrifera Marsh.) in response to CO₂ elevation decreases with greater leaf N concentrations. Zhang and Dang [70] found that no photosynthetic down-regulation occurs in white birch seedlings in response to CO₂ elevation at various levels of N supply when N/P/K ratios are maintained constant. However, in this current study, the N_a increased with the increasing N supply, but this ascending trend of leaf [N] did not show consistent corresponding increases of net photosynthetic rate at the high N supply levels under the elevated [CO₂], rather the trend was modified by the nutrient ratios, that the CNR decreased P_n and the VNR increased it. [3] reports that CO_2 elevation increases P_n with no significant effect on N_a. The changes in leaf [K] due to the effect of nutrient ratio treatments also showed a positive effect on P_n, indicating that photosynthetic responses were not only correlated to leaf [N], but also to leaf [K], supporting the conclusion of [3] that the relationship between photosynthesis and leaf [N] is influenced by nutrient ratio.

Acknowledgements

We thank Dr. Chander Shahi for advice on statistics, Joan Lee for greenhouse support, Derek Lawrence, Elisabeth Fraser and Tim Sobey for leaf NPK analysis. This study was supported by NSERC Discovery grants to Q.L. Dang (203198-2008) and Lakehead University Graduate Assistantship to J.L. Li.

Conflicts of Interest

The authors declare no conflicts of interest regarding the publication of this paper.

References

- Bowman, W.D. and Conant, R.T. (1994) Shoot Growth Dynamics and Photosynthetic Response to Increased Nitrogen Availability in the Alpine Willow *Salix glauca. Oecologia*, **97**, 93-99. <u>https://doi.org/10.1007/BF00317912</u>
- [2] Brady, N.C. and Weil, R.R. (2002) The Nature and Properties of Soils. Pearson Education, Upper Saddle River, 960 p.
- [3] Cao, B., Dang, Q.-L. and Zhang, S. (2007) Relationship between Photosynthesis and Leaf Nitrogen Concentration under Ambient and Elevated [CO₂] in White Birch (*Betula papyrifera*) Seedlings. *Tree Physiology*, 27, 891-899. https://doi.org/10.1093/treephys/27.6.891
- [4] Crous, K.Y., Walters, M.B. and Ellsworth, D.S. (2008) Elevated CO₂ Concentration Affects Leaf Photosynthesis-Nitrogen Relationships in *Pinustaeda* over Nine Years in FACE. *Tree Physiology*, 28, 607-614. <u>https://doi.org/10.1093/treephys/28.4.607</u>
- [5] Ellsworth, D.S., Reich, P.B., Naumburg, E.S., Koch, G.W., Kubiske, M.E. and Smith, S.D. (2004) Relationship between Photosynthesis and Leaf Nitrogen Concentration under Ambient and Elevated [CO₂] in White Birch (*Betula papyrifera*) Seedlings. *Global Change Biology*, 10, 2121-2138. https://doi.org/10.1111/j.1365-2486.2004.00867.x

- [6] Garnier, E., Salager, J.L., Laurent, G. and Sonie, L. (1999) Relationships between Photosynthesis, Nitrogen and Leaf Structure in 14 Grass Species and Their Dependence on the Basis of Expression. *New Phytologist*, 143, 119-129. https://doi.org/10.1046/j.1469-8137.1999.00426.x
- [7] Peterson, A.G., Field, C.B., Ball, J.T., Amthor, J.S., Drake, B., Emanuel, W.R., Johnson, D.W., Hanson, P.J., Luo, Y., McMurtrie, R.E., Norby, R.J., Oechel, W.C., Clenton, E.O., Parton, W.J., Pierce, L.L., Rastetter, E.B., Ruimy, A., Running, S.W. and Zak, D.R. (1999) Reconciling the Apparent Difference between Mass- and Area-Based Expressions of the Photosynthesis-Nitrogen Relationship. *Oecologia*, **118**, 144-150. https://doi.org/10.1007/s004420050712
- [8] Peterson, A.G., Ball, J.T., Luo, Y., Field, C.B., Reich, P.B., Curtis, P.S., Griffin, K.L., Gunderson, C.A., Norby, R.J., Tissue, D.T., Forstreuter, M., Rey, A., Vogel, C.S., Participants, C. (1999) The Photosynthesis Leaf Nitrogen Relationship at Ambient and Elevated Atmospheric Carbon Dioxide: A Meta-Analysis. *Global Change Biol*ogy, 5, 331-346. <u>https://doi.org/10.1046/j.1365-2486.1999.00234.x</u>
- [9] Dewar, R.C. and McMurtrie, R.E. (1996) Analytical Model of Stemwood Growth in Relation to Nitrogen Supply. *Tree Physiology*, 16, 161-171. https://doi.org/10.1093/treephys/16.1-2.161
- [10] Hirose, T. (1988) Modeling the Relative Growth-Rate as a Function of Plant Nitrogen Concentration. *Physiologia Plantarum*, **72**, 185-189. https://doi.org/10.1111/j.1399-3054.1988.tb06641.x
- McMurtrie, R.E. (1991) Relationship of Forest Productivity to Nutrient and Carbon Supply—A Modeling Analysis. *Tree Physiology*, 9, 87-99. https://doi.org/10.1093/treephys/9.1-2.87
- [12] McMurtrie, R.E., Norby, R.J., Medlyn, B.E., Dewar, R.C., Pepper, D.A., Reich, P.B. and Barton, C.V.M. (2008) Why Is Plant-Growth Response to Elevated CO₂ Amplified When Water Is Limiting, but Reduced When Nitrogen Is Limiting? A Growth-Optimisation Hypothesis. *Functional Plant Biology*, **35**, 521-534. https://doi.org/10.1071/FP08128
- [13] Verkroost, A.W.M. and Wassen, M.J. (2005) A Simple Model for Nitrogen-Limited Plant Growth and Nitrogen Allocation. *Annals of Botany*, 96, 871-876. <u>https://doi.org/10.1093/aob/mci239</u>
- [14] Springer, C.J., Delucia, E.H. and Thomas, R.B. (2005) Relationships between Net Photosynthesis and Foliar Nitrogen Concentrations in Loblolly Pine Forest Ecosystem Grown in Elevated Atmospheric Carbon Dioxide. *Tree Physiology*, 25, 385-394. https://doi.org/10.1093/treephys/25.4.385
- Kellomaki, S. and Wang, K.Y. (1997) Effects of Long-Term CO₂ and Temperature Elevation on Crown Nitrigen Distribution and Daily Photosynthetic Performace of Scots Pine. *Forest Ecology and Management*, **99**, 309-326. https://doi.org/10.1016/S0378-1127(97)00059-5
- [16] Murthy, R., Dougherty, P.M., Zarnoch, S.J. and Allen, H.L. (1996) Effects of Carbon Dioxide, Fertilization, and Irrigation on Photosynthetic Capacity of Loblolly Pine Trees. *Tree Physiology*, **16**, 537-546. <u>https://doi.org/10.1093/treephys/16.6.537</u>
- Saidana, D., Braham, M., Boujnah, D., Mariem, F.B., Ammari, S. and El Hadj, S.B. (2009) Nutrient Stress, Ecophysiological, and Metabolic Aspects of Olive Tree Cultivars. *Journal of Plant Nutrition*, 32, 129-145. https://doi.org/10.1080/01904160802608999
- [18] Marschner, H. (1995) Mineral Nutrition of Higher Plants. San Academic Press, Diego, 889 p.

- [19] Nicodemus, M.A., Salifu, F.K. and Jacobs, D.F. (2008) Growth, Nutrition, and Photosynthetic Response of Black Walnut to Varying Nitrogen Sources and Rates. *Journal of Plant Nutrition*, **31**, 1917-1936. https://doi.org/10.1080/01904160802402856
- [20] Chapin III, F.S. (1991) Effects of Multiple Environmental Stresses on Nutrient Availability and Use. In: Mooney, H.A., Wiiner, W.E. and Pell, E.J., Eds., *Response* of *Plants to Multiple Stresses*, Academic Press, San Diego, 67-88. https://doi.org/10.1016/B978-0-08-092483-0.50008-6
- [21] Timmer, V.R., et al. (1991) Steady-State Nutrient Preconditioning and Early Outplanting Performance of Containerized Black Spruce Seedlings. Canadian Journal of Forest Research, 21, 585-594. <u>https://doi.org/10.1139/x91-080</u>
- [22] van den Driessche, R. and Ponsford, D. (1995) Nitrogen Induced Potassium Deficiency in White Spruce (*Picea glauca*) and Engelmann Spruce (*Piceaengelmannii*) Seedlings. *Canadian Journal of Forest Research*, 25, 1445-1454. <u>https://doi.org/10.1139/x95-157</u>
- [23] Barbosa, J.G., Kampf, A.N., Martinez, H.E.P., Koller, O.C. and Bohnen, H. (2000) Chrysanthemum Cultivation in Expanded Clay. I. Effect of the Nitrogen-Phosphorus-Potassium Ratio in the Nutrient Solution. *Journal of Plant Nutrition*, 23, 1327-1336. https://doi.org/10.1080/01904160009382103
- [24] Egilla, J.N. and Davies, F.T. (1995) Response of *Hibiscus-rosa-sinensis* L. to Varying Levels of Potassium Fertilization—Growth, Gas-Exchange and Mineral Element Concentration. *Journal of Plant Nutrition*, 18, 1765-1783. https://doi.org/10.1080/01904169509365022
- [25] Campbell, C.D. and Sage, R.F. (2006) Interactions between the Effects of Atmospheric CO₂ Content and P Nutrition on Photosynthesis in White Lupin (*Lupinus albus* L.). Plant, *Cell and Environment*, **29**, 844-853. https://doi.org/10.1111/j.1365-3040.2005.01464.x
- [26] Epstein, E. (1972) Mineral Nutrition of Plants: Principles and Perspectives. John Wiley and Sons, Inc., New York, 412 p.
- [27] Epstein, E. and Bloom, A.J. (2005) Mineral Nutrition of Plants: Principles and Perspectives. Sinauer Associates, Sunderland, 400 p.
- [28] Timmer, V.R. (1991) Interpretation of Seedling Analysis and Visual Symptoms. In: van den Driessche R, Editors. Mineral Nutrition of Conifer Seedlings. CRC Press, Boca Raton, 113-134.
- Ingestad, T. (1979) Mineral Nitrient Requirements of *Pinus silvestris* and Piceaabies Seedlings. *Physiol Plant*, 45, 373-380.
 https://doi.org/10.1111/j.1399-3054.1979.tb02599.x
- [30] Brown, K. and Higginbotham, K.O. (1986) Effects of Carbon Dioxide Enrichment and Nitrogen Supply on Growth of Boreal Tree Seedlings. *Tree Physiology*, 2, 223-232. <u>https://doi.org/10.1093/treephys/2.1-2-3.223</u>
- [31] Griffin, K.L., Thomas, R.B. and Strain, B.R. (1993) Effects of Nitrogen Supply and Elevated Carbon Dioxide on Construction Cost in Leaves of *Pinus taeda* (L) Seedlings. *Oecologia*, 95, 575-580. <u>https://doi.org/10.1007/BF00317443</u>
- [32] Gavito, M.E., Curtis, P.S., Mikkelsen, T.N. and Jakobsen, I. (2001) Interactive Effects of Soil Temperature, Atmospheric Carbon Dioxide and Soil N on Root Development, Biomass and Nutrient Uptake of Winter Wheat during Vegetative Growth. *Journal of Experimental Botany*, **52**, 1913-1923. https://doi.org/10.1093/jexbot/52.362.1913
- [33] Cao, B., Dang, Q.L., Yu, X. and Zhang, S. (2008) Effects of [CO₂] and Nitrogen on

Morphological and Biomass Traits of White Birch (*Betula papyrifera*) Seedlings. *Forest Ecology and Management*, **254**, 217-224. https://doi.org/10.1016/j.foreco.2007.08.002

- [34] Ambebe, T.F., Dang, Q.L. and Li, J. (2010) Low Soil Temperature Inhibits the Effect of High Nutrient Supply on Photosynthetic Response to Elevated Carbon Dioxide Concentration in White Birch Seedlings. *Tree Physiology*, **30**, 234-243. <u>https://doi.org/10.1093/treephys/tpp109</u>
- [35] Ripullone, F.G.G.M. and La, J.B. (2003) Photosynthesis-Nitrogen Relationships: Interpretation of Different Patterns between *Pseudotruga menziesii* and *Populus* x *euroamericana* in a Mini-Stand Experiment. *Tree Physiology*, 23, 137-144. <u>https://doi.org/10.1093/treephys/23.2.137</u>
- [36] Zhang, S. and Dang, Q.L. (2006) Effects of Carbon Dioxide Concentration and Nutrition on Photosynthetic Functions of White Birch Seedlings. *Tree Physiology*, 26, 1457-1467. <u>https://doi.org/10.1093/treephys/26.11.1457</u>
- [37] Ainsworth, E.A. and Rogers, A. (2007) The Response of Photosynthesis and Stomatal Conductance to Rising [CO2]: Mechanisms and Environmental Interactions. *Plant Cell Environ*, **30**, 258-270. <u>https://doi.org/10.1111/j.1365-3040.2007.01641.x</u>
- [38] Long, S.P., Elizabith, A.A., Rogers, A. and Ort, D.R. (2004) Rising Atmospheric Carbon Dioxide: Plants FACE the Future. *Annual Review of Plant Biology*, 55, 591-628. <u>https://doi.org/10.1146/annurev.arplant.55.031903.141610</u>
- [39] Nowak, R.S., Ellsworth, D.S. and Smith, S.D. (2004) Functional Responses of Plants to Elevated Atmospheric CO₂—Do Photosynthetic and Productivity Data from FACE Experiments Support Early Predictions? *New Phytologist Foundation*, 162, 253-280. <u>https://doi.org/10.1111/j.1469-8137.2004.01033.x</u>
- [40] Roberntz, P. and Stockfors, J. (1998) Effects of Elevated CO₂ Concentration and Nutriention on Net Photosynthesis, Stomatal Conductance and Needle Respiration of Field-Grown Norway Spruce Trees. *Tree Physiology*, 18, 233-241. <u>https://doi.org/10.1093/treephys/18.4.233</u>
- [41] Tognetti, R. and Johnson, J.D. (1999) The Effect of Elevated Atmospheric CO₂ Concentration and Nutrient Supply on Gas Exchange, Carbohydrates and Foliar Phenolic Concentration in Live Oak (*Quercus virginiana* Mill.) Seedlings. *Annals of Forest Science*, **56**, 379-389. <u>https://doi.org/10.1051/forest:19990503</u>
- [42] Bigras, F.J. and Bertrand, A. (2006) Responses of *Piceamariana* to Elevated CO₂ Concentration during Growth, Cold Hardening and Dehardening: Phenology, Cold Tolerance, Photosynthesis and Growth. *Tree Physiology*, 26, 875-888. https://doi.org/10.1093/treephys/26.7.875
- [43] IPCC (2007) Climate change 2007: The Physical Science Basis. Cambridge University Press, Cambridge, 996 p.
- [44] Norby, R.J. and Iversen, C.M. (2006) Nitrogen Uptake, Distribution, Turnover, and Efficiency of Use in a CO₂-Enriched Sweetgum Forest. *Ecology*, 87, 5-14. https://doi.org/10.1890/04-1950
- [45] Norby, R.J., Warren, J.M., Iversen, C.M., Medlyn, B.E. and McMurtrie, R.E. (2010) CO₂ Enhancement of Forest Productivity Constrained by Limited Nitrogen Availability. *Nature Precedings*. <u>https://doi.org/10.1038/npre.2009.3747.1</u>
- [46] Poorter, H. (1998) Do Slow-Growing Species and Nutrient-Stressed Plants Respond Relatively Strongly to Elevated CO₂? *Global Change Biology*, **4**, 693-697. <u>https://doi.org/10.1046/j.1365-2486.1998.00177.x</u>
- [47] Rogers, A. and Ellsworth, D.S. (2002) Photosynthetic Acclimation of *Pinus taeda* (loblolly pine) to Long-Term Growth in Elevated pCO₂ (FACE). *Plant, Cell and En-*

vironment, 25, 851-858. https://doi.org/10.1046/j.1365-3040.2002.00868.x

- [48] Davey, P.A., Olcer, H., Zakhleniuk, O., Bernacchi, C.J., Calfapietra, C., Long, S.P. and Raines, C.A. (2006) Can Fast-Growing Plantation Trees Escape Biochemical Down-Regulation of Photosynthesis When Grown throughout Their Complete Production Cycle in the Open Air under Elevated Carbon Dioxide? *Plant, Cell and Environment*, 29, 1235-1244. <u>https://doi.org/10.1111/j.1365-3040.2006.01503.x</u>
- [49] Lewis, J.D., Lucash, M., Olszyk, D.M. and Tingey, D.T. (2004) Relationships between Needle Nitrogen Concentration and Photosynthetic Responses of Douglas-Fir Seedlings to Elevated CO₂ and Temperature. *New Phytologist*, **162**, 355-364. https://doi.org/10.1111/j.1469-8137.2004.01036.x
- [50] Johnsen, K.H. (1993) Growth and Ecophysiological Responses of Black Spruce Seedlings to Elevated CO₂ under Varied Water and Nutrient Additions. *Canadian Journal of Forest Research*, 23, 1033-1042. <u>https://doi.org/10.1139/x93-132</u>
- [51] Gunderson, C.A. and Wullschleger, S.D. (1994) Photosynthetic Acclimation in Trees to Rising Atmospheric CO₂: A Broader Perspective. *Photosynthesis Research*, 39, 369-388. <u>https://doi.org/10.1007/BF00014592</u>
- [52] Kitaoa, M., Koike, T., Tobita, H. and Maruyama, Y. (2005) Elevated CO₂ and Limited Nitrogen Nutrition Can Restrict Excitation Energy Dissipation in Photosystem II of Japanese White Birch (*Betula platyphylla var. japonica*) Leaves. *Physiologia Plantarum*, **125**, 64-73. <u>https://doi.org/10.1111/j.1399-3054.2005.00540.x</u>
- [53] Isopp, H., Frehner, M., Long, S.P. and Nosberger, J. (2000) Sucrose-Phosphate Synthase Responds Differently to Source-Sink Relations and to Photosynthetic Rates: *Lolium perenne L.* Growing at Elevated pCO₂ in the Field. *Plant, Cell and Environment*, 23, 597-607. https://doi.org/10.1046/j.1365-3040.2000.00583.x
- [54] Stitt, M. and Krapp, A. (1999) The Interaction between Elevated Carbon Dioxide and nitrogen Nutrition: The Physiological and Molecular Background. *Plant, Cell* and Environment, 22, 583-621. <u>https://doi.org/10.1046/j.1365-3040.1999.00386.x</u>
- [55] Oren, R., Ellsworth, D.S., Johnsen, K.H., Phillips, N., Ewers, B.E., Maier, C., Schafer, K.V.R., McCarthy, H., Hendrey, G., McNulty, S.G. and Katul, G.G. (2001) Soil Fertility Limits Carbon Sequestration by Forest Ecosystems in a CO₂-Enriched Atmosphere. *Nature*, **411**, 469-472. <u>https://doi.org/10.1038/35078064</u>
- [56] Saxe, H., Ellsworth, D.S. and Heath, J. (1998) Tree and Forest Functioning in an Enriched CO₂ Atmosphere, Tansley Review No. 98. *New Phytologist*, **139**, 395-436. https://doi.org/10.1046/j.1469-8137.1998.00221.x
- [57] Zhang, S., Dang, Q.L. and Yu, X. (2006) Nutrient and [CO₂] Elevation Had Synergistic Effects on Biomass Production but not on Biomass Allocation of White Birch Seedlings. *Forest Ecology and Management*, 234, 238-244. https://doi.org/10.1016/j.foreco.2006.07.017
- [58] Reich, P.B., Hobbie, S.E., Lee, T., Ellsworth, D.S., West, J.B., Tilman, D., Knops, J.M.H., Naeem, S. and Trost, J. (2006) Nitrogen Limitation Constrains Sustainability of Ecosystem Response to CO₂. *Nature*, **440**, 922-925. https://doi.org/10.1038/nature04486
- [59] Finzi, A.C., Moore, D.J.P., De Lucia, E.H., Lichter, J., Hofmockel, K.S., Jackson, R.B., Kim, H.S., Matamala, R., McCarthy, H.R., Oren, R., Pippen, J.S. and Schlesinger, W.H. (2006) Progressive Nitrogen Limitation of Ecosystem Processes under Elevated CO₂ in a Warm-Temperate Forest. *Ecology*, **87**, 15-25. <u>https://doi.org/10.1890/04-1748</u>
- [60] Finzi, A.C., De Lucia, E.H., Jason, G.H., Richter, D.D. and Schlesinger, W.H. (2002) The Nitrogen Budget of a Pine Forest under Free Air CO₂ Enrichment. *Oecologia*,

132, 567-578. https://doi.org/10.1007/s00442-002-0996-3

- [61] Elkohen, A. and Mousseau, M. (1994) Interactive Effects of Elevated CO₂ and Mineral Nutrition on Growth and CO₂ Exchange of Sweet Chestnut Seedlings (*Castanea sativa*). *Tree Physiology*, 14, 679-690. <u>https://doi.org/10.1093/treephys/14.7-8-9.679</u>
- [62] Tissue, D.T. and Lewis, J.D. (2010) Photosynthetic Responses of Cottonwood Seedlings Grown in Glacial through Future Atmospheric [CO₂] Vary with Phosphorus Supply. *Tree Physiology*, **30**, 1361-1372. https://doi.org/10.1093/treephys/tpq077
- [63] Peterson, A.G., Ball, J.T., Luo, Y., Field, C.B., Curtis, P.S., Griffin, K.L., Gunderson, C.A., Norby, R.J., Tissue, D.T., Forstreuter, M., Rey, A. and Vogel, C.S. (1999) Quantifying the Response of Photosynthesis to Changes in Leaf Nitrogen Content and Leaf Mass Per Area in Plants Grown under Atmospheric CO₂ Enrichment. *Plant Cell and Environment*, 22, 1109-1119. https://doi.org/10.1046/j.1365-3040.1999.00489.x
- [64] Reich, P.B., Hungate, B.A. and Luo, Y. (2006) Carbon-Nitrogen Interactions in Terrestrial Ecosystems in Response to Rising Atmospheric Carbon Dioxide. *Annual Review of Ecology, Evolution, and Systematics*, 37, 611-636. <u>https://doi.org/10.1146/annurev.ecolsys.37.091305.110039</u>
- [65] Viereck, L.A. and Johnston, W.F. (1990) Black Spruce. In, Silvics of North America. Forest Service, Washington DC, 227-237. <u>https://doi.org/10.1016/S0195-5616(90)50012-1</u>
- [66] Morrison, I.K. (1974) Mineral Nutrition of Conifers with Special Reference to Nutrient Status Interpretation: A Review of Literature. 1-74.
- [67] Landis, T.D. (1989) Mineral Nutrients and Fertilization. In: Landis, T.D., Tinus, R.W., McDonald, S.E. and Barnett, J.P., Eds., *The Container Tree Nursery Manual*, Department of Agriculture, Forest Service, Washington DC, 1-67.
- [68] Ingestad, T. and Agren, G.I. (1992) Theories and Methods on Plant Nutrition and Growth. *Physiologia Plantarum*, 84, 177-184. https://doi.org/10.1111/j.1399-3054.1992.tb08781.x
- [69] Zhang, S.R. and Dang, Q.L. (2007) Interactive Effects of Soil Temperature and [CO₂] on Morphological and Biomass Traits in Seedlings of Four Boreal Tree Species. *Forest Science*, **53**, 453-460.
- [70] Li, J.L., Dang, Q.L., Man, R.Z. and Marfo, J. (2013) Elevated CO₂ Alters N-Growth Relationship in Spruce and Causes Unequal Increases in N, P and K Demands. *Forest Ecology and Management*, **298**, 19-26. https://doi.org/10.1016/j.foreco.2013.02.024
- [71] Watanabe, M. et al. (2011) Growth and Photosynthetic Traits of Hybrid Larch F1 (*Larix gmelinii*var. *japonica* × L. *kaempferi*) under Elevated CO2 Concentration with Low Nutrient Availability. Tree Physiology, **31**, 965-975. https://doi.org/10.1093/treephys/tpr059
- [72] Onoda, Y., Hirose, T. and Hikosaka, K. (2009) Does Leaf Photosynthesis Adapt to CO₂-Enriched Environments? An Experiment on Plants Originating from Three Natural CO₂ Springs. *New Phytologist*, 182, 698-709. https://doi.org/10.1111/j.1469-8137.2009.02786.x
- [73] Ellsworth, D.S., Reich, P.B., Naumburg, E., Koch, G.W., Kubiske, M.E. and Smith, S.D. (2004) Photosynsis, Carboxylation and Leaf Nitroeng Responses of 16 Species to Elevated pCO₂ across Four Free—Are CO₂ Enrichment Experiments in Forest, Grassland and Desert. *Global Change Biology*, **10**, 1-18. https://doi.org/10.1111/j.1365-2486.2004.00867.x

 [74] Norby, R.J., Wullschleger, S.D., Gunderson, C.A., Johnson, D.W. and Ceulemans, R. (1999) Tree Responses to Rising CO₂ in Field Experiments: Implications for the Future Forest. *Plant Cell and Environment*, 22, 683-714. https://doi.org/10.1046/j.1365-3040.1999.00391.x