The Synthesis of Arylsulfonylphthalimides and Their Reactions with Several Amines in Acetonitrile

Seyhan Ozturk, Halil Kutuk^{*}

Department of Chemistry, Faculty of Arts and Sciences, Ondokuz Mayıs University, Samsun, Turkey E-mail: *hkutuk@omu.edu.tr Received August 24, 2011; revised October 14, 2011; accepted October 23, 2011

Abstract

In this study, several N-(p-substituted-arylsulfonyl)phthalimides (**1a-e**) were synthesized. The synthesized compounds were then examined with respect to their substitution reactions with t-butylamine, diethylamine, cyclohexylamine, and trans-1,2-diaminocyclohexane in acetonitrile. In order to determine the mechanism, substituent effect, activation entropy, and nucleophile effect were used as criteria.

Keywords: Arylsulfonyl Phthalimides, Mechanism, Substituent Effect, Activation Entropy

1. Introduction

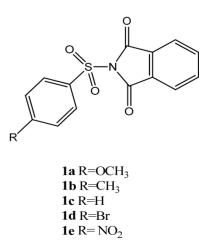
N-Alkyl and N-arylsulfonyl phthalimides were prepared by Heller [1] from the reaction of potassium phthalimide and sulfonyl chlorides. Earlier attempts by Evans and Dehn to prepare several N-aryl derivatives [2-3] and later by Scott and Lutz to prepare some N-alkyl derivatives by this reaction had been unsuccessful [4]. Later, potassium phthalimide was reported to interact with p-toluenesulfonyl chloride at 140°C or in dimethylformamide at 5°C to 40°C to yield N-(p-tolylsulfonyl)phthalimide [5]. The mechanism of acid-catalyzed hydrolysis of N-(p-substituted-arylsulfonyl)phthalimides was studied in detail in our laboratory [6]. We now report a complementary study of the nucleophilic substitution reactions of a series of N-(p-substituted-arylsulfonyl)phthalimides (**1a-e**) in acetonitrile (**Scheme 1**).

2. Results and Discussions

In this study, N-(p-methoxyphenylsulfonyl)phthalimide (1a), N-(p-toluenesulfonyl)phthalimide (1b), N-(phenylsulfonyl)phthalimide (1c), N-(p-bromophenylsulfonyl) phthalimide (1d) and N-(p-nitrophenylsulfonyl)phtha- limide (1e) were synthesized. The synthesized compounds were examined with respect to their substitution reactions with t-butylamine, diethylamine, cyclohexylamine, and trans-1,2-diaminocyclohexane. In order to determine the mechanism, substituent effect, activation entropy and nucleophile effect were used as criteria.

The substituent effect was investigated at 30.0 $^{\circ}\mathrm{C}$ ±

0.1 °C in acetonitrile. Positive ρ values were obtained for the substitution of N-(p-substituted-arylsulfonyl)phthalimides with t-butylamine, diethylamine, cyclohexylamine, and trans-1,2-diaminocyclohexane. Electron withdrawing substituents (-Br, -NO₂) increased the reaction rate, while electron donating substituents (-CH₃, -OCH₃) led to a decrease (**Figures 1-4**). A positive ρ value indicates the S_N2 mechanism or an addition-elimination mechanism. The ρ values for the reaction of N-(p-substituted-arylsulfonyl) phthalimides in acetonitrile with t-butylamine, diethylamine, cyclohexylamine, and trans-1,2-diaminocyclohexane were 1.18, 1.12, 1.05 and 1.14 respectively. A similar behavior was observed for the alkaline hydrolysis of sulfonimidic esters and reactions of sulfinylphthalimides with several nucleophiles [7.8].



Scheme 1. N-(p-Substitued-arylsulfonyl)phthalimides.



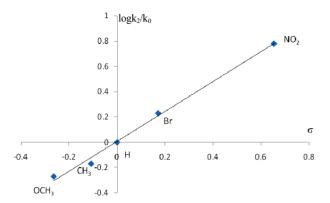


Figure 1. Hammett Plots of $logk_2/k_0$ versus σ for the reactions of 1a-e with t-butylamine at 30.0°C ± 0.1°C in acetonitrile.

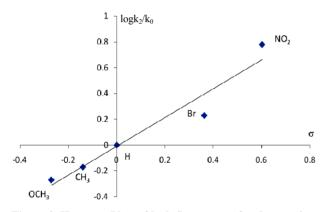


Figure 2. Hammett Plots of logk₂/k₀ versus σ for the reactions of 1a-e with diethylamine at 30.0°C ± 0.1°C in acetonitrile.

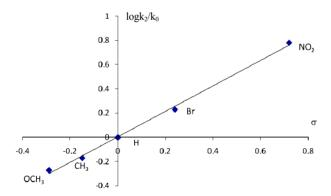


Figure 3. Hammett Plots of $logk_2/k_0$ versus σ for the reactions of 1a-e with cyclohexylamine at 30.0°C ± 0.1°C in acetonitrile.

The activation entropy was also studied, and negative ΔS^{\neq} values were obtained. The ΔS^{\neq} values for the reaction of N-(phenylsulfonyl)phthalimides in acetonitrile with t-butylamine, diethylamine, cyclohexylamine, and trans-1,2-diaminocyclohexane were -148.94, -106.55, -132.02 and -48.78 J/mol·K respectively. The negative ΔS^{\neq} values indicate that the reaction followed the S_N2 mechanism or an addition-elimination mechanism. Similar

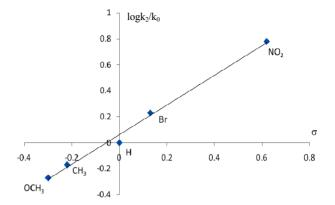


Figure 4. Hammett Plots of $logk_2/k_0$ versus σ for the reactions of 1a-e with trans-1,2-diaminocyclohexane at 30.0°C ± 0.1°C in acetonitrile.

behavior was observed for the aminolysis of 1-tosyl-3-methyl imidazolium chloride as well [9]. Arrhenius parameters for the reaction of N-(phenylsulfonyl)phth- alimides in acetonitrile with t-butylamine, diethylamine, cyclohexylamine, and trans-1,2-diaminocyclohexane are shown in **Table 1**.

Second order kinetics, showing dependence both on the nucleophile and on the substrate, are widely observed in nucleophilic substitutions [10]. It was also observed that the reactions with cyclohexylamine, and trans-1,2-dia-minocyclohexane nucleophiles took place much faster than those with t-butylamine and diethylamine nucleophiles as shown in **Table 2**.

In the light of the overall evidence, we propose that the substitution reactions of a series of N-(p-substitut ed-arylsulfonyl)phthalimides with t-butylamine, diethylamine, cyclohexylamine and trans-1,2-diaminocyclohexane occur with S_N2 mechanism or an addition-elimination mechanism, as shown in **Schemes 2** and **3** respectively.

3. Experimental

3.1. Materials and Methods

N-(p-Substituted-arylsulfonyl)phthalimides **1a-e** were prepared from the corresponding p-substituted-arylsulfonyl

Table 1. Activation parameters for the reaction of N-(phenylsulfonyl) phthalimide in acetonitrile with t-butylamine, diethylamine, cyclohexylamine, and trans-1,2-diaminocyclohexane.

Nucleophile	∆H [≠] (kJ/mol)	$\Delta S^{\neq}(\mathbf{J/mol}\cdot\mathbf{K})$	R^2
t-Butylamine	29.75	-148.94	0.9981
Diethylamine	39.60	-106.55	0.9978
Cyclohexylamine	20.66	-132.02	0.9928
trans-1,2-Diaminocyclohexane	46.18	-48.78	0.9829

Table 2. Values of k_2 (M⁻¹s⁻¹) for the substitution of N-(*p*-substitutedarylsulfonyl) phthalimides with nucleophiles at 30.0°C ± 0.1°C in acetonitrile.

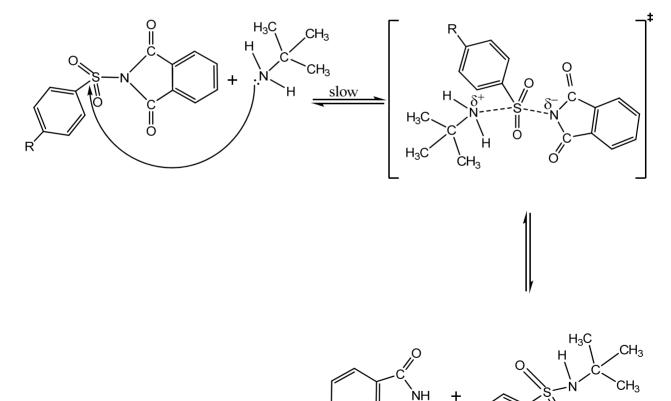
Nucleophile	Substituent	$k_2 (M^{-1}s^{-1})$
t-Butylamine	1 a	0.47
	1b	0.68
	1c	0.87
	1d	1.29
	1e	3.91
Diethylamine	1 a	1.41
	1b	1.91
	1c	2.63
	1d	6.06
	1e	10.51
Cyclohexylamine	1a	108.63
	1b	147.78
	1c	210.64
	1d	363.74
	1e	1093.56
	1 a	102.07
	1b	123.40
trans-1,2-Diaminocyclohexane	1c	204.84
· ·	1d	276.86
	1e	856.09

chlorides with potassium phthalimides in acetonitrile as described by Heller [1]. All melting points were determined using an electrothermal digital melting point apparatus.

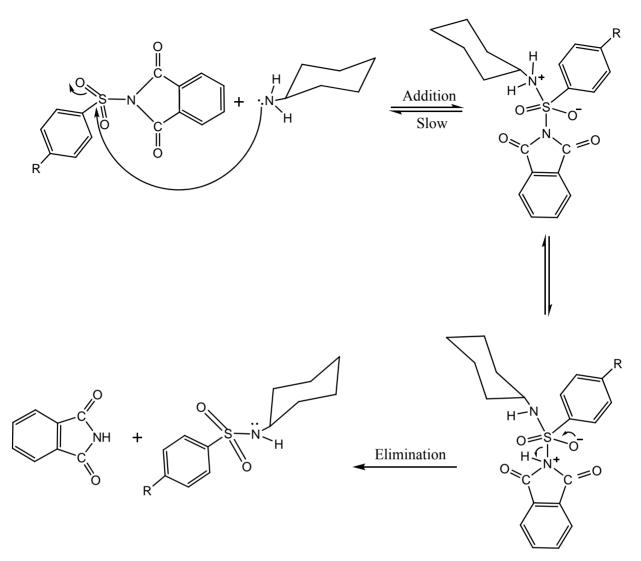
1a: m.p. 218° C - 219° C (Lit.¹¹ 218° C - 219° C). ¹H NMR (400 MHz, DMSO-d₆): δ 7.90 - 8.10 (d, 2H), 7.80 - 8.00 (s, 2H), 7.1 - 7.3 (d, 2H), 3.8 (s, 3H); ¹³C NMR (400 MHz, DMSO-d₆): δ 164.61, 163.43, 136.27, 131.04, 130.92, 129.65, 124.70, 115.19, 56.40; IR (ATR, cm⁻¹) 3067, 1739, 1593 - 1417, 1252 - 975, 1165, 1143, 1089, 866 - 663, 663.

1b: m.p. 240°C - 241°C (Lit.¹ 239°C - 240°C). ¹H NMR (200 MHz, DMSO-d₆): δ 8.40 - 7.60 (d, 4H), 7.50 - 7.00 (dd, J = 7.6 Hz, 4H), 2.34 (s, 3H); ¹³C NMR (200 MHz, DMSO-d₆): δ 146.04, 135.43, 134.29, 130.97, 129.92, 128.44, 124.54, 123.59, 21.30; IR (KBr disk, cm⁻¹) 3066, 2988, 1747, 1593 - 1466, 1256 - 965, 1178, 1088, 865 - 632, 657.

1c: m.p. 202°C - 203°C (Lit.¹ 202.5°C - 203.5°C). ¹H NMR (200 MHz, DMSO-d₆): δ 8.09 - 8.07 (d, 2H), 8.07 - 8.02 (dd, J = 3.4 Hz, 2H), 7.94 - 7.90 (d, 2H), 7.77 -7.73 (d, 2H), 7.70 - 7.60 (d, 1H); ¹³C NMR (200 MHz, DMSO-d₆): δ 162.60, 137.94, 135.82, 134.90, 130.54, 129.53, 127.75, 124.28; IR (KBr disk, cm⁻¹) 3069, 1748, 1604 - 1448, 1255 - 999, 1138, 1087, 864 - 682, 682.



Scheme 2. S_N2 mechanism for N-(*p*-Substitued-arylsulfonyl)phthalimides with t-butylamine.



Scheme 3. An addition-elimination mechanism for N-(p-Substitued-arylsulfonyl)phthalimides with cyclohexylamine.

1d: m.p. 249°C - 250°C (Lit.¹ 247°C - 248°C). ¹H NMR (200 MHz, DMSO-d₆): δ 8.00 - 7.80 (d, 2H), 7.70 - 7.50 (dd, J = 4.0 Hz, 2H), 7.50 - 7.30 (dd, J = 4.2 Hz, 2H); ¹³C NMR (200 MHz, DMSO-d₆): δ 167.34, 135.97, 131.96, 131.84, 130.59, 129.52, 129.43, 127.40; IR (KBr disk, cm⁻¹) 3101, 1752, 1608 - 1466, 1258 - 969, 1140, 1086, 864 - 669, 707, 600.

1e: m.p. 239°C - 240°C (Lit.¹² 238°C - 240°C) ¹H NMR (400 MHz, DMSO-d₆): δ 8.40 - 8.60 (d, 2H), 8.20 - 8.40 (d, 2H), 7.80 - 8.10 (dd, J = 4.8 Hz, 4H), ¹³C NMR (400 MHz, DMSO-d₆): δ 163.13, 151.41, 143.23, 136.35, 131.24, 130.34, 125.19, 124.85; IR (ATR, cm⁻¹) 3107, 1754, 1602 -1466, 1528, 1252 - 964, 1138, 1084, 854 - 690, 602.

3.2. Kinetic Studies

The rates of substitution reactions of N-(p-substituted-

arylsulfonyl)phthalimides were followed spectrophotometrically using a GBC Cintra 20 Model UV-VIS spectrophotometer with a thermostatted cell compartment ($\pm 0.05^{\circ}$ C). Values of k_1 were calculated from the standard equation using a least-squares procedure. All kinetic mea- surements were duplicated, and the average deviation from the mean was <3%. Second-order rate constants (k_2) were calculated from the slope of the plots of pseudo-first-order rate constants versus nucleophile concentrations (at least three different concentrations).

$$k_2 = \frac{kT}{h} \exp \frac{\Delta H^{\neq}}{RT} \exp \frac{\Delta S^{\neq}}{R}$$
(1)

where k, is Boltzman's constant, h, Planck's constant and the other symbols have their usual meanings. Expressing Equation (1) in logarithmic form, Equation (2) is obtained. From a plot of Ink_2 versus 1/T, ΔS^{\neq} and ΔH^{\neq} can 206

be obtained from the intercept and slope respectively.

$$\ln k_2 = \frac{kT}{h} - \frac{\Delta H^{\neq}}{RT} + \frac{\Delta S^{\neq}}{R}$$
(2)

3.3. Product Analysis

N-t-Butyltoluenesulfonamide was prepared from t-butylamine with p-toluenesulfonyl chloride and cupric oxide in acetonitrile at room temperature [13]. m.p. $112^{\circ}C$ - $113^{\circ}C$ [14].

Analysis of the products was also determined by comparing the UV spectrum obtained after completion of the kinetic experiment with the spectrum of the expected products at the same concentration and under the same conditions. Thus, for the reaction of N-(p-toluenesulfonyl)phthalimide with t-butylamine, the UV spectrum recorded at the end of the reaction was identical with that of a 1:1 mixture of phthalimide and N-t-butyltoluenesulfonamide.

4. Acknowledgements

We would like to thank Ondokuz Mayis University (Grant No. 1904.09.007) for its financial support to our study.

5. References

- M. S. Heller, "Synthesis of N-Alkyl- and N-Arylsulfonylphthalimides from Potassium Phthalimide and Sulfonyl Chlorides," *Journal of Chemical & Engineering Data*, Vol. 15, No. 2, 1970, pp. 351-352. doi:10.1021/je60045a007
- [2] T. W. Evans and W. M. Dehn, "The Reaction of Phthalyl Chloride With Amides," *Journal of the American Chemical Society*, Vol. 51, No. 12, 1929, pp. 3651-3652. <u>doi:10.1021/ja01387a027</u>
- [3] T. W. Evans and W. M. Dehn, "Aryl Sulfone Derivatives of Dibasic Acids," *Journal of the American Chemical Society*, Vol. 52, No. 6, 1930, pp. 2531-2533. doi:10.1021/ja01369a055
- [4] R. B. Scott Jr. and R. E. Lutz, "A Study of Aliphatic Sulfonyl Compounds," *Journal of Organic Chemistry*, Vol. 19, No. 5, 1954, pp. 830-839.

doi:10.1021/jo01370a023

- [5] G. H. L. Nefkens, G. I. Tesser and R. J. F. Nivard, "A Simple Preparation of Phthaloyl Amino Acids via a Mild Phthaloylation," *Recueil des Travaux Chimiques des Pays-Bas*, Vol. 79, No. 7, 1960, pp. 688-698. doi:10.1002/recl.19600790705
- [6] H. Kutuk and S. Ozturk, "A Kinetic Study of Acid-Catalyzed Hydrolysis of Some Arylsulfonyl Phthalimides," *Phosphorus, Sulfur, and Silicon and the Related Elements*, Vol. 184, No. 2, 2009, pp. 332-340. doi:10.1080/10426500802119655
- [7] H. Kutuk and J. G. Tillett, "Solvent Effects on The Alkaline Hydrolyses of 4-Nitrophenyl N-Aroyl-Areneiminosulfonates," *Phosphorus, Sulfur, and Silicon and the Related Elements*, Vol. 176, No. 1, 2001, pp. 95-109. doi:10.1080/10426500108055106
- [8] Y. S. Bozkurt and H. Kutuk, "The Synthesis of Sulfinylphthalimides and Their Reactions With Some Nucleophiles in Dioxane," *Phosphorus, Sulfur, and Silicon and the Related Elements*, Vol. 186, 2011, pp. 2250-2257.
- [9] P. Monjoint and M. F. Ruasse, "Nucleophilic Substituon at Sulfonyl Sulfur Atom: Aminolysis of 1-Tosyl-3-Methyl Imidazolium Chloride in Aqueous Medium," *Tetrahedron Letters*, Vol. 25, No. 30, 1984, pp. 3183-3186. doi:10.1016/S0040-4039(01)91003-2
- [10] R. A. Y. Jones, "Physical and Mechanistic Organic Chemistry," Cambridge University Press, Cambridge, 1984, pp. 141-143.
- [11] J. W. Clader, et al., "Inhibitors of Platelet-Derived Growth Factor," US Patent No. 5238950, 1993.
- [12] V. Bojinov and B. Aneta, "Synthesis of New Flame Retardable Sulphonimides in Phase Transfer Catalysis Conditions," *Acta Chimica Academiae Scientiarum Hun*garicae, Vol. 129, 1992, pp. 357-363.
- [13] G. A. Mersham and V. D. Patil, "A Simple and Efficient Method for Sulfonylation of Amines, Alcohols and Phenols with Cupric Oxide under Mild Conditions," *Tetrahedron Letters*, Vol. 50, No. 10, 2009, pp. 1117-1121. doi:10.1016/j.tetlet.2008.12.085
- [14] P. J. DeChristopher, J. P. Adamek, G. D. Lyon, S. A. Klein and R. J. Baumgarten, "Simple Deaminations. V. Preparation and Some Properties of N-Alkyl-N,N-Disulfonimides," *Journal of Organic Chemistry*, Vol. 39, No. 24, 1974, pp. 3525-3532. <u>doi:10.1021/j000938a017</u>