

The Ionic and Electron Stream Acceleration

Alexander S. Chikhachev

Federal State Unitary Enterprise "All-Russian Electrotechnical Institute named after V.I. Lenin" (VEI), State Science Center Russian Federation, Moscow, Russia E-mail: churchev@mail.ru Received October 7, 2011; revised November 11, 2011; accepted November 29, 2011

Abstract

The work deals with the steady flows of ions and electrons coinciding in quantity and direction. The onedimensional problem considers the cold ions and electrons characterized by the isentropic state. The area was defined in which the speed of ions exceeds the ion-acoustic speed. The problem may be of interest for the creation of accelerators in which the charged particles have to leave the accelerator in pairs excluding the possibility of charge accumulation in the accelerator.

Keywords: Isentropic State, Ions Flow, Electrons Flow, Ion-Acoustic Speed

1. Introduction

The solution of the fundamental problems of plasma dynamics is of interest to energy efficient thrusters and analysis of states of the plasma that forms around the spacecraft. analysis of states of the plasma that forms around the spacecraft.

In Specifically, should create an conditions in which there is no charge accumulation on the spacecraft. Is commonly used "cathode-compensator" (see [1]).

The problem also is the appearance of "sound singularity" in the thruster (see [2-4]), which appears with using the quasi-neutral approach, but in [5] it is shown that the singularity appears due to an inadequate description of the system.

In the work [6] the acceleration of heavy ions with the counter flows of ions and electrons was explored, moreover the electrons were characterized by the isotherm equation of condition $P = n_e T_e$, where P is pressure, T_e is the temperature of electrons, n_e - electron density. The present work deals with the states with electrons characterized by the isentropic equation of condition considering that the flows of particles coincide in quantity and direction. It will be shown that the ions flow rate continuously passes through the value corresponding to ion-sound barrier.

The electrons are considered to be the monatomic ideal gas which is described by the equation of condition:

$$P = Cn_e^{\gamma} \tag{1}$$

where γ is an adiabatic index. For the monatomic gas

 $\gamma = 5/3$. It is suitable to represent the constant C as: $C = T_0 \frac{\gamma - 1}{\gamma} \frac{1}{n_0^{\gamma - 1}}$, here T_0 is a constant of the energy dimension (temperature), n_0 is the initial electron density.

2. Equations

The one-dimensional hydrodynamic equation of the electron motion is as follows:

$$m\upsilon_e \frac{d\upsilon_e}{dz} = -e \frac{d\Phi}{dz} - \frac{1}{n_e} \frac{dP}{dz}$$
(2)

where v_e is the speed of electrons, Φ - the potential, e, m - the electron charge and mass, z - the axial coordinate.

This equation can be integrated:

$$\frac{m\nu_e^2}{2} + e\Phi + T_0 \left[\left(\frac{n_e}{n_0} \right)^{\gamma - 1} - \kappa \right] = 0$$
 (3)

The Equation (3) is modified Bernoulli equation describing the equilibrium of the fluid in an external field (see [7]).

In (3) the quantity κT_0 is the integration constant.

The ions are described by means of the relation:

$$M\frac{\upsilon_i^2}{2} = e\Phi + M\frac{\upsilon_{in}^2}{2}$$
(4)

where v_i - the velocity, v_{in} - the initial velocity of the

Copyright © 2011 SciRes.

ion flow, M- the ion mass.

Let us introduce the parameter $n_1 = \Gamma \sqrt{\frac{m}{T_0}}$, where

 $\Gamma~$ is the stream of particles. Let us denote

 $y = \frac{n_e}{n_1}$, $y_0 = \frac{n_0}{n_1}$. It is suitable to introduce the dimen-

sionless length: $x = \frac{z}{\lambda}, \lambda = \frac{T_0}{4\pi e^2 n_1}$.

From the Poisson equation: $\frac{d^2 \Phi}{dx^2} = 4\pi e \left(n_e - n_i \right) (n_i)$

- the ion density) using (3) and (4) ($v_{in} = 0$), the equality of the ion and electron streams, we shall get:

$$\frac{e}{T_0} \frac{d^2 \Phi}{dx^2} = y - \sqrt{\frac{M}{2m}} \frac{1}{\sqrt{\kappa - \left(\frac{y}{y_0}\right)^{\gamma - 1} - \frac{1}{2y^2}}}$$
(5)

Substituting $\frac{e\Phi}{T_0}$ from (3) we shall get the equality:

$$\frac{\mathrm{d}}{\mathrm{d}x}\left[y'\left(\frac{1}{y^3} - \frac{\gamma - 1}{y_0}\left(\frac{y}{y_0}\right)^{\gamma - 2}\right)\right]$$
$$= y - \sqrt{\frac{M}{2m}} \frac{1}{\sqrt{\kappa - \left(\frac{y}{y_0}\right)^{\gamma - 1} - \frac{1}{2y^2}}}$$
(6)

The Equation (6) has the integral:

$$\begin{bmatrix} y'\left(\frac{1}{y^3} - \frac{\gamma - 1}{y_0}\left(\frac{y}{y_0}\right)^{\gamma-2}\right) \end{bmatrix}^2$$
$$= C_0 - \left(\frac{1}{y} + \frac{\gamma - 1}{\gamma}\left(\frac{y}{y_0}\right)^{\gamma}\right) - \sqrt{\frac{2M}{m}}\sqrt{\kappa - \left(\frac{y}{y_0}\right)^{\gamma-1} - \frac{1}{2y^2}}$$
(7)

Hereinafter we will solve the equation (7) in view of $\gamma = 5/3$, $y_0 = 10$, $\kappa = 1$ as well as assuming that $\sqrt{\frac{2M}{m}} \approx 697$, *i.e.* we will consider the plasma of the

singly-ionized xenon.

3. The Solve of the Equations

Let us explore the behavior of the second member of the Equation (7) with these parameter values. Figure 1 shows the behavior of the function F(y):

$$F(y) = \left(\frac{1}{y} + \frac{\gamma - 1}{\gamma} \left(\frac{y}{y_0}\right)^{\gamma}\right) + \sqrt{\frac{2M}{m}} \sqrt{\kappa - \left(\frac{y}{y_0}\right)^{\gamma - 1} - \frac{1}{2y^2}}$$

It can be seen from this figure that the Equation (7) has meaning for all the values of y, if $C_0 \ge 500$. Figure 2 shows the solution of the Equation (7) with $C_0 = 500$ and with the initial value $y_0 = 9.923$. It was considered that y' < 0, meanwhile the electron density decreases with the rise of x, the pressure gradient accelerates the electrons in the same direction with the electric field accelerating the ions. The pressure gradient value is sufficient for the deceleration force excess on the part of the electric field.

According to the equation of the ideal gas condition, the temperature of the electron stream is the function of the axial coordinate:

$$T_{e}(x) = T_{0} \frac{\gamma - 1}{\gamma} \left(\frac{y(x)}{y_{0}}\right)^{\gamma - 1}$$

The ion flow velocity is defined by means of the expression:

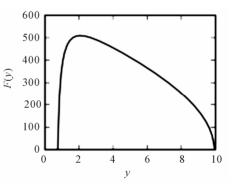


Figure 1. Graph of the function F(y), which describe the right-hand side of Equation (7).

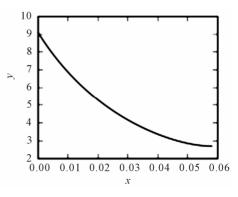


Figure 2. The solution of Equation (7).

$$\upsilon_{i}(x) = \sqrt{\frac{2T_{0}}{M}} \sqrt{1 - \left(\frac{y(x)}{y_{0}}\right)^{2/3} - \frac{1}{2y^{2}(x)}}$$

For the comparison of the ion-acoustic speed

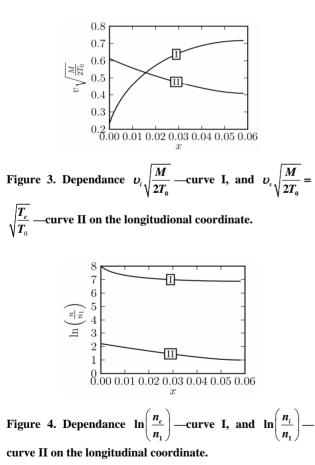
 $(v_s = \sqrt{\frac{2T_e}{M}})$ with the ion flow velocity the **Figure 3**

shows the dependance $v_i(x)\sqrt{\frac{M}{2T_0}}$ and

 $v_s \sqrt{\frac{M}{2T_0}} = \sqrt{\frac{T_e}{T_0}}$ on the longitudional coordinate.

The ion flow velocity increases and starts ranking over the value of the ion-acoustic speed even at small values of x.

Let us calculate the density of the electron and ion charges in the acceleration gap. These values are shown in **Figure 4** in logarithmic scale as the functions of the axial coordinate.



It can be seen from **Figure 4** that the ion density in the acceleration gap (curve II) significantly exceeds the electron density (curve I). The electron density decrease has to be large in order to create the acceleration force exceeding the deceleration force on the part of the electric field which accelerates the ions.

It should be mentioned that in the considered values range of the axial coordinate the coefficient of y' does not go to zero. The range related to the zero crossing of this coefficient needs the further exploration. Furthermore, the higher values the coefficient κ has (*i.e.* $\kappa > 1$), the greater effect of the ion acceleration can be achieved.

Thus, the present work shows that basically it is theoretically possible to achieve the simultaneous electron and ion acceleration with the streams of particles with the opposite charges which coincide in the quantity and the direction. This circumstance is quite significant for the electrojet engines creation—the particles with the opposite charges leave the device in pairs which enables to avoid the charge accumulation in the accelerator.

4. References

- A. N. Ermilov and Yu. A. Kovalenko, et al, "Experimental Investigations of a Breadboard Model of Hall Thruster," *High Temperature*, Vol. 46, No. 4, 2008, pp. 535-541. doi:10.1134/S0018151X08040147
- [2] J. Ashkenasy, A. Fruchtman, Y. Raitses and N. Fish, "Modelling the Behaviour of a Hall Current Plasma Accelerator," *Plasma Physics and Controlled Fusion*, Vol. 41, No. 3A, 1999, pp. A357-A364. doi:10.1088/0741-3335/41/3A/029
- [3] E. Ahedo, J. M. Gallardo and M. Martines-Sanches, "Model of the Plasma Discharge in a Hall Thruster with Heat Conduction," *Physics of Plasmas*, Vol. 9, No. 9 2002, pp. 4061-4070. doi:10.1063/1.1499496
- [4] T. M. Sapronova, A. S. Chikhachev, "An Acoustic Singularity of a Plasma Flow in a Hall Accelerator (Thruster)," *Journal of Comunications Technology and Electronics*, Vol. 55, No. 3, 2010, pp. 347-351. doi:10.1134/S1064226910030150
- [5] T. V. Chernyshev, A. S. Chikhachev and A. N. Shramov, "Modelling of Dynamic of Particles in Thruster," *Applied Physics*, No. 4, 2010, pp. 64-68.
- [6] Yu. A. Kovalenko, T. V. Chernyshev and A. S. Chikhachev, "Acceleration of the Heavy Ions, When Ion and Electron Fluxes Are Equal," Izvestiya RAN, Energetics Series, No. 4, 2011, pp. 24-28.
- [7] L. D. Landau, E. M. Lifshits, "Teoreticheskaya Fizika," Gidrodinamika, Moscow, 1986.