

Effect of Slow Cooling in Reducing Pore Size in a Sintered Powder Metallurgical 6061 Aluminium Alloy

S. Solay Anand^{1*}, B. Mohan², T. R. Parthasarathy³

¹Department of Mechanical Engineering, Adhiparasakthi Engineering College, Melmaruvathur, Tamil Nadu, India; ²Department of Production Technology, MIT Campus, Anna University, Chennai, India; ³Metallurgist, MetMech Engineers, Chennai, India. Email: ssrajsolayanand@yahoo.in, mohan@mitindia.edu, metmech2005@yahoo.co.in

Received December 15th, 2010; revised January 24th, 2011; accepted May 25th, 2011.

ABSTRACT

The usage of powder metallurgy aluminium compacts in lieu of ferrous components in automotives helps to lower vehicle weight. The major drawback in the commercially available press sintered aluminium alloy is porosity which is mainly dependent on the powder metallurgical process parameters such as compaction pressure, sintering temperature and cooling rate after sintering. In this paper the effect of particle size and furnace controlled cooling after sintering on porosity level and micro hardness of an elemental 6061 aluminium alloy has been investigated. Aluminium particle sizes of 20 µm and 150 µm were used. The elemental 6061 aluminium alloy powders are warm compacted at 175 MPa. After sintering for about one hour at 600°C, the aluminium compacts were furnace cooled at the rate of 1°C/min to different temperatures of 500°C, 400°C, 300°C and 200°C. When the cooling temperature after sintering inside the furnace is effected at various temperatures from 600°C to 200°C, for a precipitate hardened aluminium compacts with aluminium particle size of 20 µm, the porosity level reduced by 26% and that for aluminium particle size of 150 µm, the porosity level reduced by 23%. Marked improvement in micro hardness value is also observed correspondingly.

Keywords: Powder Metallurgy, Particle Size, Cooling Rate, Precipitation Hardening, Porosity

1. Introduction

Due to revolution in automobile industry towards light weight metals, there is a particular interest in aluminium matrix composites [1,2], especially through powder metallurgy (P/M), as it is a means by which complex, net shape light weight components can be produced cost effectively [3]. The main drawback in P/M components is porosity. Sintered materials are typically characterized by residual porosity after sintering, which is quite detrimental to the mechanical properties of these materials [4, 5]. The nature of porosity can be controlled by several processing variables such as compaction pressure, sintering temperature and time, alloying additions and particle size of initial powders [4]. In particular, the fraction, size, distribution and morphology of the porosity have a profound impact on mechanical behavior of P/M components [5-8]. Porosity in sintered alloys are mainly due to 1) primary pores carried over from green state and arising from the removal of the lubricant wax which are

not entirely eliminated by shrinkage phenomena; 2) secondary pores generated by the diffusion of alloying elements into the major phase, leaving residual porosity located at the sites of the original alloy particles; 3) bubbles generated by the vaporization of a volatile phase [9]. In the early works [10,11] on various aluminium alloy powder compacts it is clearly shown that the progression of sintering and the final porosity in the system is also dependant on the process variables such as additive particle size, heating rate and the final sintering temperature.

Current commercial aluminium powder metallurgy alloys are based on the wrought 6xxx series (Al-Mg-Si) and 2xxx series (Al-Cu-Mg) of alloys, where as little research has been conducted using elemental powders. This work was therefore undertaken to ascertain whether the data on porosity level of artificial hardened elemental 6061aluminium P/M alloy has any adverse effect on furnace controlled cooling from sintering temperature after sintering. During furnace controlled cooling from sintering temperature, the levels of porosity along with density and micro hardness were also examined for two different particle size of aluminium powders.

2. Experimental Methods

The composition of the elemental 6061Al alloy considered for this experimental study is shown in **Table 1**. Two different particle sizes of aluminium powders of $20\mu m$ and $150\mu m$ are selected for this study. Aluminium powders of irregular shapes are produced by atomization process as received from Metal Powder Company. SEM images of aluminium powders used are shown in **Figure 1**.

Utmost care has been taken in order to maintain uniformity in alloy composition for all compacts. The schematic of the powder metallurgical process is shown in Figure 2. For 500 grams of aluminium powder, each alloy powder of the 6061 alloy composition is weighed to an accuracy of three decimals of a gram, with the help of microbalance. Each alloying element was mixed with aluminium powder in an electric mixer running at 50 rpm for 10min. According to density calculations for 6061 aluminium alloy used, 96.15grams of blend is taken for each compact of size $70 \times 50 \times 10 \text{ mm}^3$. The blend prepared is poured out in a rectangular die of size $70 \times 50 \times$ 30 mm³ and warm compacted at 175 MPa in a uniaxial hydraulic press of 100 Tonnes capacity. The die and plunger temperature is maintained at 150°C and 170°C respectively. Paraffin wax is used as die wall lubricant for each compact. The green compacts obtained are dewaxed at 300°C for about 20min. and sintered at 600°C in a high purity nitrogen atmosphere (dew point $< -60^{\circ}$ C) for one hour. Nitrogen gas is passed at the rate of 3 lit/min. After sintering, the sintered compacts are cooled

inside the furnace at a rate of 1°C/min and taken out at various temperatures of 600°C, 500°C, 400°C, 300°C, 200°C and air cooled. The sintered compacts were solution heat treated (SHT) at 530°C for 90 min, water quenched and precipitate hardened (artificial aging) at 170°C for 6 hrs.

Aluminium compacts were tested for Vickers micro hardness by using Wilson's micro hardness tester at 0.5 kgf load. Percentage of volume porosity is found out at various regions according to ASTM B276 standards by using dewinter Material plus software coupled online with optical microscope of 1000X magnification. Density measurements were done according to ASTM standard B328.

3. Results and Discussion

The effects of furnace cooling temperature after sintering of 6061 aluminium compacts with aluminium particle size of 20 μ m and 150 μ m on porosity, density and micro hardness have been discussed below.

3.1. Porosity

Figures 3 and 4 show microstructure of a precipitate hardened 6061 aluminium compact with aluminium particle size of 20 μ m and 150 μ m, for a furnace cooled temperature of 600°C, 500°C, 400°C, 300°C and 200°C after sintering. From these microstructures it is observed that the pore size get reduced as furnace cooled temperature after sintering reduces from 600°C to 200°C irrespective of the aluminium particle size used. It is also observed that the size of the phases formed during sintering alsogets reduced, as the furnace controlled cooling

Material	Mg	Si	Cu	Fe	Zn	Sn	Mn	Al
Composition in wt.%	1.2	0.6	0.3	0.7	0.25	0.3	0.3	96.75

Table 1. Composition of 6061 Aluminium alloy used in the present work.




Figure 1. SEM images of aluminium powders of particle size (a) 20 µm and (b) 150 µm.

Effect of Slow Cooling in Reducing Pore Size in a Sintered Powder Metallurgical 6061 Aluminium Alloy

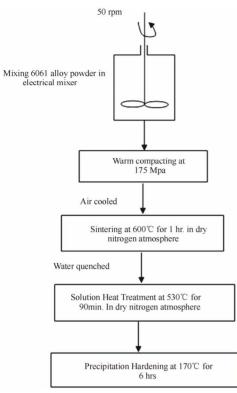





Figure 2. Schematics of Specimen preparation.







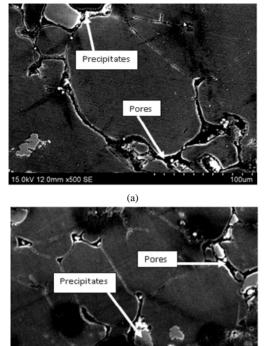
(e)

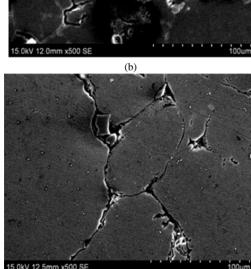
Figure 3. SEM images of 6061 precipitate hardened aluminium compact with aluminium particle size of 20 μ m, at a fumace cooled temperature of (a) 600°C, (b) 500°C, (c) 400°C, (d) 300°C and (e) 200°C.

after sintering is effected from 600° C to 200° C which is mainly due to the precipitation of these phases in to the aluminium matrix.

Furthermore these phases get dispersed into the aluminium matrix during solution heat treatment followed by precipitation hardening. **Figure 5** shows the EDAX at aluminium matrix of sintered 6061 aluminium compact, from which it is observed that the phases formed are composed of silicon, magnesium copper and traces of tin-


872





(c)

(d)



(e) Figure 4. SEM image of 6061 precipitate aluminium compact with aluminium particle size of 150 μ m, at a fumace cooled temperature of (a) 600°C, (b) 500°C,(c) 400°C,(d) 300°C and (e) 200°C.

and zinc. Form this it is speculated that the phases mainly formed are Mg_2Si , Al-Si, Al₂Cu and Mg_2Zn [12].

Figure 6 and Figure 7 shows the optical microstructure of precipitation hardened 6061 aluminium compact with an aluminium particle size of 20 μ m and 150 μ m, furnace cooled after sintering at 600°C and 200°C. The phases of Mg₂Si particles (which are dark and tiny) which are dispersed inside the grain boundaries are visible in the microstructure shown in Figure 6. The finer particles of Mg₂Si (dispersed inside the aluminum grains as visible in Figure 7) are due to precipitation after solutionising.

Very low AlSi eutectics could be seen as the silicon has combined with Magnesium to form Mg_2Si . In comparison with cooling from 600°C after sintering, more effective fusion of the grains were observed at different fields, as the cooling is effected from 200°C after sintering. Due to the precipitation of these phases during the slow furnace controlled cooling at 200°C the grain size of the aluminium particle increased.

Figure 8 show the gain size measurement of precipitate hardened 6061 aluminium compact with aluminium particle size of 150 μ m, at a furnace cooled temperature of 600°C and 200°C after sintering, by using dewinter software. The grain size of the aluminium matrix measured optically(curved line length along grain boundary **Figure 8**), seem to be changed as the cooling is effected upto 200°C. Higher grain size for a furnace cooled temperature of 200°C indicates continous grain growth which in turn leading to decrease in pore size. The porosity level as measured according to ASTM B276 by the dewinter material plus software for aluminium compacts furnace cooled at various temperature with aluminium particle size of 20 μ m and 150 μ m, after sintering, solution heat treatment and precipitate hardened

Copyright © 2011 SciRes.

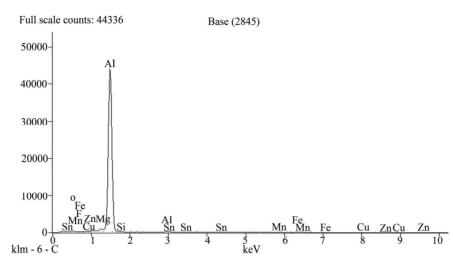


Figure 5. EDAX of the sintered 6061 aluminium compact showing the various compositions present in the phases formed.




Figure 6. Optical microstructure of precipitation hardened 6061 aluminium compact with aluminium grain size of 20 µm at a furnace cooled temperature of (a) 600°C and (b) 200°C after sintering , at a magnification of 500 X.

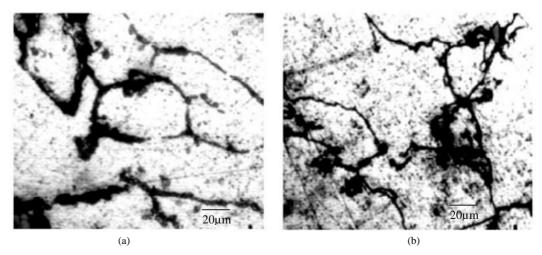


Figure 7. Optical microstructure of precipitation hardened 6061 aluminium compact with aluminium grain size of 150 μ m at a furnace cooled temperature of (a) 600°C and (b) 200°C after sintering , at a magnification of 500 X.




Figure 8. Grain Size measurement for precipitate hardened6061 aluminium compact with aluminium grain size of 150 µm, a furnace cooled temperature of (a) 600°C and (b) 200°C after sintering.

is shown in Figure 9. For a precipitate hardened 6061 aluminium compact furnace cooled after sintering at 200°C with aluminium particle size 20 µm the porosity level is apparently equal to 6.14 vol% and that for an aluminium particle size of 150 µm the porosity level is apparently equal to 7.82 vol%. This variation in porosity level for the various aluminium particle size used may be related to compressibility [13], which is good for finer aluminium particle size of 20 µm when compared with aluminium particle size of 150 µm. Similar results of reduced porosity level during slow cooling have been reported, in the work by Kent et al., [14], on age hardening of sintered Al-Cu-Mg-Si-Sn alloy systems. Precipitation induced densification due to furnace controlled cooling after sintering observed here, is also similar to that of the work reported by Lumley et al., [9], on precipitation induced densification due to increase in copper content in a sintered Al-Zn-Mg-Cu alloy.

3.2. Density

The density of the sintered, solution heat treated and artificial hardened specimens are measured according to ASTM B238 standards. The various density values measured are shown in **Figure 10**.

The increase in density for precipitate hardened compacts is mainly due to the precipitation of various phases formed during sintering, into the aluminium matrix during solution heat treatment and artificial hardening process, which further leads to increased aluminium grain size as discussed earlier. The result obtained is similar to that of the precipitation induced densification due to increase in copper content in a sintered Al-Zn-Mg-Cu alloy, reported by Lumely *et al.*, [9]. Maximum density value obtained for precipitation hardened aluminium compacts are 2.62 g·cm⁻³ and 2.59 g·cm⁻³ for an aluminium particle size of 20 μ m and 150 μ m respectively. The observed density values are lower as that reported by Showaiter *et al*, [15] on their work on "Compaction, sintering and mechanical properties of elemental 6061 Al powder with and without sintering aids" may be due to the decrease in compaction pressure.

3.3. Micro Hardness

Variations in micro hardness for various furnace cooled temperature after sintering for 6061 aluminium compacts with aluminium particle size of 20 µm and 150 µm are shown in Figure 11. Irrespective of particle size, the densification of aluminium grains taken place during furnace controlled cooling up to 200°C, has proved enhanced hardness. The ability to measure micro hardness increases within the grain improved, without interception of the pores which retards hardness measurement. It is presumed that the dissolution of alloy powders taken place in aluminium solid solution. The slow cooling enhances the grain growth, which could be seen and measured through the microscope. The measurement of micro hardness clearly showed the enhanced hardness at 200°C. It is evident that increase in density as the cooling is effected from 200°C after sintering, increases the hardness for a given matrix. Irrespective of aluminium particle size, the hardness value increases for 6061 aluminium compacts sintered, solution heat treated and precipitate hardened, as the furnace cooled temperature after sintering decreases to 200°C. For precipitate hardened 6061 aluminium compact furnace cooled at 200°C, the micro hardness reaches a value of ~57HV_{0.5} for aluminium particle size of 20 μ m and ~ 46HV_{0.5} for aluminium particle size of 150 µm. The increase in hardness value on

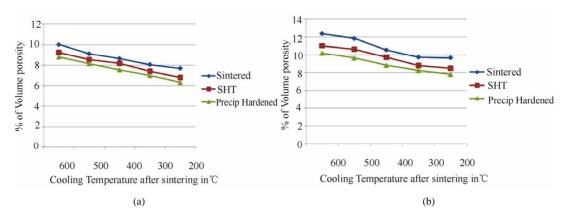


Figure 9. Porosity level of a aintered, solution heat treated and precipitate hardened 6061 aluminium compacts for various fumace controlled temperatures after sintering for an aluminium partocle size of (a) 20 µm (b) 150 µm.

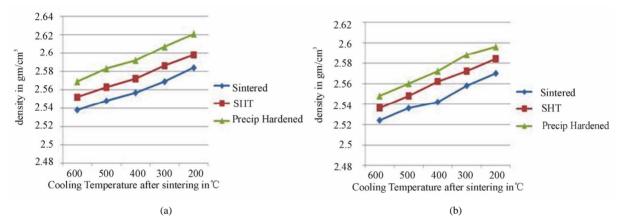


Figure 10. Various density of 6061 aluminium compacts, fumace cooled after sintering at various cooling temperature, with aluminium particle size of (a) 20 µm (b) 150 µm.

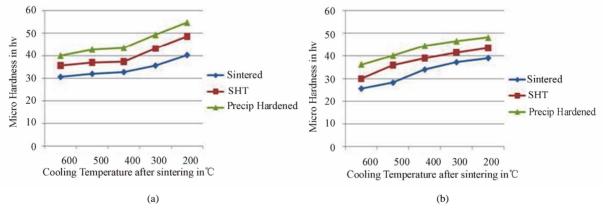


Figure 11. Various micro hardness of 6061 aluminium compacts, fumace cooled after sintering at various cooling temperature, with aluminium particle size of (a) 20 µm (b) 150 µm.

furnace controlled cooling after sintering is similar to the results reported by Kent *et al.*, [14] in the age hardening of a sintered Al-Cu-Mg-Si-(Sn) alloy. The time taken to achieve peak hardness increased at low furnace cooled temperature of 200°C after sintering is due to fact that the

rate of precipitation is largely controlled by diffusion of solute elements which is highly dependent on cooling temperature [16]. The prolonged furnace controlled cooling to reach peak hardness was also observed in near dense wrought 2014 Al alloys [17,18].

4. Conclusions

The following points have been concluded from the work.

1) Furnace controlled cooling after sintering reduces porosity level due to densification of various phases formed irrespective of aluminium grain size.

2) Due to densification of the phases, grain size enlargement takes place which results in higher density values.

3) Pores are mainly formed at the aluminium particle boundaries and at boundaries of various undissolved phases formed by the alloying elements and these phases formed precipitates during solution heat treatment due to which grain size enlargement and pore size reduction takes place.

Irrespective of aluminium particle sizes, the porosity level may be much more reduced if the compaction pressure is further raised.

REFERENCES

- [1] I. J. Polmear, "Light Alloys-Metallurgy of the Light Metals," Third edition, Arnold, London, 1995.
- [2] D. Slavnich, "Electric and Hybrid Vehicle," *Journal of Automobile Engineering*, Vol. 27, 2002, pp. 52-60.
- [3] G. B. Schaffer, Material Forum 24, 2000, pp. 109-125.
- [4] A. Salak, "Ferrous Powder Metallurgy," Cambridge International Science Publishing, Cambridge, 1997.
- [5] N. Chawala, B. Jester and D. T. Vonk, "Bauschinger Effect in Porous Sintered Steels," *Journal of Materials Science Engineering A*, Vol. 346, No. 1-2, 2003, pp. 266-272. doi:10.1016/S0921-5093(02)00542-7
- [6] N. Chawala, D. Babic, J. J. Williams, S. J. Polasik, M. Marcucci and K. S. Narasimhan, "Advances in Powder Metallurgy and Particulate Materials," MPIF, 2002, p. 104.
- [7] N. Chawala, T. F. Murphy, K. S. Narasimhan, M. Koopman and K. K. Chawala, "Axial Fatigue Behavior of Binder-Treated Versus Diffusion Alloyed Powder Metallurgy Steels," *Material Science Engineering A*, Vol. 308, No. 1-2, 2001, pp. 180-188. doi:10.1016/S0921-5093(00)01990-0
- [8] S. Polasik, J. J. Williams and N. Chawala, "Fatigue Crack Initiation and Propagation of Binder-Treated Powder

Metallurgy Steels," *Metallurgical Material Transaction A*, Vol. 33A, 2002, pp. 73-81. doi:10.1007/s11661-002-0006-8

- [9] R. N. Lumely and G. B. Schaffer, "Precipitation Induced Densification in a Sintered Al-Zn-Mg-Cu alloy," *Journal* of Scripta Materials, Vol. 55, No. 3, 2006, pp. 207-210. doi:10.1016/j.scriptamat.2006.04.021
- [10] R. N. Lumley and G. B. Schaffer, "Surface Oxide and the Role of Magnesium in Liquid Phase Sintering," *Journal* of Scripta Materials, Vol. 35, No. 5, 1996, pp. 589-595. <u>doi:10.1016/1359-6462(96)00195-9</u>
- [11] R. N. Lumley and G. B. Schaffer, "The Effect of Additive Particle Size on Sintered Al-Cu Alloys," *Journal of Scripta Materials*, Vol. 39, No. 8, 1998, pp. 1089-1094. doi:10.1016/S1359-6462(98)00278-4
- [12] ASM Handbook Metallography and Microstructures, Vol. 9, 2004.
- [13] M. Rahimian, N. Ehsania, N. Parvin and H. Baharvandi, "The Effect of Particle Size, Sintering Temperature and Sintering Time on the Properties of Al–Al₂O₃ Composites, Made by Powder Metallurgy," *Journal of Material Processing Technology*, Vol. 209, No. 14, 2009, pp. 5387-5393. <u>doi:10.1016/j.jmatprotec.2009.04.007</u>
- [14] D. Kent, G. B. Schaffer and J. Drennan, "Age Hardening of a Sintered Al-Cu-Mg-Si-(Sn) Alloy," *Journal of Materials Science Engineering A*, Vol. 405, No. 1-2, 2005, pp. 65-73. doi:10.1016/j.msea.2005.05.104
- [15] N. Showaiter and M. Youseffi, "Compaction, Sintering and Mechanical Properties of Elemental 6061 Al Powder with and without Sintering Aids," *Journal of Materials and Design* Vol. 29, No. 4, 2008, pp. 752-762. doi:10.1016/j.matdes.2007.01.027
- [16] J. W. Martin, "Precipitation Hardening," Second Editon, Oxford, 1998.
- [17] W. Bonfield and P. K. Datta, "Precipitation Hardening in Al-Cu-Si-Mg Alloy at 130-220°C," *Journal of Material Science*, Vol. 11, 1976, pp. 1661-1666. doi:10.1007/BF00737522
- [18] L. Dutta, C. P. Harper and G. Dutta, "The Control of Grain Size and Distribution of Particles in a (6061 Alloy_m/(Al₂O₃)_P Composite by Solutionizing Treatment," *Journal of Metallurgical and Materials Transactions A*, Vol. 25, 1994, pp. 1591-1602. doi:10.1007/BF02668525