

Applying Linear Controls to Chaotic Continuous Dynamical Systems

James Braselton, Yan Wu

Department of Mathematical Sciences, Georgia Southern University, Statesboro, GA, USA Email: jbraselton@georgiasouthern.edu, yan@georgiasouthern.edu

Received 18 January 2016; accepted 13 March 2016; published 16 March 2016

Copyright © 2016 by authors and Scientific Research Publishing Inc. This work is licensed under the Creative Commons Attribution International License (CC BY). http://creativecommons.org/licenses/by/4.0/

Abstract

In this case-study, we examine the effects of linear control on continuous dynamical systems that exhibit chaotic behavior using the symbolic computer algebra system *Mathematica*. Stabilizing (or controlling) higher-dimensional chaotic dynamical systems is generally a difficult problem, Musielak and Musielak, [1]. We numerically illustrate that sometimes elementary approaches can yield the desired numerical results with two different continuous higher order dynamical systems that exhibit chaotic behavior, the Lorenz equations and the Rössler attractor.

Keywords

Chaotic Dynamical System, Lorenz Equations, Rössler Attractor, Chaos, Hyperchaos, Control, Stability, Routh-Hurwitz Theorem, Characteristic Polynomial

1. Introduction

We begin with an autonomous continuous dynamical system $d\mathbf{x}/dt = \mathbf{F}(\mathbf{x})$, where $\mathbf{x} = \begin{vmatrix} x_2 \\ \vdots \\ \vdots \end{vmatrix}$

and

$$F(\mathbf{x}) = \begin{pmatrix} f_1(x_1, x_2, \dots, x_n) \\ f_2(x_1, x_2, \dots, x_n) \\ \vdots \\ f_n(x_1, x_2, \dots, x_n) \end{pmatrix}.$$

How to cite this paper: Braselton, J. and Wu, Y. (2016) Applying Linear Controls to Chaotic Continuous Dynamical Systems. *Open Journal of Applied Sciences*, **6**, 141-152. <u>http://dx.doi.org/10.4236/ojapps.2016.63015</u> We use the notation that $\mathbf{x}^* = (x_1^*, x_2^*, \dots, x_n^*)$ is a **rest point**, or **equilibrium point** of $d\mathbf{x}/dt = \mathbf{F}(\mathbf{x})$, if $\mathbf{F}(\mathbf{x}^*) = \mathbf{0}$.

Under some parameter values or initial conditions, the system
$$dx/dt = F(x)$$
 exhibits chaos or hyperchaos.
Refer to Yu *et al.*, [2], for a discussion regarding the differences between chaos and hyperchaos.

Control theory attempts to find a **controller** to apply to the dynamical system that stabilizes the system and eliminates the chaos or hyperchaos. In the context of the autonomous dynamical system $d\mathbf{x}/dt = F(\mathbf{x})$, the investigator searches for a function $G(t, \mathbf{x})$ so that $d\mathbf{x}/dt = F(\mathbf{x}) - G(t, \mathbf{x})$ does not exhibit chaos or hyperchaos for the given parameter values and initial conditions that the original system, $d\mathbf{x}/dt = F(\mathbf{x})$ exhibits using those parameter values and initial conditions.

The focus of this paper is to illustrate an automated technique to find a linear control (G(t, x)) of a continuous dynamical system that exhibits chaos or hyperchaos. In subsequent studies, we will focus both on the controller design, conditions when a chaotic system is stabilized, and the physical interpretation of the controller for specific dynamical systems.

2. Background

Li and Li, [3], provide examples of several approaches to controlling the chaotic three dimensional Chen-Lee system in their paper and illustrate how different multiple control techniques stabilize the system in their case study. To briefly summarize their results, Li and Li, [3], provide several approaches to control and provide synchronization of the chaotic Chen-Lee System,

$$dX/dt = -ZY + aX$$

$$dY/dt = XZ + bY$$
 (1)

$$dZ/dt = \frac{1}{3}XY + cZ.$$

at the origin, $E_0 = (0,0,0)$. In their case study they use three feedback controls that are summarized as follows.

(1) Linear Feedback Control. Linear $-k_1X$, $-k_2Y$ and $-k_3Z$ terms are included in the x, y, and z equations of system (1). The k_i 's are feedback coefficients.

(2) Speed Feedback Control. A single control of the form

$$k_1\left(-YZ + aX - k_1x\right) + k_2\left(XZ + bY\right)$$

is incorporated into the x-equation of system (1). k_1 and k_2 are the speed feedback coefficients (see [4]).

(3) **Doubly-Periodic Function Feedback Control.** The control in the X-equation is $+k_1 \operatorname{cn}(X_1, m)$ and in the Z-equation is $+k_3 \operatorname{cn}(Z_1, m)$. The functions $+k_1 \operatorname{cn}(X_1, m)$ and $+k_3 \operatorname{cn}(Z_1, m)$ are the doubly-periodic functions where k_1 and k_3 are speed feedback coefficients and 0 < m < 1 is the modulus of the Jacobi elliptic function. Refer to Li and Li, [3], for details.

The form of the design used to attempt to control a given system can be motivated by many factors. In general, controlling nonlinear high-dimensional chaotic dynamical systems can be a formidable problem, Musielak and Musielak, [1]. Viera and Lichtenberg, [5], illustrate several examples of controlling chaos using a nonlinear feedback with delay. On the other hand, Tan *et al.*, [4], develop a controller using a backstopping design.

In this paper, we demonstrate a sequence of algorithms that may be used to find a linear control for a highdimensional non-linear dynamical system that exhibits chaos or hyperchaos under certain conditions. We show that a basic linear control of the form $-k(x-x^*)$, where k > 0, can often be used to stabilize high-dimen-

sional non-linear chaotic dynamical systems provided that the underlying parameter values are known a priori.

We use a computer algebra system like *Mathematica* or *Maple* to implement the procedure to find the simplest linear control, when possible. In this paper, we use *Mathematica*. The technique is described next.

(1) Begin with an autonomous continuous dynamical system, $d\mathbf{x}/dt = \mathbf{F}(\mathbf{x})$, $\mathbf{x}(t_0) = \mathbf{x}_0$.

(2) Assume that the appropriate parameter values and initial conditions are known and the system exhibits chaos or hyperchaos at an equilibrium point \mathbf{x}^* .

(3) Based on the known parameter values investigate a proportional controller of the form $-k(x-x^*)$, k > 0.

(4) If it is possible to find a proportional controller using the given constraints, the problem is solved.

(a) Linearize the controlled system $dx/dt = F(x) - k(x - x^*)$ at x^* .

(b) Compute the Jacobian, $J(x^*)$, of the controlled system. To determine the maximum value of the real part of the eigenvalues of $J(x^*)$, try the following approaches that are well-suited to computer arithmetic.

(i) Obtain bounds on the real part of k using the Routh-Hurwitz theorem so that the maximum value of the real part of all eigenvalues of $J(x^*)$ are negative, if possible.

or

(ii) Compute the eigenvalues of $J(x^*)$ and then determine conditions on k so that the maximum value of the real part of all eigenvalue is negative, if possible. *Remark:* Our simulations indicate that this yields better results than the Routh-Hurwitz theorem when the maximum value of the real part of the eigenvalues is close to 0.

(A) Given k, compute the eigenvalues of $J(x^*)$ by computing the zeros of the characteristic polynomial of $J(x^*)$, $p(\lambda)$.

(B) Find the real part of all zeros of $p(\lambda)$.

(C) Find conditions on k so that the maximum value of the real part of all zeros of $p(\lambda)$ is negative, if possible.

(5) Underlying Strategy: The "best" control is the simplest one. Thus, we start by searching for the simplest linear control possible.

For our case-studies we choose to numerically illustrate the techniques on versions of the **Lorenz equations** and **Rössler attractors** because they are well studied and because of their broad use in applications. Of course, a similar analysis can be carried out with many other high-dimensional dynamical systems that exhibit chaotic behavior, which we hope to do in future studies where we will focus on the underlying physical interpretation of the control.

3. The Lorenz Equations

The Lorenz system is a three-dimensional continuous nonlinear dynamical system,

$$dX/dt = \sigma(Y - X)$$

$$dY/dt = -XZ + RX - Y$$

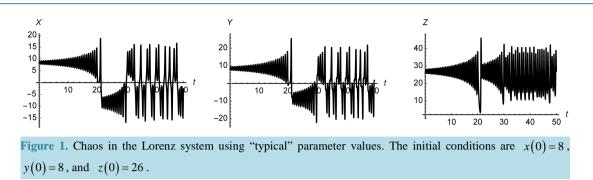
$$dZ/dt = XY - bZ,$$
(2)

that has numerous applications in areas such as simple models of lasers, thermosyphons, and some chemical reactions.

Parameter σ (sometimes replaced by *P*) is known as the **Prandtl number**, and is usually fixed to be 10 in many studies. *b* is the **Biot number**, fixed to be 8/3. *R* is the **Raleigh number**, which is typically taken to be greater than 28. With these parameter values, the Lorenz system, (2), exhibits chaos for a wide range of initial conditions.

For example, Figure 1 illustrates chaos in the Lorenz system using $\sigma = 10$, = 28, b = 8/3 and the initial conditions X(0) = 8, Y(0) = 8, and Z(0) = 26. For these parameter values the Lorenz system has three equilibrium points

	X	Y	Ζ
$\overline{E_1}$	8.48528	8.48528	27
E_2	-8.48528	-8.48528	27
\underline{E}_0	0	0	0



The Jacobian of system (2) evaluated at each equilibrium point has the following eigenvalues

$$\begin{array}{c|c} & \lambda_{1,2,3} \\ \hline \boldsymbol{J}(E_{1,2}) & -13.8546, 0.0939556 \pm 10.1945i \\ \boldsymbol{J}(E_0) & -22.8277, 11.8277, -2.66667, \end{array}$$

which shows that all three equilibrium points are unstable.

Using the described algorithm to try to find a control for an unstable equilibrium point, we choose an equilibrium point and search for the simplest control possible to stabilize it. To illustrate the concept, we choose $X^* = E_1 = (8.48528, 8.48528, 27)$. With this notation, $X^* = 8.48528$, $Y^* = 8.48528$, and $Z^* = 27$.

3.1. X-Control

We attempt to find the simplest control possible so search for an initial control of the form $-k(X - X^*)$,

$$dX/dt = \sigma(Y - X) - k(X - X^{*})$$

$$dY/dt = -XZ + RX - Y$$

$$dZ/dt = XY - bZ.$$
(3)

Evaluated at $X^* = E_1$, the Jacobian of (3) is

$$\boldsymbol{J}(\boldsymbol{X}^*) = \begin{pmatrix} -1 \cdot k - 10 & 10 & 0\\ 1 & -1 & -8.48528\\ 8.48528 & 8.48528 & -2.66667 \end{pmatrix}$$

which has characteristic equation $\lambda^3 + b_1\lambda^2 + b_2\lambda + b_3 = 0$, where $b_1 = 1 \cdot k + 13.6667$,

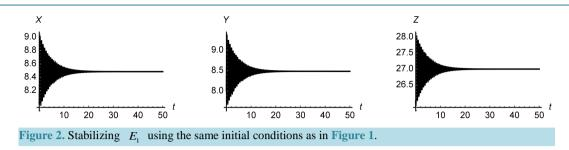
 $b_2 = 3.66667k + 101.333$, and $b_3 = 74.6667k + 1440$. By the Routh-Hurwitz theorem, to guarantee that all the solutions of the characteristic equation have negative real part, we must have $\Delta_1 = b_1 > 0$, $\Delta_2 = \begin{vmatrix} b_1 & 1 \\ b_2 & b_2 \end{vmatrix} > 0$,

and $\Delta_3 = \begin{vmatrix} b_1 & 1 & 0 \\ b_3 & b_2 & b_1 \\ 0 & 0 & b_3 \end{vmatrix} > 0$. This occurs when k > 0.694749. The system stabilizes faster as k increases. Figure

2 illustrates the stabilization using k = 2.5.

With k = 2.5, $\sigma = 10$, = 28, and b = 8/3 system (3) has equilibrium points

	X	Y	Ζ
E_1	8.48528	8.48528	27
E_2	-6.70873	-10.5072	26.4338
E_3	-0.0794984	-2.22069	0.0662031



The Jacobian of system (3) evaluated at each equilibrium point has the following eigenvalues

Observe that the Jacobian confirms that E_1 is stable. Note that E_2 and E_3 are unstable.

This algorithm is well-suited to computer arithmetic and can be carried out at other equilibria. For example, rather than E_1 , choose $E_0 = (0,0,0)$ and a control of the form -k(X-0) = -kX in the X-equation results in k > 270 as illustrated in Figure 3.

3.2. Y-Control

Generally, smaller *k*-values are considered "more efficient" than larger *k*-values. Thus, choosing $E_0 = (0,0,0)$ but a control of the form -k(Y-0) = -kY in the *Y*-equation results in k > 27, which is more "efficient" than the linear control -kX in the *X*-equation used where we saw that k > 270 was required. Incorporating the linear control into the *Y*-equation, we find that k > 27 stabilizes the system as illustrated in Figure 4.

However, the method illustrated is trial-by-error, which makes it particularly well-suited for computer arithmetic. For example, choosing $E_0 = (0,0,0)$ and finding k-values for a control of the form -k(Z-0) = -kZ in the Z-equation is impossible. In this case, the characteristic polynomial of the Jacobian evaluated at E_0 is $p(\lambda) = (2.66667 + 1 \cdot k + 1 \cdot \lambda)(-270 + 11 \cdot \lambda + 1 \cdot \lambda^2)$, which has zeros $\lambda_1 = -22.8277$, $\lambda_2 = 11.8277$, and $\lambda_3 = 0.333333(-8-3 \cdot k)$: for every value of k, the Jacobian evaluated at E_0 has a positive eigenvalue so E_0 will be unstable.

4. The Rössler Attractor

The three-dimensional version of the Rössler attractor is

$$dX/dt = -Y - Z$$

$$dY/dT = X + aY$$

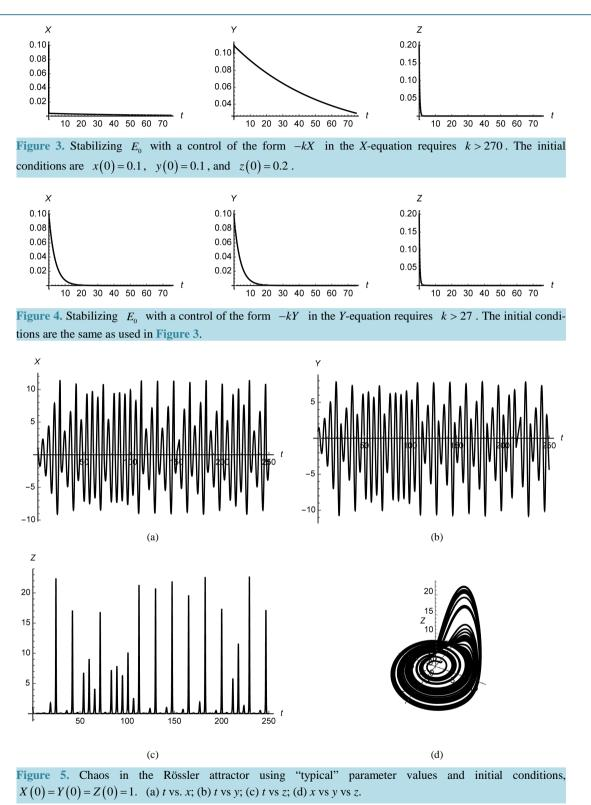
$$dZ/dt = b + Z(X - c),$$
(4)

where a, b, and c are positive constants.

System (4) has been extensively studied and, consequently, its equilibria and the behavior of system (4) are well understood. Figure 5 illustrates chaos in the Rössler attractor using the parameter values a = b = 0.2 and c = 5.7. Wang and Wu, [6], have applied a more complex controller than the one presented here to a four-dimensional hyperchaotic Rössler system.

For these parameter values, system (4) has the following equilibrium points

	X	Y	Ζ
$\overline{E_1}$	0.0070262	-0.035131	0.035131
E_2	5.69297	-28.4649	28.4649



Following the same approach as in the previous example, we start by searching for a controller of the form $-k(X - X^*)$ and we choose to stabilize E_1 so that $X^* = 0.0070262$. Evaluated at E_1 , the Jacobian of system (4) is

$$\boldsymbol{J}(E_1) = \begin{pmatrix} -k & -1 & -1 \\ 1 & 0.2 & 0 \\ 0.035131 & 0 & -5.69297 \end{pmatrix}.$$

To guarantee that the eigenvalues of $J(E_1)$ have negative real part, we apply the Routh-Hurwitz theorem. In this case we must have that $\Delta_1 = 1 \cdot k + 5.49297 > 0$, $\Delta_2 = 5.49297k^2 + 31.2079k - 6.25427 > 0$, and $\Delta_3 = -6.25427k^3 - 4.30038k^2 + 184.568k - 35.5615 > 0$. These equations are satisfied when $0.193796 \le k \le 4.99383$. Observe that if we look at a plot of the maximum part of the real part of the roots of the characteristic polynomial, $p(\lambda)$, of $J(E_1)$, we obtain the same interval as shown in Figure 6. Figure 7 illustrates stabilization using the k-value k = 0.25.

For this example, choosing to stabilize E_1 using a control of the form $-k(Y-Y^*)$ in the Y-equation, where $Y^* = -0.035131$ is the Y-component of E_1 is also successful. Using the same analysis, we find that $\Delta_i > 0$ for i = 1, 2, and 3 if k > 0.194. Figure 8 illustrates stabilization using the k-value k = 0.25.

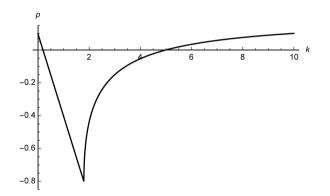


Figure 6. A plot of the maximum value of the real part of the zeros of $p(\lambda)$ as a function of k.

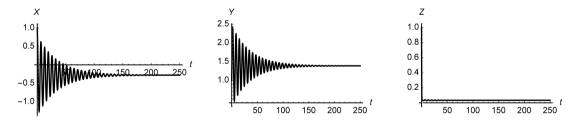


Figure 7. Stabilizing E_1 with a linear X-control of the form $-k(X - X^*)$ in the X-equation using k = 0.25 using the same initial conditions as in **Figure 5**.

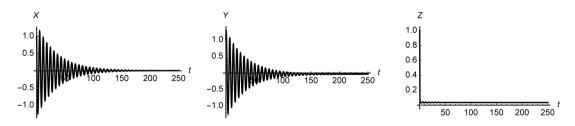


Figure 8. Stabilizing E_1 with a linear Y-control of the form $-k(Y-Y^*)$ in the Y-equation using k = 0.25 using the same initial conditions as in **Figure 5**.

It is not possible to stabilize the system using a control of the form $-k(Z-Z^*)$ in the Z-equation. The plot of the maximum value of the real part of the roots of the characteristic polynomial, $p(\lambda)$, of $J(E_1)$, in Figure 9 shows that the maximum value of the real part of any zero of $p(\lambda)$ is always positive.

5. High-Himensional Rössler Attractors

Using the same notation as Musielak and Musielak, [1], the four dimensional Röseller system

$$dX/dt = -Y - Z$$

$$dY/dT = X + aY + W$$

$$dZ/dt = b + XZ$$

$$dW/dt = -cZ + dW,$$

(5)

where *a*, *b*, *c*, and *d* are positive constants can exhibit more complex behavior than system (4). System (5) is interesting because depending upon the parameter values and initial conditions chosen, the system can exhibit *hyperchaos*, which is illustrated in **Figure 10** using the parameter values a = 0.25, b = 3, c = 0.5, and d = 0.05. On the other hand, adjusting the initial conditions can lead to dramatically different behavior as shown in **Figure 11**.

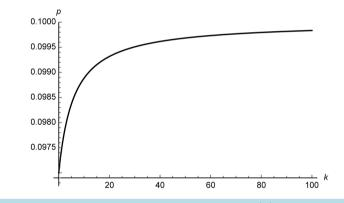


Figure 9. A plot of the maximum value of the real part of the zeros of $p(\lambda)$ as a function of k.

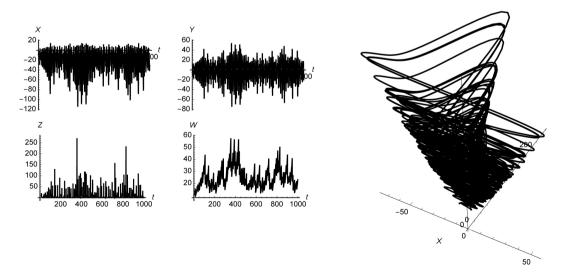


Figure 10. The 4-dimensional Rössler system exhibiting hyperchaos. The initial conditions are X(0) = -10, Y(0) = -6, Z(0) = 0, and W(0) = 10.

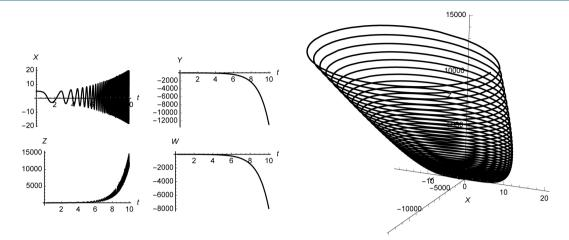


Figure 11. The behavior of the 4-dimensional system is highly dependent on the initial conditions. The initial conditions used are X(0) = 5, Y(0) = 0.5, Z(0) = -0.5, and W(0) = -0.5.

For these parameter values, system (5) has the following equilibrium points

	X	Y	Ζ	W
$\overline{E_1}$	5.40833	0.5547	-0.5547	-5.547 b
E_2	-5.40833	-0.5547	0.5547	5.547

The Jacobian of system (5) evaluated at each equilibrium point has the following eigenvalues

	$\lambda_{1,2,3,4}$
$\overline{\boldsymbol{J}\left(E_{1} ight)}$	$5.50404, 0.0510792 \pm 0.971052i, 0.103929$
$\boldsymbol{J}(E_2)$	$-5.30896, 0.0493731 \pm 0.998687i, 0.101891$

so both E_1 and E_2 are unstable. We illustrate stabilizing

 $E_1 = (X^*, Y^*, Z^*, W^*) = (5.40833, 0.5547, -0.5547, -5.547)$. Keep in mind that we try to find the simplest linear control that stabilizes the system. For this system, it is not possible to stabilize E_1 by incorporating a control of the form $-k(X - X^*)$ into the X-equation because the Jacobian for the system $dX/dt = -Y - Z - k(X - X^*)$, dY/dt = X + aY + W, dZ/dt = b + XZ, and dW/dt = -cZ + dW evaluated at E_1 has characteristic polynomial

 $p(\lambda) = 0.540833 - 0.0676041k - 5.35952\lambda + 1.635k\lambda + 2.0803\lambda^2 - 5.70833k\lambda^2 - 5.70833\lambda^3 + 1 \cdot k\lambda^3 + 1 \cdot \lambda^4$ and the plot of the maximum value of the real part of any root of $p(\lambda)$ shown in **Figure 12** shows us that there is always a root with positive real part so E_1 will be unstable. Similarly, it is not possible to stabilize E_1 by incorporating a control of the form $-k(Y-Y^*)$ into the *Y*-equation, a control of the form $-k(Z-Z^*)$ into the *Z*-equation, or using a control of the form $-k(W-W^*)$ into the *W*-equation.

Next, we attempt using multiple controls. First, we try to find a control of the form $-k_1(X - X^*)$ in the X-equation and a control of the form $-k_2(Y - Y^*)$ in the Y-equation but find that there are no k_1 and k_2 values that will stabilize the system with this control.

Next, we try to find a control of the form $-k_1(X - X^*)$ in the X-equation and a control of the form $-k_2(Z - Z^*)$ in the Z-equation, $dX/dt = -Y - Z - k_1(X - X^*)$, dY/dT = X + aY + W,

 $dZ/dt = b + XZ - k_2(Z - Z^*)$, and dW/dt = -cZ + dW. Evaluated at E_1 the Jacobian of this system is

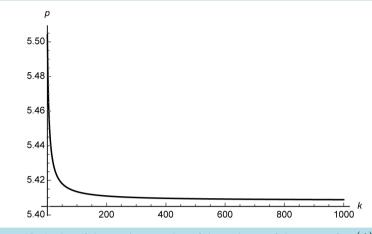


Figure 12. A plot of the maximum value of the real part of the zeros of $p(\lambda)$ as a function of *k*.

$$\boldsymbol{J}(E_1) = \begin{pmatrix} -k_1 & -1 & -1 & 0\\ 1 & 0.25 & 0 & 1\\ 0.0128205k_2k_1 - 0.0693375k_1 - 0.0512821k_2 & 0 & \frac{-0.5k_2k_1 + 2.70416k_1 + 2k_2}{k_1 - 4} & 0\\ 0 & 0 & -0.5 & 0.05 \end{pmatrix}.$$

The characteristic polynomial of $J(E_1)$ is $p(\lambda) = \lambda^4 + b_1 \lambda^3 + b_2 \lambda^2 + b_3 \lambda + b_4$, where

$$b_1 = k_1^2 + 0.5k_1k_2 - 7.00416k_1 - 2k_2 + 1.2$$

$$b_2 = 0.512821k_1^2k_2 - 3.0735k_1^2 - 2.25256k_1k_2 + 3.3011k_1 + 0.805128k_2 - 4.05$$

$$b_3 = -0.153846k_1^2k_2 + 0.84455k_1^2 + 1.13702k_1k_2 - 2.92117k_1 - 2.08654k_2 + 0.2$$

and $b_4 = 0$.

We plot the region where the maximum value of the real part of any zero of $p(\lambda)$ is negative in Figure 13 using the following algorithm.

(1) Given k_1 and k_2 find the zeros of $p(\lambda)$.

(2) Compute the real part of each zero and find the maximum real part of all zeros.

(3) Plot the region where the maximum value of the real part of any zero of $p(\lambda)$ is less than or equal to zero.

We find that we can control the system and stabilize E_1 using $k_1 = 2$ and $k_2 = 10$. For these parameter values, the equilibrium points of the system are

	X	Y	Ζ	W
$\overline{E_1}$	5.40833	0.5547	-0.5547	-5.547
E_2	-0.816654	12.6854	-0.23547	-2.3547

The Jacobian of this system evaluated at each equilibrium point has the following eigenvalues

	$\lambda_{1,2,3,4}$
$\overline{oldsymbol{J}\left(E_{1} ight)}$	-10.8429, -1.35914, -0.345197, 0.0305914
$J(E_2)$	$-4.77438, -1.18702, -0.165139 \pm 0.01376i$

which shows us that E_1 is stable and E_2 is unstable. Using the same initial conditions as those used in Figure 11, we see that using $k_1 = 2$ and $k_2 = 10$ stabilize the system at E_1 in Figure 14. However, the stability of the equilibrium point E_1 is not global as shown in Figure 15.

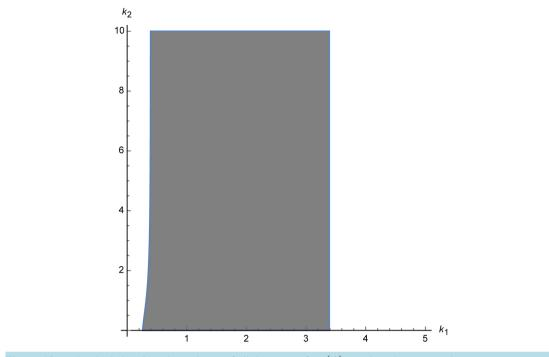


Figure 13. In the shaded region, the real part of all the zeros of $p(\lambda)$ are less than or equal to zero.

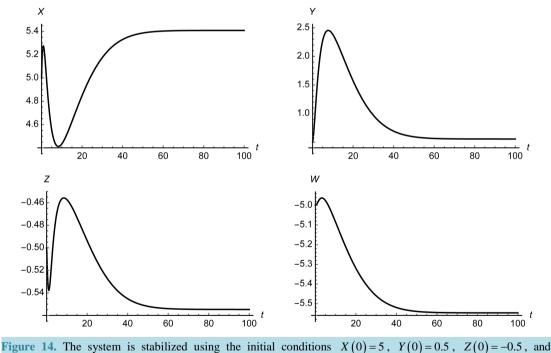
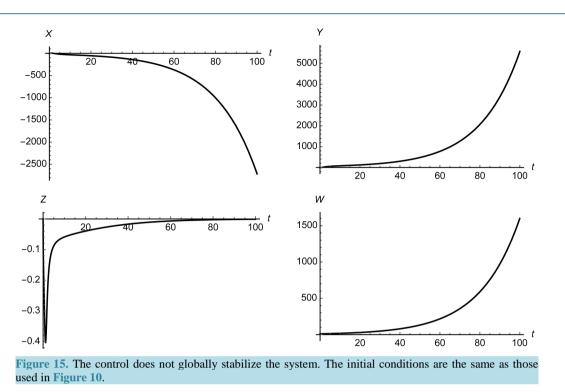


Figure 14. The system is stabilized using the initial conditions X(0) = 5, Y(0) = 0.5, Z(0) = -0.5, an W(0) = -0.5.

6. Conclusion

In this paper, we have illustrated an elementary algorithm to find a linear control that can stabilize a highdimensional continuous dynamical system that exhibits chaotic behavior. We demonstrate how the technique is implemented and that it is well-suited for computer arithmetic using the Lorenz equations and Rössler attractor



as examples because they are very different models, but well studied and familiar to a wide audience. The simulations illustrated here show that the technique works on a wide range of dynamical systems, which we hope to further illustrate in later studies. Our simulations also indicate that it does not matter whether one uses the Routh-Hurwitz theorem or the characteristic polynomial to determined conditions on when all the eigenvalues of a matrix have negative real part. In future studies, we will focus on the physical interpretations of the controls that are introduced here as well as discuss conditions under which the control algorithm works or does not.

Computational Notes

The *Mathematica*, [7], notebooks that the authors used to carry out the calculations as well as generate the figures here are available from the authors by sending a request to Jim Braselton at jbraselton@georgiasouthern.edu.

References

- [1] Musielak, Z.E. and Musielak, D.E. (2009) High-Dimensional Chaos in Dissipative and Driven Dynamical Systems. *International Journal of Bifurcation and Chaos*, **19**, 2823-2869.
- [2] Chun, F.Y., Wang, H., Hu, Y. and Yin, J.W. (2012) Antisynchronization of a Novel Hyperchaotic System with Parameter Mismatch and External Disturbances. *Pramana-Journal of Physics*, 79, 81-93.
- [3] Li, Y. and Li, B. (2009) Chaos Control and Projective Synchronization of a Chaotic Chen-Lee System. *Chinese Journal of Physics*, **47**, 261-279.
- [4] Tan, X., Zhang, J. and Yang, Y. (2003) Synchronizing Chaotic Systems Using Backstepping Design. *Chaos, Solitons, Fractals*, **16**, 37-45.
- [5] Vieira, D. and Lichtenberg, A.J. (1966) Controlling Chaos Using Nonlinear Feedback with Delay. *Physical Review E*, **54**, 1200-1207.
- [6] Wang, X.Y. and Wu, X.J. (2006) Tracking Control and Synchronization of Four-Dimensional Hyperchaotic Rössler System. *Chaos*, 16, 03312. <u>http://dx.doi.org/10.1063/1.2213677</u>
- [7] W. R. Inc. Mathematica, Version 10.0, 2014.