

The Influence of Notch Depth on the Response of Local Sharp-Notched Circular Tubes under Cyclic Bending

Kuo-Long Lee, Ching-Hsun Meng, Wen-Fung Pan

Department of Engineering Science, National Cheng Kung University, Tainan, Taiwan Email: <u>z7808034@email.ncku.edu.tw</u>

Received January 2014

Abstract

In this paper, the mechanical behavior and buckling failure of SUS304 stainless steel tubes with different local sharp-notched depths subjected to cyclic bending were experimentally investigated. It can be seen that the experimental moment-curvature relationship exhibits cyclic hardening and becomes a steady loop after a few cycles. However, the experimental ovalization-curvature relationship exhibits an increasing and ratcheting manner with the number of the bending cycles. In addition, higher notch depth of a tube leads to a more severe unsymmetrical trend of the ovalization-curvature relationship. It has been observed that the notch depth has almost no influence on the moment-curvature relationship. But, it has a strong influence on the ovalization-curvature relationship. Finally, the theoretical model proposed by Kyriakides and Shaw [1] was used in this study for simulating the controlled curvature-number of cycles to produce buckling relationship. Through comparison with the experimental data, the theoretical model can properly simulate the experimental findings

Keywords

Circular Tube, Local Sharp Notch, Notch Depth, Cyclic Bending

1. Introduction

The circular tube components in a number of practical industrial applications, such as offshore structures, nuclear reactor components, earthquake resistant structures, transporting tubes of heat exchanger, ...etc., must be designed to resist cyclic bending. The major characteristic of the circular tube under bending is the nonlinear behavior of ovalization of the tube cross-section. The ovalization of the tube cross-section is the change of the outside diameter divides by the original outside diameter. It is known that the magnitude of the tube ovalization increases when the bending moment increases. If the bending moment increases cyclically, the magnitude of the ovalization also increases in ratcheting manner with the number of cycles. Such increase in ovalization of tube cross-section causes a progressive reduction in its bending rigidity, which can ultimately result in buckling or fracture of the circular tube. Therefore, studies concerning the response and buckling of circular tubes subjected to cyclic bending are very important for many industrial applications.

How to cite this paper: Lee, K.-L., Meng, C.-H. and Pan, W.-F. (2014) The Influence of Notch Depth on the Response of Local Sharp-Notched Circular Tubes under Cyclic Bending. *Journal of Applied Mathematics and Physics*, **2**, 335-341. http://dx.doi.org/10.4236/jamp.2014.26040 Beginning in the 1980, Kyriakides and his co-workers constructed the tube bending machine and conducted a series of experimental and theoretical investigations. Kyriakides and Shaw [1] investigated the 6061-T6 aluminum and 1018 steel tubes to the stability conditions under cyclic bending. Corona and Kyriakides [2] experimentally studied the degradation of circular tubes subjected to cyclic bending and external pressure. Vaze and Corona [3] experimentally investigated the elastic-plastic degradation and collapse of steel tubes with square cross-sections under cyclic bending. Corona *et al.* [4] used a set of bending experiments to conduct on aluminum alloy tubes for investigating the yield anisotropy effects on the buckling. Limam *et al.* [5] studied the inelastic bending and collapse of tubes in present of the bending and internal pressure.

Pan and his co-workers also constructed a similar bending machine with a newly invented curvature-ovalization measurement apparatus (COMA), which was designed and set up by Pan *et al.* [6] to study various kinds of tubes under different cyclic bending conditions. Lee *et al.* [7] studied the influence of the D_o/t ratio on the response and stability of circular tubes subjected to symmetrical cyclic bending. Lee *et al.* [8] experimentally investigated the effects of the D_o/t ratio and curvature-rate on the response and stability of circular tubes subjected to cyclic bending. Chang and Pan [9] discussed the estimation of the buckling life of circular tubes subjected to cyclic bending.

In practical industrial applications, tubes are under the hostile environment, so the material in the environment may corrode the tube surface and produce notches. The mechanical behavior and buckling failure of a notched tube differs from that of a tube with a smooth surface. In 2010, Lee *et al.* [10] studied the variation in ovalization of sharp-notched circular tubes subjected to cyclic bending. Lee [11] investigated the mechanical behavior and buckling failure of sharp-notched circular tubes under cyclic bending. Lee *et al.* [12] experimentally discussed the viscoplastic response and collapse of sharp-notched circular tubes subjected to cyclic bending. However, all investigations of the sharp notch were the circumferential sharp notch. If the sharp notch is a local sharp notch, the mechanical behavior and buckling failure subjected to cyclic bending should be different with that of a circumferential sharp notch. Therefore, the response of local sharp-notched SUS304 stainless steel tubes with different notch depths subjected to cyclic bending is discussed in this paper.

2. Experiment

2.1. Bending Device

Figure 1(a) is a schematic drawing of the bending device. It is designed as a four-point bending machine, capable of applying bending and reverse bending. The device consists of two rotating sprockets resting on two support beams. Heavy chains run around the sprockets and are connected to two hydraulic cylinders and load cells forming a closed loop. Each tube is tested and fitted with solid rod extension. The contact between the tube and the rollers is free to move along axial direction during bending. The load transfer to the test specimen is in the form of a couple formed by concentrated loads from two of the rollers. Once either the top or bottom cylinder is contracted, the sprockets are rotated, and pure bending of the test specimen is achieved. Reverse bending can be achieved by reversing the direction of the flow in the hydraulic circuit. Detailed description of the bending device can be found in Kyriakides and Shaw [1] and Pan *et al.* [6].

2.2. Curvature-Ovalization Measurement Apparatus (COMA)

The COMA, shown schematically in **Figure 1(b)**, is an instrument used to measure the tube curvature and ovalization of a tube cross-section. It is a lightweight instrument, which is mounted close to the tube mid-span. There are three inclinometers in the COMA. Two inclinometers are fixed on two holders, which are denoted side-inclinometers. These holders are fixed on the circular tube before the test begins. From the fixed distance between the two side-inclinometers and the angle change detected by the two side-inclinometers, the tube curvature can be derived. In addition, a magnetic detector in the middle part of the COMA is used to measure the change of the outside diameter. A more detailed description of the bending device and the COMA is given in Pan *et al.* [6].

2.3. Materials and Specimens

The circular tubes used in this study were made of SUS304 stainless steel. The tubes' chemical composition is Cr (18.36%), Ni (8.43%), Mn (1.81%), Si (0.39%), ..., and a few other trace elements, with the remainder being

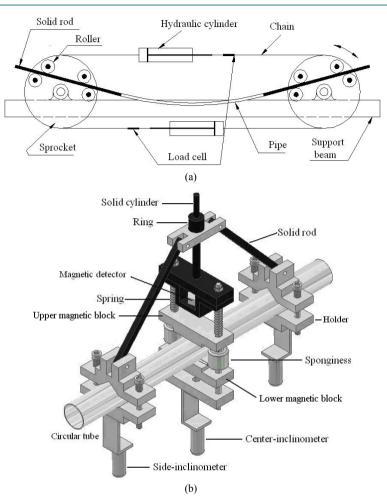


Figure 1. (a) Schematic drawing of the Bending device and (b) schematic drawing of the COMA.

Fe. The ultimate stress, 0.2% strain offset the yield stress and the percent elongation are 626 MPa, 296 MPa and 35%, respectively. The raw smooth SUS304 stainless steel tube had an outside diameter D_o of 36.6 mm and wall-thickness t of 1.5 mm. The raw tubes were machined on the outside surface to obtain the desired local notch depth *a* of 0.2, 0.4, 0.6, 0.8 and 1.0 mm. **Figure 2** shows a schematic drawing of the local sharp-notched tube. According to the drill of the machine, the corresponding surface diameters *b* were 0.6, 1.2, 1.8, 2.4 and 3.0 mm, respectively.

2.4. Test Procedures

The test involved a curvature-controlled cyclic bending. The controlled-curvature ranges were from ± 0.2 to ± 0.5 m⁻¹ and the curvature-rate of the cyclic bending test was 0.035 m⁻¹·s⁻¹. The magnitude of the bending moment was measured by two load cells mounted in the bending device. The magnitudes of the curvature and ovalization of the tube cross-section were controlled and measured by the COMA. In addition, the number of cycles necessary to produce buckling was also recorded.

3. Experimental Result and Discussion

3.1. Response of Local Sharp-Notched SUS304 Stainless Steel Tubes under Cyclic Bending

Figure 3 shows the experimentally determined cyclic moment (M)-curvature (κ) for local sharp-notched SUS304 stainless steel tubes under cyclic bending with a notch depth *a* of 0.2 mm. It can be seen that the tube exhibit

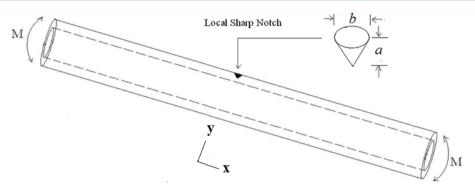


Figure 2. Schematic drawing of the local sharp-notched tube.

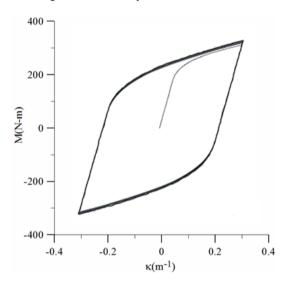


Figure 3. Experimental moment (M)-curvature (κ) curve for local sharp-notched SUS304 stainless steel tubes under cyclic bending with a = 0.2 mm.

cyclic hardening and become stable after a few cycles. Because the type of notch is small and local, the notch depth has almost no influence on the M- κ curve. Therefore, the M- κ curves for other different values of *a* are not shown in this paper.

Figures 4(a)-(e) depict the experimentally determined cyclic ovalization $(\Delta D_o/D_o)$ -curvature (κ) for a = 0.2, 0.4, 0.6, 0.8 and 1.0 mm, respectively. It can be seen that the ovalization increases in a ratcheting manner with the number of bending cycles. Higher *a* of the notch tube leads to a more severe unsymmetrical trend of the $\Delta D_o/D_o-\kappa$ curve. In addition, higher *a* of the notch tube causes greater ovalization.

3.2. Collapse of Local Sharp-Notched SUS304 Stainless Steel Tubes under Cyclic Bending

Figure 5(a) shows the experimental cyclic curvature (κ_c) versus the number of cycles necessary to produce buckling (N_b). For a given curvature, tubes with a higher value of *a* display a lower number of cycles necessary to produce buckling. The results of **Figure 5(a)** are plotted on a double logarithmic coordinate in **Figure 5(b)**. The five straight lines in this figure are least square fits of the data. The five fits are almost parallel straight lines.

Kyriakides and Shaw [1] have proposed a formulation of the relationship between κ_c and N_b for the material they tested as

$$k_c = C(N_b)^{-a}$$
 or $\log k_c = \log C - \alpha \log N_b$ (1a, b)

where C and α are the material parameters, which are related to the material properties and the D_o/t ratio. The material parameter C is the controlled cyclic curvature magnitude at $N_b = 1$, and α is the slope in the log-log

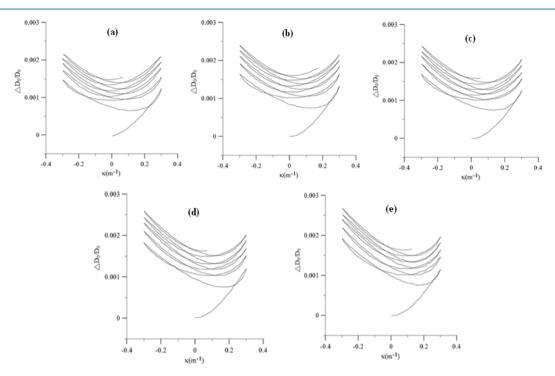


Figure 4. Experimental ovalization $(\Delta D_o/D_o)$ -curvature (κ) curves for local sharp-notched SUS304 stainless steel tubes under cyclic bending for a = (a) 0.2; (b) 0.4; (c) 0.6; (d) 0.8 and (e) 1.0 mm.

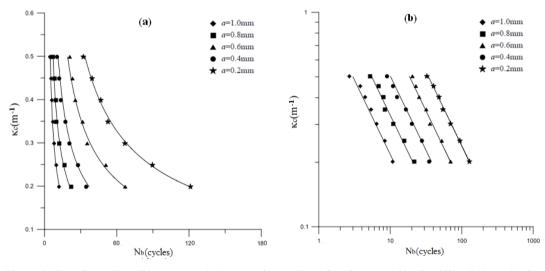


Figure 5. Experimental cyclic curvature (κ_c) versus the number of cycles to produce buckling (N_b) on (a) decimal and (b) double logarithmic coordinates

plot. Since the five straight dotted lines are almost parallel to one another, the value of α can be determined to be 0.69. According to the experimental data, five quantities of *C*, 5.72, 4.04, 2.47, 1.79 and 1.14, can be determined for a = 0.2, 0.4, 0.6, 0.8 and 1.0 mm, respectively. Figure 6(a) shows the relationship between value of log*C* and (*a*/t). Based on these results, the following relationship is proposed:

$$\log C = a_1 \left(\frac{a}{t} \right) + a_2 \tag{2}$$

where a_1 and a_2 are material parameters. The magnitudes of a_1 and a_2 can be determined to be -1.37 and 0.97, respectively. The fitted and experimental results are shown in **Figure 6(b)** in dotted and solid lines, respectively, and good agreement between these two results has been achieved.

K.-L. Lee *et al*.

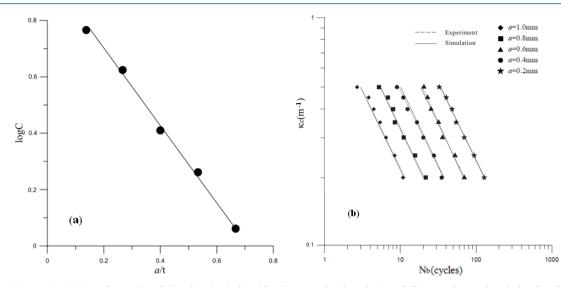


Figure 6. (a) Experimental and simulated relationships between logC and a/t and (b) experimental and simulated cyclic curvature (κ_c) versus the number of cycles to produce buckling (N_b) on double logarithmic coordinates.

4. Conclusions

The response and collapse of the local sharp-notched SUS304 stainless steel tubes with different notch depths subjected to cyclic bending are experimentally and theoretically investigated in this study. Based on the experimental and theoretical results, the following important conclusions can be drawn:

- From the experimental M-κ curves, the local sharp-notched SUS304 stainless steel tubes with any notch depth exhibits cyclical hardening and gradually steady after a few cycles under symmetrical curvature-controlled cyclic bending. In addition, the shape and size of the steady M-κ loop are very similar for any notch depth.
- 2) From the $\Delta D_o/D_o \kappa$ curves, the ovalization of the tube's cross-section increases in a ratcheting manner with the number of cycles. Higher *a* leads to more severe unsymmetrical trend and greater ovalization of the tube's cross-section.
- 3) The formulation (Equation (1)) proposed by Kyriakides and Shaw [1] was used to simulate the relationship between κ_c and N_b for local sharp-notched SUS304 stainless steel tubes with a = 0.2, 0.4, 0.6, 0.8 and 1.0 mm under cyclic bending. The formulation of the parameter C was proposed in Equation (2). It can be seen that the simulation by Equations (1) and (2) is in good agreement with the experimental result as shown in **Figure 6(b)**.

Acknowledgements

The work presented was carried out with the support of the National Science Council under grant NSC 101-2221-E-006-022. Its support is gratefully acknowledged.

References

- [1] Kyriakides, S. and Shaw, P.K. (1987) Inelastic Buckling of Tubes under Cyclic Bending. *ASME Journal of Pressure Vessel and Technology*, **109**, 169-178. <u>http://dx.doi.org/10.1115/1.3264891</u>
- [2] Corona, E. and Kyriakides, S. (1991) An Experimental Investigation of the Degradation and Buckling of Circular Tubes under Cyclic Bending and External Pressure. *Thin-Walled Structures*, **12**, 229-263. http://dx.doi.org/10.1016/0263-8231(91)90048-N
- [3] Vaze, S. and Corona, E. (1998) Degradation and Collapse of Square Tubes under Cyclic Bending. *Thin-Walled Structures*, 31, 325-341. <u>http://dx.doi.org/10.1016/S0263-8231(98)00018-4</u>
- [4] Corona, E., Lee, L.H. and Kyriakides, S. (2006) Yield Anisotropic Effects on Buckling of Circular Tubes under Bending. International Journal of Solids and Structures, 43, 7099-7118. <u>http://dx.doi.org/10.1016/j.ijsolstr.2006.03.005</u>
- [5] Limam, A., Lee, L.H. and Kyriakides, S. (2012) On the Collapse of Dented Tubes under Combined Bending and In-

ternal Pressure. International Journal of Solids and Structures, **55**, 1-12. http://dx.doi.org/10.1016/j.ijmecsci.2011.10.005_

- [6] Pan, W.F., Wang, T.R. and Hsu, C.M. (1998) A Curvature-Ovalization Measurement Apparatus for Circular Tubes under Cyclic Bending. *Experimental Mechanics*, 38, 99-102. <u>http://dx.doi.org/10.1007/BF02321651</u>
- [7] Lee, K.L., Pan, W.F. and Kuo, J.N. (2001) The Influence of the Diameter-to-Thickness Ratio on the Stability of Circular Tubes under Cyclic Bending. *International Journal of Solids and Structures*, 38, 2401-2413. http://dx.doi.org/10.1016/S0020-7683(00)00116-5
- [8] Lee, K.L., Pan, W.F. and Hsu, C.M. (2004) Experimental and Theoretical Evaluations of the Effect between Diameter-to-Thickness Ratio and Curvature-Rate on the Stability of Circular Tubes under Cyclic Bending. JSME International Journal, Series A, 47, 212-222. <u>http://dx.doi.org/10.1299/jsmea.47.212</u>
- [9] Chang, K.H. and Pan, W.F. (2009) Buckling Life Estimation of Circular Tubes under Cyclic Bending. *International Journal of Solids and Structures*, **46**, 254-270. <u>http://dx.doi.org/10.1016/j.ijsolstr.2008.08.024</u>
- [10] Lee, K.L., Hung, C.Y. and Pan, W.F. (2010) Variation of Ovalization for Sharp-Notched Circular Tubes under Cyclic Bending. *Journal of Mechanics*, 26, 403-411. <u>http://dx.doi.org/10.1017/S1727719100003968</u>
- [11] Lee, K.L. (2010) Mechanical Behavior and Buckling Failure of Sharp-Notched Circular Tubes under Cyclic Bending. Structural Engineering and Mechanics, 34, 367-376. <u>http://dx.doi.org/10.12989/sem.2010.34.3.367</u>
- [12] Lee, K.L., Hsu, C.M. and Pan, W.F. (2013) Viscoplastic Collapse of Sharp-Notched Circular Tubes under Cyclic Bending. Acta Mechanics Solida Sinica, 26, 629-641. http://dx.doi.org/10.1016/S0894-9166(14)60007-0