

# **Research of Inorganic Heat Transfer Element Starting Proprerty**

Qiangqiang Chen, Xi Chen, Xiaowei Zhang, Jing Li, Song Zhang, Quan Ma, Shuang Li

China Petroleum Engineering Co., Ltd., Beijing, China. Email: chenqiangqiang@dwell.cn

Received October 2013

## ABSTRACT

This article studies the wall temperature distribution of inorganic heat transfer element in different working conditions by experiments, and analyzes the impact of inclination angle, heating power, different kinds of cooling medium and different inlet temperature of cooling medium on the starting property of inorganic heat transfer element.

Keywords: Inorganic Heat Transfer Element; Starting Property; Inclination Angle; Heating Power; Cooling Medium

## **1. Introduction**

Just like heat pipe, inorganic heat transfer element is a high efficient heat transfer technique. The air preheater, heat recovery boiler and other equipment with this technique are successfully used in the waste heat recovery and heating process of petrochemical industry, and have made a conducive social, economic and environmental benefit.

Inorganic heat transfer technique provides a new kind of high efficient heat transfer element for the heat-exchange equipment, and also provides conditions for the design of heat-exchange equipment with high effectiveness and long-term life [1]. But in order to give full play to the good properties of inorganic heat transfer element and ensure the high effectiveness and long-term life operation of equipment, the element must be reasonably designed and have a good starting property. So the research of inorganic heat transfer element starting property is important to the reasonable design of inorganic heat transfer equipment.

### 2. Experimental Research

### 2.1. Experimental Material and Thermocouple Arrangement

The 1st and 2nd inorganic heat transfer elements are shown as the **Figures 1** and **2**.

## 2.2. Experimental Equipment

The experiment was according to the methods of "GB/T 14812-93 Heat transfer property test methods of gravity heat pipe" [2], and set up a complete heat transfer property experiment table. The experiment table was con-

sisted of test rig leg, inorganic heat transfer element, heat preservation system, cooling medium circulatory system and appropriate measuring system, which are as shown in **Figure 3**.

In the above picture: 1—Test rig leg; 2—Electric heating pipe jacket; 3—Thermal insulation layer; 4—Inorganic heat transfer element; 5—Hinge pipe-host plate; 6—Cooling medium jacket; 7—Temperature measuring point of thermocouple; 8—Rock wool thermal insulation layer; 9—Slider lock equipment; 10—Pressure-regulating heating control box; 11—Low level constant temperature water box; 12—Water pump A; 13—High level water box; 14—Inlet valve; 15—Flowmeter; 16—Inlet thin copper sheet; 17—Outlet thin copper sheet; 18— Outlet valve; 19—Water box; 20—Control valve; 21— Water pump B; 22—Temperature measuring computer and indicating instrument.

# 2.3. Measurement of Medium Temperature in the Pipe of Element

The inorganic heat transfer elements used in experiment

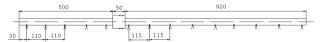


Figure 1. Geometric dimension and thermocouple arrangement of 1st inorganic heat transfer element.



Figure 2. Geometric dimension and thermocouple arrangement of 2nd inorganic heat transfer element.

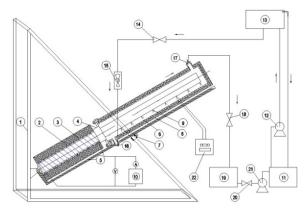


Figure 3. Sketch map of experimental equipment.

are in isolation, so the temperature cannot be measured by inserting armored thermocouple into the pipe. Since the heat release of adiabatic section and the wall resistance is small, so the error of using the wall temperature of adiabatic section to replace the temperature of working medium in pipe is small, we can consider the average wall temperature of adiabatic section as the temperature of medium in the element [3,4].

#### 2.4. Inner Wall Temperature of Inorganic Heat Transfer Element

The inner wall temperature of inorganic heat transfer element can be calculated by subtracting the temperature drop of pipe thickness from the temperature of outer wall, or adding up the two temperatures.

Heating section:

$$T_{wei} = T_{weo} - \frac{Q_e \ln(d_o / d_i)}{2\pi\lambda L}$$
(1)

Cooling section:

$$T_{wci} = T_{wco} + \frac{Q_c \ln(d_o / d_i)}{2\pi\lambda L_c}$$
(2)

In the above equation,  $T_{wei}$  is the inner wall temperature of heated end, °C;  $T_{wci}$  is the inner wall temperature of cooled end, °C;  $T_{weo}$  is the outer wall temperature of heated end, °C;  $T_{weo}$  is the outer wall temperature of cooled end, °C;  $T_e$  is the length of heated end, m;  $L_c$  is the length of cooled end, m;  $d_o$  is the external diameter of pipe;  $d_i$  is internal diameter of pipe,m;  $\lambda$  is the thermal conductivity of pipe wall, W/(m·°C);  $Q_e$  is the heat transfer quantity of heated end, W;  $Q_c$  is the heat transfer quantity of cooled end, W,  $Q_e = Q_c$ .

#### 3. Experimental Results and Analysis

#### 3.1. Starting Property of Element with Small Inclination Angle

Experiment condition: Heating power Q = 250 W; Inlet

temperature of cooling medium  $T_g = 15^{\circ}C$ ; Flow quantity of cooling medium  $G_{water} = 100$  L/h; Inclination angle  $\theta = 0^{\circ} - 7^{\circ}$ . The starting property of inorganic heat transfer element is as shown in **Figure 4**.

As shown, when the inclination angle  $\theta$  is 0°, the adiabatic section temperature of inorganic heat transfer element is gradually rising, which rises from room temperature to 166°C within 25 minutes. This is because that the heat transfer element cannot be started normally, the heat transferred to the heat end cannot be brought by the cooling medium effectively, so it will raise the temperature. We find that when the inclination angle  $\theta$  is 1°, 2°, 3° and 4°, the heat transfer element also cannot be started normally, just like the curve of 0°; When the inclination angle  $\theta$  is 5° and 7°, the heat transfer element can be started normally.

#### 3.2. Starting Property of Element with Big Inclination Angle

Experiment condition: Heating power Q = 500 W; Inlet temperature of cooling medium  $T_g = 15^{\circ}C$ ; Flow quantity of cooling medium G water = 100 L/h; Inclination angle  $\theta$  are 90°, 45° and 15°. The starting property of inorganic heat transfer element is as shown in **Figure 5**.

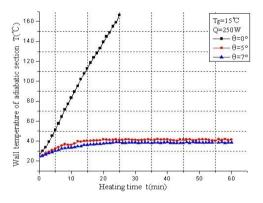


Figure 4. Starting property of inorganic heat transfer element with small inclination angle.

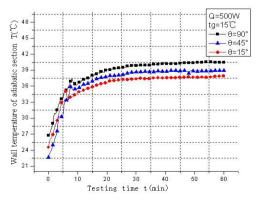


Figure 5. Starting property of inorganic heat transfer element with big inclination angle.

L/h; Same heating power Q = 1000 W; Different inlet temperature of cooling water ( $T_g = 20^{\circ}C$ ,  $30^{\circ}C$ ). Study the starting property of inorganic heat transfer element. The results are as shown in **Figure 7**.

> As shown, the wall temperature of adiabatic section with different inlet temperature of cooling medium are in the same changing trend, and all have a temperature drop inflection point on the curve where the temperature is 38°C. With higher inlet temperature of cooling medium, the surface temperature of adiabatic section rises faster, the curve slope is bigger, and the inflection point temperature is higher. The higher of the cooling medium inlet temperature, the faster of the element starting and the higher of the relevant temperature under stable state.

#### 3.5. Starting Property of Element with Different Kinds of Cooling Medium

Experiment condition: Same inclination angle  $\theta = 90^{\circ}$ ; Same heating power Q = 500 W; Same flow quantity of cooling medium G water = 200 L/h; Same inlet temperature of cooling medium T<sub>g</sub> = 20°C. Study the starting property of inorganic heat transfer element with different kinds of cooling medium (oil and water). The results are as shown in **Figure 8**.

As shown, when the oil is used as the cooling medium, within the first 10 minutes of heating, the temperature rises faster, and the relevant temperature under stable state is higher than the temperature when the water is used. This is because the specific heat of oil is much smaller than water, it needs to increase more temperature than water when transfers the same quantity of heat, so the temperature of inner medium is much higher.

#### 4. Conclusions

1) When the inclination angle  $\theta$  is 5° and above 5°, the inorganic heat transfer element can be started normally, and reach a stable state at about the 25th minutes when continuously heated.

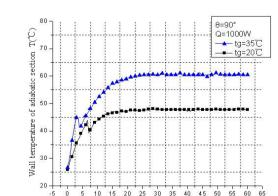


Figure 7. Starting property with different inlet temperature of cooling medium.

Testing time t(min)

As shown, when the inclination angle  $\theta$  are 90°, 45° and 15°, the starting property of inorganic heat transfer element is good. The characters: When the heating power is Q = 500 W, during the first 10 minutes of heating, the surface temperature of inorganic heat transfer element rises quickly, then drops in a small range (generally 2°C ~ 3°C) when reaches a certain temperature (about 38°C), which is the inflection point on the curve; During 10 ~ 15 minutes, the temperature raise is gentle gradually; At about the 25th minutes, the temperature is keeping a stable value, we can believe that the inorganic heat transfer element is started totally and in a stable working state.

#### **3.3. Starting Property with Same Inclination** Angle and Different Heating Power

Experiment condition: Inclination angle  $\theta$  is 45°; Inlet temperature of cooling water T<sub>g</sub> = 15°C; Flow quantity of cooling water Gwater = 100 L/h; Study the starting property of inorganic heat transfer element when the heating power are 250 W, 500 W and 1000 W. The results are as shown as **Figure 6**.

As shown, the wall temperatures of adiabatic section under different heating power are in a same changing trend, and all have a temperature drop inflection point on the curve where the temperature is about  $38^{\circ}$ C, which is the same as **Figure 5**. With higher power, the surface temperature of adiabatic section rises faster, the curve slope is bigger, and the inflection point temperature is higher; Then the temperature rises slowly, and gradually reaches a stable state; The bigger of the heating power, the higher of the adiabatic section surface temperature under stable state.

#### 3.4. Starting Property of Element with Different Temperature of Cooling Medium

Experiment condition: Same inclination angle  $\theta = 90^{\circ}$ ; Same flow quantity of cooling medium G water = 150

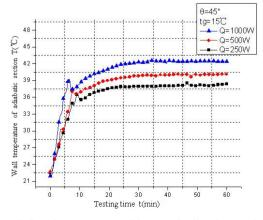


Figure 6. Starting property with same inclination angle and different heating power.

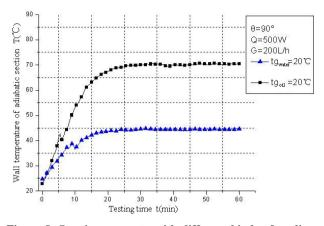


Figure 8. Starting property with different kinds of cooling medium.

2) When the inclination angle  $\theta$  is 0° to 4°, the inorganic heat transfer element cannot be started normally.

3) With the same inclination angle, the higher of the heating power, the better of the starting property, while the higher of the adiabatic section surface temperature

under the stable state; The higher of the cooling medium inlet temperature, the faster of the element starting, and the higher of relevant temperature under stable state.

4) When oil is used as the cooling medium, the starting property is better than water, but the relevant temperature under stable state is higher than the temperature when water is used as the cooling medium.

#### REFERENCES

- [1] Z. Yu, "Prospectus of Application for Invention Patent-Superconductor Transfer Element," 1999.
- [2] GB/T 14812-93, "Heat Transfer Property Test Methods of Gravity Heat Pipe."
- [3] Z. D. Nan, "Thermodynamic Property of High Efficient Heat Pipe Heat-Transfer Fluid and the Research of High Efficient Heat-Transfer Mechanism," Postdoctoral Degree Thesis of Dalian Institute of Chemical Physics, *Chinese Academy of Sciences*, 2003.
- [4] W. Chen and J. Zhuang, "The Inorganic Heat Transfer Technique and Element Analysis," *Energy Research & Utilization*, 2000.