Short-and long-term health implications of surgical intensive care in the elderly

Stefan Utzolino*, Philipp A. Ober, Magnus Kaffarnik, Andreas Fischer, Ulrich T. Hopt, Peter K. Baier

Department of General Surgery, Surgical ICU, University of Freiburg, Freiburg im Breisgau, Germany *Corresponding Author: <u>stefan.utzolino@uniklinik-freiburg.de</u>

Received 17 August 2010; revised 1 October 2010; accepted 8 October 2010

ABSTRACT

Background: Treatment of elderly patients on intensive care units is an increasing challenge all over the world. Objectives: To evaluate shortterm survival and long-term quality of life implications of intensive care for the elderly. Methods: Retrospective analysis of 314 patients 75 years of age or more requiring over 48 hours of intensive care. Results: In multivariate analysis, significant risk factors for mortality were chronic renal impairment (OR for survival 0.30, p < 0.001) and chronic obstructive pulmonary disease (OR 0.48, p = 0.003), pneumonia (OR for non-surviving 3.01, p < 0.001), or thrombosis (OR 1.89, p = 0.003); sepsis was not (OR 1.96, p = 0.055). Therapeutic measures associated with mortality were ventilator therapy > 24 h (OR 4.5), hemodialysis (OR 6.8), and vasopressor therapy (OR 2.5, p < 0.001 for each). A health survey questionnaire in an up to 60-month follow-up of 28 patients revealed considerably lower physical subscores of our patients compared to the general elderly population. Conclusions: Elderly patients benefit from intensive care in terms of survival. Complications are frequent, as are severe consequences for long-term quality of life. Short-term mortality in elderly intensive care patients correlates most closely to preexisting disease, not age.

Keywords: Surgical Intensive Care; Aged; Frail Elderly; Quality of Life; General Surgery; Concomitant Disease

1. INTRODUCTION

With the general population getting older and older, physicians in general and intensivists in particular are having to treat more elderly patients every year. Over 40% of the Germans will be older than 60 years in 2050 [1]. According to the National Hospital Discharge Survey in 1999, patients age 65 years and older constituted 12% of the population, yet used 48% of inpatient care days and contributed to 40% of hospital discharges [2]. Intensive care is expensive, so there is continuous discussion about the allocation of resources, with health care systems chronically short of funds all over the world. There is thus concern about whether offering intensive care to very old patients is a justifiable investment. Short-term survival is a priority, as are the longterm health consequences and quality of life (QoL) after treatment on an intensive care unit (ICU). To date, there are no therapy restrictions at all in Germany. We aimed to study mortality and survival in patients > 74 years admitted to the surgical ICU of a university hospital. Secondly, we aimed to determine the differences in QoL by administering the Short Form 36 (SF-36) QoL questionnaire to a subgroup of survivors and comparing their responses with standardized results from the general population of Germany. We hypothezised that increasing age correlates with a worse short-term outcome and longer ICU-therapy, but that long-term QoL is comparable with the general population.

2. MATERIALS AND METHODOLOGY

From January 1, 2001 to December 31, 2004 we treated 1, 346 patients of age 75 years or more on admission to our 20-bed surgical ICU. Most were admitted for routine surveillance after elective surgery and usually discharged within 24 hours. 314 patients whose stay was over 48 hours in the ICU were defined as needing prolonged intensive care. They were eligible for this study. We collected data from electronically-filed records for this retrospective analysis. The study was approved at the local IRB (University of Freiburg, Germany).

The Acute Physiology And Chronic Health Evaluation 2 (APACHE 2) score on admission was calculated as a prognostic tool in all patients [3,4]. The Therapeutic Intervention Scoring System (TISS) was used in its reduced form, with only 10 parameters measured daily. This core-10-TISS is a component of the German reim-

Copyright © 2010 SciRes.

1406

bursement system of intensive care [5-7].

Patients still alive in December 2005 were contacted and sent the German translation of the Short Form 36 (SF-36) OoL questionnaire. The SF-36 is a multipurpose, short-form health survey with only 36 questions. It yields an 8-scale profile of functional health and well-being scores, as well as psychometrically-based physical and mental health summary measures and a preference-based health utility index. It is a generic measure, as opposed to one that targets a specific age, disease, or treatment group. Accordingly, the SF-36 has proven useful in surveys of general and specific populations, comparing the relative burdens of diseases, and in differentiating the health benefits produced by a wide variety of treatments. A score between zero (poorest health) and 100 (optimum health) can be achieved. Sub-scores according to functional groups allow the differentiated estimation of health impairment, as described elsewhere [8-10].

We compared our patients' test results with standardized results of the general population aged over 70 years, as evaluated by Bullinger *et al.* in 4,741 persons living in Germany [11].

Complications: "Sepsis" means severe sepsis (organ dysfunction and/or septic shock) according to the surviving sepsis campaign definitions. We diagnosed "pneumonia" if the clinical pulmonary infection score (CPIS) [12] yielded > 6 points. This score was applied regardless of mechanical ventilation. "Acute renal failure" is defined as oliguria (< 400 ml/24 h) or increase in serum

creatinine of $\geq 50\%$ in 24 h. "Urinary tract infection" means symptomatic infection with bacteriological confirmation. "Surgical complications" include wound infection, bleeding from the surgical site, fascia disruption, and anastomotic leakage.

2.1. Statistical Analysis

Statistical Package for the Social Sciences (Version 15.0 SPSS Inc., Chicago, IL, USA) software was used for statistical analysis. Data are presented as mean \pm standard deviation (SD). Survival was analyzed by the Kaplan-Meier method. Probability of survival was compared by using the log-rank test. We used the Cox logistic regression method for multivariate analysis. To compare independent parameters, we used the Spearman correlation test. Differences between groups were calculated by the Mann-Whitney U-test and the Wilcoxon test as appropriate.

3. RESULTS

Mean age was 80.9 ± 5.1 years, median age was 80 (75-96). 54/314 (17.2%) of the patients died on the ICU. 27/314 (8.6%) died later on the general ward. 233 patients (74.2%) were discharged home or to a nursing facility. Of these, 114 (36.3%) were alive at the end of our data collection period (60 months). The overall survival dropped strongly during the first year, but remained constant after 40 months (**Figure 1**). The mean duration of follow-up was 15.9 ± 17 months.

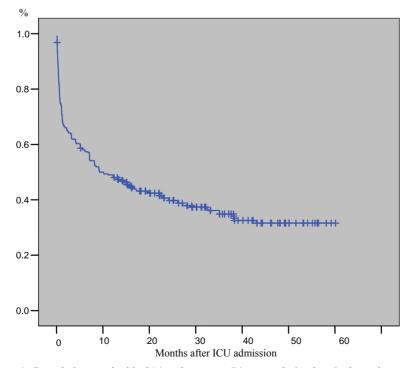


Figure 1. Cumulative survival in 314 patients over 74 years admitted to the intensive care unit.

All 114 patients alive in December 2005 could be contacted. They were sent the SF36 QoL questionnaire. We received 73 questionnaires back. In another 9 cases, relatives telephoned, informing us that the former patient could not complete the questionnaire because of dementia. 13 returned with no identification, and 32 were incomplete. Thus only 28 forms remained for analysis.

The 28 patients eligible for analysis did not differ from the rest of the survivors in any category: not in age, nor in length of hospital stay, ICU length of stay, APACHE 2 score, or core-10-TISS score (p > 0.15 for all parameters). None of the diagnoses, no complication and no procedure demonstrated an influence on the return of our questionnaire.

The questionnaire revealed profound impairment in our patients' physical scores (**Table 1**) compared to the general aged population. Less pronounced, but also present were lower estimations of general health and mental scores.

Suffering from any complication was correlated with a significantly lower score in emotional role (75 vs. 31 points, p = 0.009), but in no other SF-36 sub-score. Seven out of eight SF-36 sub-scores were significantly higher in those patients who had had an arterial line. Former vasopressor therapy was associated with slightly lower physical sub-scores, but better self-assessment in mental sub-scores and the general health score (data not shown). Pre-existing cardiac disease was significantly associated with lower scores for physical functioning (29 vs. 40, p = 0.017), and the physical role (15 vs. 54, p = 0.041).

The main indications for admission in all 314 patients were surgery for gastrointestinal malignancies, or emergencies (**Table 2**). 16% were trauma patients.

Table 1. Results of the short-form 36 questionnaire of the evaluable study patients (n = 28) compared with data from the general population over 70 years of age [10]. maximum value is 100 for each parameter. percentiles: e.g. 25% of the study patients had a physical functioning value under 5, 50% under 30, 75% under 50, and so on.

Study patients		Physical func- tioning	Physical role	Bodily pain	General health	Vitality	Social function- ing	Emotional role	Mental health
Mean		33.03	25.89	45.00	43.75	43.21	66.96	51.19	64.00
	25	5	.00	14	25	26	37	.00	48
Percentiles	50	30	.00	41	45	40	68	50	70
	75	50	25	71	65	58	100	100	83
General population		Physical functioning	Physical role	Bodily pain	General health	Vitality	Social func- tioning	Emotional role	Mental health
Mean		58.59	62.16	64.2	55.3	53.91	83.94	83.04	71.41
	25	35	25	41	35	35	75	100	56
Percentiles	50	55	75	62	52	50	87.5	100	72
	75	80	100	100	72	70	100	100	84

Table 2. Indication for admission to the ICU in 314 patients.

	n	%
Gastrointestinal malignancy	92	29
Ileus or bowel ischaemia	31	10
Visceral perforation	28	9
Gastrointestinal bleeding	26	8
Visceral inflammation	21	7
Surgical complication	16	5
Hip fracture	27	9
Polytrauma	22	7
Other	25	8

Copyright © 2010 SciRes.

These patients presented numerous comorbidities; the most frequent were cardiac, respiratory, neurological (mostly dementia), and diabetes (**Table 3**). Therapeutic measures included 24% needing mechanical ventilation (mean duration 5.7 + / -3.6 days), 35% were on vaso-pressors for more than one hour (mean duration 5.4 + / -4.2 days), and 57% underwent a transfusion of blood components (at least 2 units of packed red cells or 2 units of fresh-frozen plasma). Only one of 11 attempted resuscitations after cardiac arrest was successful.

Many patients developed complications in the ICU (**Table 4**), infections leading by far in 142/314 patients (45%), 70 of which were pneumonia (22%). A surgical complication occurred in 65 patients (75% were post-operative patients).

Of the pre-existing diseases, only two turned out to be statistically significant risk factors for mortality in multivariate analysis; namely chronic renal impairment (OR 3.35, p < 0.001), and chronic obstructive pulmonary disease (OR 3.04, p = 0.003).

Of the complications suffered in the ICU, acute kidney failure correlated strongly with mortality, as did pneumonia and sepsis in univariate analysis of the entire follow-up period. (**Table 4**). Nevertheless, only pneumonia (OR 3.01, p < 0.0001) and thromboembolism (OR 1.89, p = 0.003) remained independent predictors of mortality in multivariate analysis. Sepsis narrowly missed significance (OR 1.96, p = 0.055).

The need for the following therapeutic measures correlated closely with mortality: hemodialysis, vasopressors, mechanical ventilation, and having an arterial line (**Table 5**). Multivariate analysis left only mechanical ventilation as an independent factor (OR for survival 0.27, p < 0.001).

Mean length of ICU stay was 8.53 ± 8.63 days (range, 2-78). 25% of patients had an ICU length of stay of less than 4 days, and 25% one of over 9 days.

Mean APACHE 2 score (admission time) was 15.5 ± 5.1 (range, 6-38). Because we enrolled only patients 75

Table 3. Pre-existing disease in 314 patients on admission tothe ICU.

	n	%
	n	70
Coronary heart disease	109	35
Cardiac insufficiency \geq NYHA 2	93	30
Arterial occlusive disease	28	9
Any malignancy	137	44
Renal insufficiency	61	19
Chronic respiratory disease	109	35
Diabetes	93	30
Neurological / psychiatric disorder	122	39
Alcoholism	10	3
Other	69	22

Table 4. Odds ratios (OR) for mortality for complications suf-
fered during ICU stay, univariate analysis. $n = 314$.

	n	OR	95% confidence interval	р
Pneumonia	70	4.1	2.1-8.2	< 0.001
Sepsis	28	5.5	1.6-18.5	< 0.001
Acute renal failure	42	4.2	1.7-10.3	< 0.001
Urinary tract infection	29	0.5	0.2-1.3	1.0
Surgical complication	65	0.9	0.5-1.5	0.48
Decubitus	13	2.1	0.5-18.3	0.06
Venous thromboembolism	6	0.6	0.1-1.5	0.48
Delirium	36	0.7	0.4-1.9	0.54
Any complication		1.3	0.8-2.1	0.57

Table 5. Odds ratios (OR) for hospital mortality associated with the rapeutic measures during ICU stay, univariate analysis. n = 314.

	n	OR	95% confidence interval	р
Ventilator therapy (> 24 h)	75	4.5	3.1-6.7	< 0.001
Haemodialysis	17	6.8	2.5-18.8	< 0.001
Vasopressor therapy	109	2.5	1.9-3.3	< 0.001
Arterial line	200	1.3	1.1-2.5	0.003
Transfusion	177	1.4	1.2-1.7	0.001
Any surgery	236	1.1	0.9-1.2	0.3

years or older, 6 age points are always present. Mean APACHE 2 score was significantly higher in non-survivors than in survivors (**Figure 2**).

Mean core-TISS-10 score was 46.2 ± 77.9 . Median was 20 (range, 0-582) over the entire ICU stay. The median daily score per patient was 3.9 ± 4.7 . Mean core-TISS-10 score also was significantly higher in non-survivors than in survivors (**Figure 3**).

4. DISCUSSION

Of our cohort's patients 17.2% died on the ICU and 8.6% during the same hospital stay on a general ward. One year after admission, 48% were still alive. After 24, 36, and 48 months survival rates were 40%, 35%, and 32%, respectively. These results correlate well with data published elsewhere [13-15].

Generally speaking, the probability of surviving ICU admission diminishes with age, but this is no longer true beyond a certain age. Pocard *et al.* [16] reported a mortality rate of 8.5% in 182 surgical ICU patients under 75 years of age, compared with a 20% mortality rate in patients over 75 years. As in other collectives, an age over 75 years alone no longer affected survival rates [17-19]. In our patients, complications were associated with sev-

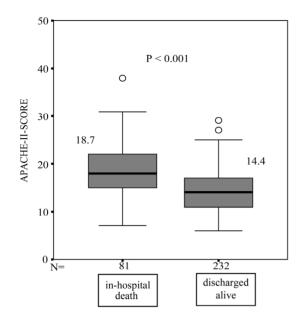


Figure 2. Mean APACHE 2-scores whether discharged alive or not, n = 313.

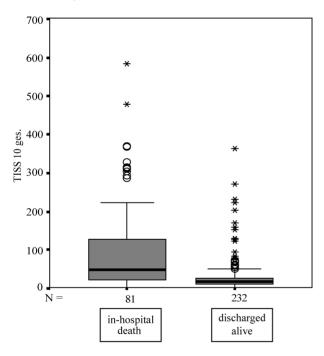


Figure 3. Mean core TISS-10 counts whether discharged alive or not, n = 313.

eral ICU indicators, such as core TISS-10, vasopressors, haemodialysis, and mechanical ventilation, but not with age (**Table 5**). Very old patients demonstrate survival similar to the younger "oldies". Here, survival is determined by biological rather than calendaric age, as determined by coexisting disease and APACHE score. In more than 13,000 patients over age 70, Wilson *et al.* [20]

demonstrated that the severity of disease and health status are nearly independent of age.

It has been repeatedly shown that one-third of all those over 65 years suffer from 3 to 4 chronic diseases, and almost all of those over 80 have at least one chronic disease [21]. In Pocard's study, 93% had documented chronic disease, and so did 99% of the patients in our cohort.

As evident from our data, Perdue et al. [22] found that pre-existing heart, lung, or kidney disease had a pronounced impact on mortality in more than 5,000 patients. They also observed that gastrointestinal and infectious complications influence outcomes, something not apparent in our patients. In a study of Torres et al., comorbidity was the strongest predictor of long-term mortality in patients 65 years or over treated on an intermediate care unit [23]. In an attempt to develop quality indicators for perioperative care in elderly surgical patients, McGory et al. [24] found a high impact of comorbidity. The high mortality rate of trauma patients is striking in our study (40.7% for hip fracture, 35.3% for other fractures). The Scottish Hip Fracture Audit database revealed outcomes in elderly patients being dependent on co-morbidity, but not on management [25]. Evidently, elderly trauma patients requiring prolonged intensive care present a group at very high risk, especially when very old. The usual elderly patient with a hip fracture stays in the ICU for only one night postoperatively. Those patients that require a prolonged stay due to co-morbidity have a high mortality rate in our cohort.

Neurological disease, predominantly dementia and to a certain degree transient delirium, significantly reduced long-term survival in our patients. There was no influence on ICU or hospital mortality. Pisani [26] also stated that dementia did not reduce ICU survival in elderly patients, but Hamrick [27] found that it did so in patients with delirium. As described in numerous publications [28-30], sepsis and multiple organ failure are the most important determinants of mortality in geriatric trauma patients. In our study, patients with pneumonia had a significantly elevated risk of death (OR 4.11) and had a longer ICU length of stay. Due to our study's retrospective character, we cannot differentiate between complications as a reason for or a sequel to prolonged ICU stay.

Surgical complications, wound infections, and colonization with multiple drug-resistant rods had no impact on mortality in our predominantly (75%) surgical patients. Although often observed elsewhere [31], colonization with multiple drug-resistant rods had neither an influence on hospital nor ICU length of stays, nor on long-term survival.

The aforementioned incidence of complications did not correlate with age in our patients, but it did so with

Copyright © 2010 SciRes.

		Age (y)	Hospital LOS	APACHE	TISS 10 total	TISS median	Ventilator days	Dialysis days	Vaso- presssor days
	no	80.9	6.4	14.5	28.0	3.4	0.6	0.1	0.9
Pneumonia	yes	80.8	16.3*	18.9*	110.3*	5.8*	4.2*	1.0*	5.3*
Dauchitur	no	80.9	8.1	15.3	43.0	3.9	1.3	0.2	1.6
Decubitus	yes	80.3	18.0	19.5*	110.2*	3.8	2.8	2.4*	7.9*
Quantization and in the stimu	no	81.0	7.3	15.5	39.2	3.9	1.2	0.2	1.5
Surgical complication	yes	80.2	13.4*	15.4	74.3*	4.0	2.1	0.7*	3.4*
Delirium	no	80.9	8.6	15.4	46.9	4.1	1.4	0.3	1.9
Deimum	yes	80.8	8.6	16.3	44.8	3.1	1.2	0.2	1.8
Ci-	no	81.0	7.2	14.9	34.8	3.4	0.9	0.1	1.2
Sepsis	yes	79.2	22.3*	21.8*	165.4*	9.2*	5.9*	1.7*	8.8*
Acute renal failure	no	81.0	7.0	14.7	30.7	3.2	0.8	0.0	1.0
Acute renar familie	yes	77.6	19.0*	20.2*	148.1*	8.7*	5.3*	1.7*	7.6*
Any complication	no	80.9	5.7	14.3	23.3	3.2	0.5	0.1	0.7
Any complication	yes	80.8	11.0*	16.6*	66.4*	4.6	2.2*	0.4	2.9*

Table 6. Mean values of intensive care parameters whether suffering from a distinct complication or not.

* denotes p < .05 for the difference as calculated by the Mann-Whitney U-test; APACHE = Acute Physiology and Chronic Health Evaluation 2 score; TISS = Therapeutic Intervention and Scoring System; LOS = Length of Stay (days).

the APACHE 2 score on admission and with pre-existing disease. We found a significant correlation between COPD and wound infection, and between COPD and sepsis. These observations accommodate easily the hypothesis of co-morbidities as important determinants of outcome. Hospital discharge alive correlated with the APACHE 2 score, core-TISS-10 score, ventilator days, vasopressor days and days with haemodialysis (**Table 6**), but not with age.

The results of our questionnaire show a remarkably reduced quality of life in our post-ICU elderly patients compared with an average matched population. This is true above all for the physical or bodily items of the SF36. 75% of our patients have a physical functioning score below 50 points, whereas the mean score in the general population in elderly patients is 58. Only 25% of the general population has a score under 35, compared with our patients' average score of 33. We obtained similar results for physical role and bodily pain. Indeed, our patients' results lie consistently within the range of the 25-percentile in the general elderly population. Other investigators, however, reported fair to good cognitive and physical functioning in survivors of surgical ICU treatment at the age of 80 or more [32]. Kaarlola et al. observed high mortality and substantially worse outcomes as measured in quality-adjusted life-years (QALYs) in ICU patients over 65 compared to younger ICU patients [33]. On the other hand, the higher scores for mental health and emotional role may indicate that our patients adapt well to physical disabilities. Merlani *et al.* reported a decrease in quality of life in their study including 141 elderly surgical ICU patients, and 81% of the survivors lived at home 2 years after discharge [34]. The phenomenon of subjectively-reported better health than measured by objective criteria in the elderly was described in 1993 by Rockwood *et al.* [35].

There are conflicting results about long-term intensive-care outcomes in the elderly [36-40], and the delivery of ICU treatment in these patients is under intense debate [41-44]. The main drawbacks of our study are its retrospective character, which only permits hypotheses about causality, and the disappointingly low number of returned questionnaires. The latter, however, is certainly due to the numerous deceased or disabled patients, reflecting the burden of the post-ICU course in the elderly. Baldwin et al. [45] assessed the quality of life of general adult ICU survivors using the SF-36 at only 4 months post ICU. After this short period in a non-geriatric cohort only 65 of 175 questionnaires had sufficient data for analysis. It is possible that those able or willing to send back the questionnaire present a positive selection, so that overall outcome results might be even worse. Further, most of our patients were intermediate care patients, as reflected by the low APACHE 2 scores. Our results

5. CONCLUSION

Age alone does not imply a worse outcome in surgical ICU patients over 74 years of age. The development of pneumonia is an independent predictor of mortality. The main determinant of mortality is pre-existing disease. Quality of life after discharge may be dramatically impaired, even in a mixed intermediate care or critically ill older population. Further research is needed to address the long-term health implications of ICU treatment in the elderly.

REFERENCES

- Statistisches bundesamt (federal bureau of statistics germany). <u>http://www.destatis.de/jetspeed/portal/cms/</u>
- [2] Etzioni, D.A., Liu, J.H., Maggard, M.A. and Ko, C.Y. (2003) The aging population and its impact on the surgery workforce. *Annals of Surgery*, 238, 170-177.
- [3] Knaus, W.A., Draper, E.A., Wagner, D.P. and Zimmerman, J.E. (1985) Apache ii: A severity of disease classification system. *Critical Care Medicine*, **13**, 818-829.
- [4] Knaus, W.A., Zimmerman, J.E., Wagner, D.P., Draper, E.A. and Lawrence, D.E. (1981) Apache-acute physiology and chronic health evaluation: A physiologically based classification system. *Critical Care Medicine*, 9, 591-597.
- [5] German Institute of Medical Documentation and Information. <u>http://www.dimdi.de</u>
- [6] Cullen, D.J., Civetta, J.M., Briggs, B.A. and Ferrara, L.C. (1974) Therapeutic intervention scoring system: A method for quantitative comparison of patient care. *Critical Care Medicine*, 2, 57-60.
- [7] Miranda, D.R., De Rijk, A. and Schaufeli, W. (1996) Simplified therapeutic intervention scoring system: The tiss-28 items-results from a multicenter study. *Critical Care Medicine*, 24, 64-73.
- [8] Ware, J.E. and Sherbourne, C.D. (1992) The mos 36-item short-form health survey (sf-36). I. Conceptual framework and item selection. *Medical Care*, **30**, 473-483.
- [9] Mchorney, C.A., Ware, J.E., Rogers, W., Raczek, A.E. and Lu, J.F. (1992) The validity and relative precision of mos short-and long-form health status scales and dartmouth coop charts. Results from the medical outcomes study," *Medical Care*, **30**, 253-265.
- [10] Garratt, A.M., Ruta, D.A., Abdalla, M.I., Buckingham, J.K. and Russell, I.T. (1993) The sf36 health survey questionnaire: An outcome measure suitable for routine use within the nhs? *British Medical Journal*, **306**, 1440-1444.
- [11] Bullinger, M.K.I. (1994) Sf 36-fragebogen zum gesund-

heitszustand-handlungsanweisungen.

- [12] Singh, N., Rogers, P., Atwood, C.W., Wagener, M.M. and Yu, V.L. (2000) Short-course empiric antibiotic therapy for patients with pulmonary infiltrates in the intensive care unit. A proposed solution for indiscriminate antibiotic prescription. *American Journal of Respiratory and Critical Care Medicine*, **162**, 505-511.
- [13] Campion, E.W., Mulley, A.G., Goldstein, R.L., Barnett, G.O. and Thibault, G. E. (1981) Medical intensive care for the elderly. A study of current use, costs, and outcomes. *Journal of the American Medical Association*, 246, 2052-2056.
- [14] Dragsted, L. and Qvist, J. (1989) Outcome from intensive care. Iii. A 5-year study of 1308 patients: Activity levels," *European Journal of Anaesthesiol*, 6, 385-396.
- [15] Bo, M., Massaia, M., Raspo, S., Bosco, F., Cena, P., Molaschi, M. and Fabris, F. (2003) Predictive factors of inhospital mortality in older patients admitted to a medical intensive care unit. *Journal of the American Geriatrics Society*, **51**, 529-533.
- [16] Pocard, M., Frileux, P., Vaillant, J.C., Ollivier, J.M., Gentil, B. and Parc, R. (2001) Intensive care after digestive surgery: The outcome in elderly patients. *Annales de Chirurgie*, **126**, 127-132.
- [17] Kleinpell, R.M. and Ferrans, C.E. (1998) Factors influencing intensive care unit survival for critically ill elderly patients. *Heart Lung*, 27, 337-343.
- [18] Udekwu, P., Gurkin, B., Oller, D., Lapio, L. and Bourbina, J. (2001) Quality of life and functional level in elderly patients surviving surgical intensive care. *Journal of the American College of Surgeons*, **193**, 245-249.
- [19] Roche, V.M., Kramer, A., Hester, E. and Welsh, C.H. (1999) Long-term functional outcome after intensive care. *Journal of the American Geriatrics Society*, **47**, 18-24.
- [20] Wilson, M.T., Crawford, K.L. and Shabot, M.M. (2000) Intensive care unit outcomes of surgical centenarians: The "Oldest old" Of the new millennium. *American Surgery*, 66, 870-873.
- [21] Pellicane, J.V., Byrne, K. and Demaria, E.J. (1992) Preventable complications and death from multiple organ failure among geriatric trauma victims. *Journal of Trauma*, 33, 440-444.
- [22] Perdue, P.W., Watts, D.D., Kaufmann, C.R. and Trask, A.L. (1998) Differences in mortality between elderly and younger adult trauma patients: Geriatric status increases risk of delayed death. *Journal of Trauma*, **45**, 805-810.
- [23] Torres, O.H., Francia, E., Longobardi, V., Gich, I., Benito, S. and Ruiz, D. (2006) Short- and long-term outcomes of older patients in intermediate care units. *Intensive Care Medicine*, **32**, 1052-1059.
- [24] Mcgory, M.L., Kao, K.K., Shekelle, P.G., Rubenstein, L.Z., Leonardi, M.J., Parikh, J.A., Fink, A. and Ko, C.Y. (2009) Developing quality indicators for elderly surgical patients. *Annals of Surgery*, **250**, 338-347.
- [25] Holt, G., Smith, R., Duncan, K., Hutchison, J.D. and Gregori, A. (2008) Outcome after surgery for the treatment of hip fracture in the extremely elderly. *Journal of Bone and Joint Surgery*, **90**, 1899-1905.
- [26] Pisani, M.A., Redlich, C.A., Mcnicoll, L., Ely, E.W., Friedkin, R.J. and Inouye, S.K. (2005) Short-term outcomes in older intensive care unit patients with dementia. *Critical Care Medicine*, 33, 1371-1376.

Copyright © 2010 SciRes.

Openly accessible at http://www.scirp.org/journal/HEALTH/

- [27] Hamrick, I., Weiss, G., Lippert, H. and Meyer, F. (2005) Geriatric problems in the perioperative management of surgical interventions. *Zentralbl Chir*, **130**, 41-47.
- [28] Scalea, T.M., Simon, H.M., Duncan, A.O., Atweh, N.A., Sclafani, S.J., Phillips, T.F. and Shaftan, G.W. (1990) Geriatric blunt multiple trauma: Improved survival with early invasive monitoring. *Journal of Trauma*, **30**, 129-134; discussion 134-126.
- [29] Orwelius, L., Nordlund, A., Edell-Gustafsson, U., Simonsson, E., Nordlund, P., Kristenson, M., Bendtsen, P. and Sjoberg, F. (2005) Role of preexisting disease in patients' perceptions of health-related quality of life after intensive care. *Critical Care Medicine*, 33, 1557-1564.
- [30] Montuclard, L., Garrouste-Orgeas, M., Timsit, J.F., Misset, B., De Jonghe, B. and Carlet, J. (2000) Outcome, functional autonomy, and quality of life of elderly patients with a long-term intensive care unit stay. *Critical Care Medicine*, 28, 3389-3395.
- [31] Shurland, S., Zhan, M., Bradham, D.D. and Roghmann, M.C. (2007) Comparison of mortality risk associated with bacteremia due to methicillin-resistant and methicillin-susceptible staphylococcus aureus. *Infect Control Hosp Epidemiol*, 28, 273-279.
- [32] De Rooij, S.E., Govers, A.C., Korevaar, J.C., Giesbers, A.W., Levi, M. and De Jonge, E. (2008) Cognitive, functional, and quality-of-life outcomes of patients aged 80 and older who survived at least 1 year after planned or unplanned surgery or medical intensive care treatment. *Journal of the American Geriatrics Society*, 56, 816-822.
- [33] Kaarlola, A., Tallgren, M. and Pettila, V. (2006) Longterm survival, quality of life, and quality-adjusted lifeyears among critically ill elderly patients. *Critical Care Medicine*, 34, 2120-2126.
- [34] Merlani, P., Chenaud, C., Mariotti, N. and Ricou, B. (2007) Long-term outcome of elderly patients requiring intensive care admission for abdominal pathologies: Survival and quality of life. *Acta Anaesthesiol Scand*, **51**, 530-537.
- [35] Rockwood, K., Noseworthy, T.W., Gibney, R.T., Konopad, E., Shustack, A., Stollery, D., Johnston, R. and Grace, M. (1993) One-year outcome of elderly and young patients admitted to intensive care units. *Critical Care Medicine*, 21, 687-691.

- [36] Jandziol, A.K. and Ridley, S.A. (2000) Validation of outcome prediction in elderly patients. *Anaesthesia*, 55, 107-112.
- [37] Rellos, K., Falagas, M.E., Vardakas, K.Z., Sermaides G. and Michalopoulos A. (2006) Outcome of critically ill oldest-old patients (aged 90 and older) admitted to the intensive care unit. *Journal of the American Geriatrics Society*, 54, 110-114.
- [38] Akposso, K., Hertig, A., Couprie, R., Flahaut, A., Alberti, C., Karras, G.A., Haymann, J.P., Costa De Beauregard, M.A., Lahlou, A., Rondeau, E. and Sraer, J.D., (2000) Acute renal failure in patients over 80 years old: 25years' experience. *Intensive Care Medicine*, 26, 400-406.
- [39] Heijmeriks, J.A., Pourrier, S., Dassen, P., Prenger, K. and Wellens, H.J. (1999) Comparison of quality of life after coronary and/or valvular cardiac surgery in patients > or = 75 years of age with younger patients. *American Journal of Cardiology*, 83, 1129-1132.
- [40] Mittermair, R.P. and Muller, L.C. (2002) Quality of life after cardiac surgery in the elderly. *Journal of Cardiovascular Surgery* (Torino), 43, 43-47.
- [41] Szalados, J. E. (2004) Age and functional status as determinants of intensive care unit outcome: Sound basis for health policy or tip of the outcomes iceberg. *Critical Care Medicine*, **32**, 291-293.
- [42] Garrouste-Orgeas, M. and Carlet, J. (2005) Predicting whether the icu can help older patients: Score needed. *Critical Care*, 9, 331-332.
- [43] De Rooij, S.E., Abu-Hanna, A., Levi, M. and De Jonge, E. (2005) Factors that predict outcome of intensive care treatment in very elderly patients: A review. *Critical Care*, 9, 307-314.
- [44] Ranhoff, A.H., Rozzini, R., Sabatini, T., Cassinadri, A., Boffelli, S., Ferri, M., Travaglini, N., Ricci, A., Morandi, A. and Trabucchi, M. (2006) Subintensive care unit for the elderly: A new model of care for critically ill frail elderly medical patients. *Internal and Emergency Medicine*, 1, 197-203.
- [45] Baldwin, F.J., Hinge, D., Dorsett, J. and Boyd, O.F. (2009) Quality of life and persisting symptoms in intensive care unit survivors: Implications for care after discharge. *BMC Research Notes*, 2, 160.