

## Analysis on Some Physical and Chemical Properties of Oreke Dolomite Deposit

Jide Muili Akande<sup>1</sup>, Sunday Ayodele Agbalajobi<sup>2</sup>

<sup>1</sup>Department of Mining Engineering, Federal University of Technology, Akure, Nigeria <sup>2</sup>Department of Mineral Resources Engineering, Kwara State Polytechnic, Ilorin, Nigeria Email: akandejn@yahoo.com, ayodele2kid@gmail.com

Received November 10, 2012; revised January 3, 2013; accepted January 31, 2013

## ABSTRACT

The suitability of Oreke dolomite in Kwara State, Nigeria as a raw material for the manufacturing of refractories was investigated. The Oreke dolomite samples were mingled with feldspar, clay, and quartz to form a blend. The fifteen (15) Blend samples were moulded and analyzed for their chemical, physical and mechanical properties. The characterization was carried out in accordance with American Society of Testing and Material (ASTM). The blend samples were tested for various refractory properties such as bulk density, porosity, cold crushing strength, linear shrinkage, refractoriness and others like water absorption and compressive strength. The chemical composition of the Blend was determined, using X-Ray Fluorescence Spectrometer and the result shows that Silica is 60%, Alumina is 11.5%, Iron Oxide is 0.48%, Calcium Oxide is 10%, Magnesium is 6.4%, Alkali is 10.4%, and Loss of Ignition of the sample is 15.28%. The addition of 10% - 12% quart contents with dolomite of 20% - 25% contents complements the percentage of silica in the blend thereby improving the properties of the blend. The strength characterization shows that the Compressive Strength (mean value) of the blend samples is 5.65 N/m<sup>2</sup> with respect firing temperature. The strength classification varies between medium to high and was found to satisfy the allowable standard values for the production of refractory wares.

Keywords: Dolomite; Quartz; Feldspar; Clay; Deposit; Blend; Refractories; Composition

## 1. Introduction

Dolomite appears to form in many different types of environment and can have varying structural, textural and chemical characteristics. Some researchers have stated "there are dolomites and dolomites", meaning that there may not be one single mechanism by which dolomite can form [1].

Much modern dolomite differs significantly from the bulk of the dolomite found in the rock record, leading researchers to speculate that environments where dolomite formed in the geologic past differ significantly from those where it forms today [1].

Dolomite production in Nigeria was dated back to 1960, it was discovered in Lokoja (Kogi State) and Igbeti marble development in Oyo State followed. Also, dolomites deposits have been discovered in different areas among them are Alagutan dolomite field in Oyo State, Oreke in Ifelodun Local Government area of Kwara State and Ikepsi in Edo State [2].

Many limestones contain small amounts of dolomite and the term dolomite as a rock name is usually confined to rock with more than 15% magnesium carbonate. Dolomites may occur as evaporates. Calcite limestones are readily dolomitized, and in modern sediments dolomite seems to form as a result of penecontemporaneous [3].

Dolomite are of economic importance to man by virtue of its versatile physical, mineralogical and chemical properties that recommend them for numerous and building material. It also used for making refractory furnaces lining and as a source of carbon dioxide [4]; Many industries like paint, chemical, pharmaceutical and cosmetics utilize dolomite as major raw materials.

Many researchers have examined the relationship between physical and chemical properties of various carbonate rocks [5]. The attempts have not met with much success because of the homogenous nature of the rock.

Dolomite,  $CaMg(CO_3)_2$  (calcium magnesium carbonate), dolomite rocks are present as sedimentary layers in many areas and as products of regional metamorphism of carbonate rocks. Dolomite is used as ornamental stone and raw materials to manufacture cement and magnesium oxide for refractories [6]. Limestone and dolomite constitute a group of raw materials commonly referred as carbonate rocks [7]. They represent the basic materials from which cement, lime, most building stones and a significant percentage of crushed stoned are produced.

Refractories materials are all the materials that are

principally incorporated into the final refractory product. It also often comprises of auxiliary materials as binders, which affect the intermediate properties of the product [8]. The basic raw materials for refractories ware are dolomite, ball (plastic) clay, feldspar and quartz. Other additional materials include Kaloin, Calcite and Talc. Raw materials can either be natural (e.g. clays, feldspar, and quartz) or artificial (e.g. frits, oxides, pacifiers, and pigments) [8].

## 2. Location of the Study Area

The study area covered four selected villages within South-Western districts of Kwara, Kogi and Ekiti State where dolomite, clay, feldspar and quartz were collected. The villages are Oreke, Itobe, Obajana and Ijero Ekiti. **Figure 1** and **Table 1** showed the geological Map showing the study area and co-ordinates of the study area, respectively.

## 3. Methodology

## 3.1. Determination of Chemical Composition

The samples were tested in the laboratory to determine their chemical composition using X-Ray Fluorescence (XRF) spectrometer and Atomic Absorption Spectrophotometer (AAS).

# 3.2. Determination of Linear Shrinkage of the Blends

The linear firing shrinkage determined as FS using Equation (1) the test was carried out in accordance with ASTM

[9]. The maximum temperature of the kiln used for this study is  $1000^{\circ}$ C.

Fired Shrinkage
$$(FS) = \frac{DL - FL}{DL} \times 100\%$$
 (1)

where: FS = Fired Shrinkage; DL = Dried Length, m; FL = Fired Length, m.

## 3.3. Determination of Water Absorption of the Blends

The test was carried out in accordance with ASTM [10]. The water absorption was calculated using Equation (2)

Water Absorption 
$$(WA) = \frac{S-D}{D} \times 100\%$$
 (2)

where: WA = Water Absorption; S = Soaked Weight, g; D = Dry Weight, g.

Table 1. Location of study area/coordinates.

Sample Location	Sample	L.G.A.	Coordinates of Location		
	Туре	L.G.A	Latitude	Longitude	
Oreke	Dolomite	Ifelodun	08°29'N	005°12'E	
Itobe	Clay	Ofu	07°25'N	006°43'E	
Obajana	Feldspar	Lokoja	07°54'N	006°25'E	
Ijero	Quartz	Ijero	07°49'N	005°04'E	

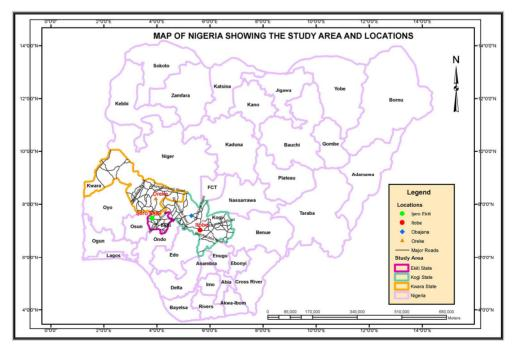


Figure 1. The geological map of Nigeria showing study area and locations.

## 3.4. Determination of Porosity of the Blends

The test was carried out in accordance with ASTM [11]. The porosity was calculated using Equation (3) Proposed by Ekwere [12]

$$Porosity(P) = \frac{W - D}{W - S}$$
(3)

where: W = Soaked Weight, g; D = Dry Weight, g; S = Suspended weight, g.

### 3.5. Determination of Bulk Density of the Blends

The test was carried out in accordance with ASTM [11]. The bulk density of blend samples was calculated using Equation (4) proposed by Ekwere [12]

Bulk density = 
$$\frac{Md}{V}$$
 (4)

where: Md = Dried mass (g) $V = \text{Volume (cm}^3)$ 

## **3.6. Determination of Cold Crushing Strength of the Blends**

The test was carried out in accordance with ASTM [13]. Cold Crushing Strength was then calculated using Equation (5)

$$CCS = \frac{L}{A} \tag{5}$$

Where: L = Maximum load (kN) A = Cross-Sectional Area, m<sup>2</sup>

# 3.7. Determination Compressive Strength of the Blends

This was carried in accordance with method suggested by International Society of Rock Mechanic Commission (ISRM, [14]). The uniaxial compressive strength was determined using Equation (6)

$$Co = \frac{P}{A} = \frac{S - D}{D} \times 100\% \tag{6}$$

where: Co = Uniaxial compressive strength (MPa); P = The applied peak load (kN);

W = Width of the sample (m);

D = Height of the sample (m).

### 4. Results and Discussion

#### 4.1. Results of the Analysis

## 4.1.1. Results of Sample Chemical Composition

The results of the chemical composition analysis of selected dolomite, clay and feldspar samples are shown in

## Tables 2-4.

### 4.1.2. Results of Linear Shrinkage of the Blends

The results of the cylindrical blend sample tested for their compressive strength after firing are in **Table 5**.

## 4.1.3. Results of the Water Absorption of the Bend

The results of the cylindrical blend sample tested for their

Table 2. Chemical composition of oreke dolomite.

Parameters	Level of Detected (%)
SiO <sub>2</sub>	-
$Al_2O_3$	-
Fe <sub>2</sub> O <sub>3</sub>	-
CaO	29.48
MgO	18.97
LOI	44.45
Others	-

#### Table 3. Chemical composition of obajana clay.

Parameters	Level of Detected (%)
SiO <sub>2</sub>	66.17
Al <sub>2</sub> O <sub>3</sub>	13.77
Fe <sub>2</sub> O <sub>3</sub>	0.69
CaO	0.36
MgO	0.11
$K_2O + Na_2O$	16.52
TiO <sub>2</sub> , P <sub>2</sub> O <sub>5</sub> , SO <sub>3</sub> etc	Trace
LOI (H <sub>2</sub> O)	0.62

#### Table 4. Chemical composition of itobe feldspar.

Parameter	Level of Detected (%)
SiO <sub>2</sub>	64.00
$Al_2O_3$	15.31
Fe <sub>2</sub> O <sub>3</sub>	0.76
CaO	0.31
MgO	0.12
$K_2O + Na_2O$	14.79
TiO <sub>2</sub> , P <sub>2</sub> O <sub>5</sub> , SO <sub>3</sub> etc.	Trace
LOI (H <sub>2</sub> O)	0.77

## Table 5. Linear shrinkage of the blends at varied temperature.

Temp. (°C)	$L_1$	$L_2$	L <sub>3</sub>	$L_4$	L <sub>5</sub>	L <sub>Ave.</sub>
850	1.66	2.00	1.66	1.00	2.00	1.67
900	1.66	2.00	2.33	2.66	1.00	1.93
1000	1.33	1.33	3.00	2.00	0.66	1.67

water absorption after firing are in Table 6.

#### 4.1.4. Results of Porosity of the Blends

The results of the cylindrical blend sample tested for their porosity after firing are in **Table 7**.

#### 4.1.5. Results of the Bulk Density of the Blends

The results of the cylindrical blend sample tested for their bulk density after firing are in **Table 8**.

## 4.1.6. Results of the Cold Crushing Strength

The results of the cylindrical blend sample tested for their cold crushing strength after firing are in **Table 9**.

#### 4.1.7. Results of compressive Strength of the Blends

The results of the cylindrical blend sample tested for their compressive strength after firing are in **Table 10**.

#### Table 6. Water absorption of the blends at varied temperatures.

Temp. (°C)	$\mathbf{W}_1$	$\mathbf{W}_2$	$W_3$	$W_4$	$W_5$	W <sub>Average</sub>
850	60	50	50	40	50	50
900	60	40	40	60	40	48
1000°C	20	20.2	20	20.1	20.2	21

#### Table 7. Porosity of the blends at varied temperatures.

-							
	Temp. (°C)	$\mathbf{P}_1$	$\mathbf{P}_2$	$\mathbf{P}_3$	$\mathbf{P}_4$	$P_5$	$\mathbf{P}_{\mathrm{Average}}$
	850	60	55.56	55.56	50	55.56	55.34
	900	75	66.67	50	60	50	60.33
	1000	25	25.1	25	25.2	25	25.06
-							

#### Table 8. Bulk density of the blends at varied temperatures.

Temp. (°C)	$\mathbf{B}_1$	$B_2$	<b>B</b> <sub>3</sub>	$\mathbf{B}_4$	<b>B</b> <sub>5</sub>	$B_{Average}$
850	2.50	2.50	2.50	2.50	2.60	2.52
900	1.25	1.25	1.67	1.67	1.67	1.50
1000	1.67	1.67	1.67	1.67	1.68	1.67

 Table 9. Cold crushing strength of the blends at varied temperatures.

Temp. (°C) S/N	850	900	1000
C <sub>1</sub>	25,410	22,840	26,600
$C_2$	25,470	22,870	24,130
$C_3$	24,790	22,940	24,860
$C_4$	24,860	22,290	25,550
C <sub>5</sub>	25,610	21,900	25,710
C <sub>Ave.</sub>	25,228	22,568	25,370

## 5. Discussion

## 5.1. Mixture of Dolomite, Clay, Feldspar, and Quartz to Form a Blend

In **Table 11**, the average mass of the blends were the same all through the 15 blend samples characterised by varied temperatures. The percentage of clay and quartz was increased so as to have appreciable quantity of silica to improve the bond properties.

## 5.2. Refractoriness Characterization of the Blend

The refractoriness for the blend were 850°C, 900°C and 1000°C respectively, the values were lower than the normal values of 1580°C - 1750°C according to Grimshaw [15]. This was as a result of the high silica content in the blend. The implication of this is that its use is restricted to non-ferrous material processing.

## 5.3. Linear Relationship between Physical, Mechanical and Fired Properties of the Blends

**Figure 2** Shows the relationship between Cold Crushing Strength and appreciable dolomite contents in the Blends. Cold Crushing Strength at temperature of 850°C - 1000°C,

Table 10. Compressive strength of the blend at varied temperatures.

Temp. (°C) S/N	850	900	1000
A <sub>1</sub>	0.7374	4.7888	10.561
$A_2$	1.5334	4.2215	13.519
$A_3$	1.3403	5.8300	3.0054
$A_4$	1.2814	6.2304	10.316
$A_5$	1.1101	6.0592	12.870
A <sub>Ave.</sub>	1.2005	5.4259	10.054

Table	11.	Samples	mixture	(dolomite,	clay,	feldspar	and
quartz	).						

	Composition						
Mineral Sample	1000°C		900	°C	850	850°C	
	А		В	В			
	(g)	(%)	(g)	(%)	(g)	(%)	
Dolomite	625	25	550	22	500	20	
Quartz	250	10	275	11	300	12	
Feldspar	250	10	300	12	325	13	
Clay	1275	55	1275	55	1275	55	
Average	2400	100	2400	100	2400	100	

37

it can be seen that the cold crushing strength increases with the increase of dolomite (20% - 25%) and quartz (10% - 12%) content in the Blends.

**Figure 3** Shows the relations between Bulk Density and appreciable dolomite contents in the Blends. The Blend was fired at temperature of  $850^{\circ}$ C -  $1000^{\circ}$ C, it can be seen that the bulk density increases (at 900°C) and constant ( $850^{\circ}$ C and  $1000^{\circ}$ C) with relative increase of dolomite (20% - 25%) and quartz (10% - 12%) in the Blends. This expected since higher dolomite contents decrease the porosity.

**Figure 4** Shows the relationship between porosity and appreciable dolomite contents in the Blends. The porosity at temperature of  $850^{\circ}$ C -  $1000^{\circ}$ C, it can be seen that the porosity decreases with increase of dolomite (20% - 25%) and quartz (10% - 12%) content in the Blends.

**Figure 5** Shows the relationship between linear shrinkage and appreciable dolomite and quartz contents in the Blends. The linear shrinkage at temperature of 850°C, it can be seen that the linear shrinkage relatively increases from blend sample number 1 to 2, then decreases at blend sample number 3 to 4 followed by sharp increases at blend sample number 5, the variation falls within a narrow range. This is due to variation in chemical composition, particle size, and porosity. Also, the linear shrinkage

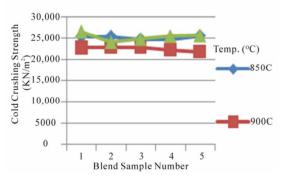


Figure 2. Linear relationship between cold crushing strength of 20% - 25% dolomite and 10% - 12% quartz contents in the blend at varied firing temperature.

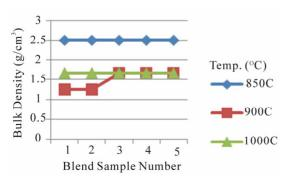


Figure 3. Linear relationship between bulk density of 20% - 25% dolomite and 10% - 12% quartz contents in the blends at varied firing temperature.

for blend sample number 1 to 5 relatively increases steadily then relatively decreases at the temperature 900°C and 1000°C of dolomite (20% - 25%) and quartz (10% - 12%) content in the Blends. The linear shrinkage shows that the blend samples are stable and could be processed for use as low refractory furnace linings.

#### 5.4. Chemical Composition of the Blend

Figure 6 shows the chemical composition of the Blend.

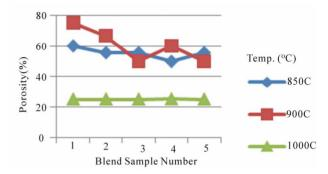


Figure 4. Linear relationship between porosity of 20% - 25% dolomite and 10% - 12% quartz contents in the blends at varied firing temperature.

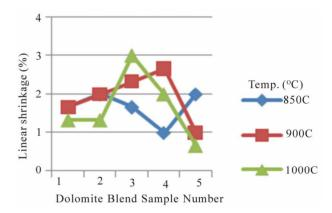


Figure 5. Linear relationship between linear shrinkage of 20% - 25% dolomite and 10% - 12% quartz contents in the blends at varied firing temperature.

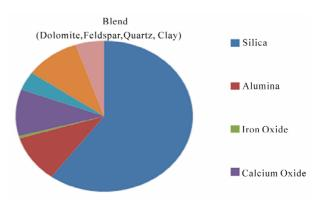


Figure 6. Chemical composition of the blend.

38

Silica is 60%, Alumina is 11.5%, Iron Oxide is 0.48%, Calcium Oxide is 10%, Magnesium is 6.4%, Alkali is 10.4%, LOI is 15.28%, and other trace oxides.

## 6. Conclusions

The results of the investigation were very useful and serve as a database for prospective investors and managers of metallurgical industries.

The tests on physical properties and chemical composition were carried out on all the fifteen (15) samples of the blend in accordance with American Society of Testing and Material (ASTM).

The addition of 10% - 12% quart contents with dolomite of 20% - 25% contents complements the percentage of silica in the blend thereby improving the properties of the blend. The strength characterization of the selected samples show that the Compressive Strength (mean value) of the blend sample vary from 1.2 N/m<sup>2</sup> - 10.1 N/m<sup>2</sup> with respect firing temperature. The result indicates a strength classification medium to high.

The results of various analyses on Physical and Mechanical properties, and Chemical Composition of selected samples of Oreke Dolomite Deposit in the blend (dolomite, quartz, feldspar, and clay) was found to satisfy the allowable standard values for the production of refractory wares.

## REFERENCES

- W. A. Deer, R. A. Howie and J. Zussman, "An Introduction to the Rock-Forming Minerals," 2nd Edition, Prentice Hall Longman, Upper Saddle River, 1996, pp. 489-493.
- [2] J. G. Adetoro, "History and Ownership Structure of Nigerian Marble Mining Company (NMMC) Ltd., Igbeti," Oyo State, 1986, pp. 1-8.
- [3] D. G. A. Whitten and J. R. V. Brooks, "The Penguin Dic-

tionary of Geology," Penguin Press, New York, 1972, p. 131.

- [4] H. H. Read, "Rutley Element of Mineralogy," 26th Edition, T. Murby and Co., Publishers, London, 1979, p. 279.
- [5] J. E. Kogec, N. C. Trivedi, J. M. Barker and S. T. Krukowski, "Industrial Mineral and Rocks: Commodities Markets and Uses," Society for Mining, Metallurgy and Exploration (SME), 2006, pp. 587
- [6] C. A. Sorrel and G. F. Sandstrom, "The Rocks and Mineral of the World," William Collins Sons and Co., Ltd., London, 1977, pp. 230.
- [7] R. M. Goktan, "Discussion on ISRM Suggested Method for Determining the Shore Hardness Value for Rock," *International Journal of Rock Mechanics and Mining Science*, Vol. 43, No. 6, 2006, pp. 996-997.
- [8] S. Alsop, "Key Properties of Ceramic Raw Materials," *Journal of the Australasian Ceramics Society*, Vol. 34, 1998, pp. 122-127.
- [9] ASTM, "Standard Test Method for Drying and Fired Shrinkages of Ceramic Whiteware Clay," 2010.
- [10] ASTM, "Standard Test Methods for Size, Dimensional Measurements, and Bulk Density of Refractory Brick and Insulating Firebrick," 2010.
- [11] ASTM, "Standard Test Method for Apparent Porosity, Water Absorption, Apparent Specific Gravity, and Bulk Density of Burned Refractory Brick and shapes by Boiling Water," 2010, pp. 6-8.
- [12] I. I. Ekwere, "Characterization of Some Nigeria Clays for Ceramic Application," *Proceedings of 1st National Conference of Faculty of Technology*, Obafemi Awolowo University, Ile-Ife, 17-19 November 2009, pp. 32-37.
- [13] ASTM, "Standard Test Methods for Cold Crushing Strength and Modulus of Rapture of Refractories," 2008.
- [14] ISRM, "Experimental Calibration of Stress Intensity Factors of the International Society of Rock Mechanics Commission (ISRM) Standard," 1989, pp. 13-23.
- [15] R. W. Grimshaw, "The Chemistry and Physics of Clays," 4th Edition, Ernest Benn Publishers, London, 1971.