

# **Optimal M-BCJR Turbo Decoding: The Z-MAP Algorithm**

## Aissa Ouardi<sup>\*</sup>, Ali Djebbari, Boubakar Seddik Bouazza

Telecommunications and Digital Signal Processing Laboratory, Djillali Liabes University of Sidi Bel-Abbes, Sidi Bel-Abbes, Algeria. Email: \*Ouardi.aissa@hotmail.fr

Received August 16<sup>th</sup>, 2011; revised September 12<sup>th</sup>, 2011; accepted October 10<sup>th</sup>, 2011.

### ABSTRACT

In this paper, we propose a novel idea for improvement performances of the leader M-BCJR algorithm functioning in low complexity. The basic idea consists to localize error instant possibility, and then increase the complexity around this moment. We also propose an easy and important idea for early localisation of erroneous moments. We call this new algorithm Z-MAP. The simulations show that the improvement of performances is significant. The performances of Z-MAP turbo decoding are so close to full MAP-BCJR performances. Furthermore, the complexity is the same that of the M-BCJR. So, Z-MAP is an optimal version of M-BCJR algorithm.

Keywords: MAP-BCJR Algorithm, M-BCJR, Turbo Decoding, Complexity Reduction, Error Localisation Criterion

## 1. Introduction

The M-BCJR [1] is a low complexity version of the leader MAP-BCJR (Maximum A Posteriori) algorithm [2]. It consists to use only M best metrics in trellis. Others states are not evaluated next step, so the complexity is reduced. The M-BCJR finds its applications in turbo equalisation [3] where more variants are proposed [4-6]. It can reduce trellis of detectors to M states, but when M decreases, performances will be degraded [7]. Note that for turbo equalisation, some designs use very low complexities (two "2" states only) without M-BCJR strategy [8].

For turbo decoding [9], there are no variants of M-BCJR. The performances are not acceptable. The reduction of the recursions to a constant M computation paths through the trellis was not successful [1]. The imperfection of the M-BCJR is in the fact that it presents degraded performances when the complexity is reduced. Other strategy is better than M-BCJR such as T-BCJR algorithm [1] where the states that have values less than threshold T are forced to zero but in this case, number of state is varying.

In order to enhance the performances of M-BCJR algorithm, an optimal version is proposed in this paper. it offers same performances of full MAP-BCJR turbo decoding with the same complexity of the M-BCJR algorithm.

The rest of the paper is organized as follows: In Sec-

tion 2 and 3, we present the behavior of the M-BCJR algorithm and characterization of its error instants. In Section 4, we explain our idea for improvement this algorithm and we detail our new algorithm Z-MAP. Finally, in Section 5 we present the results of our simulations and conclude with the evaluation of our improvements.

#### 2. M-BCJR Behavior

Let us show quickly the principle of M-BCJR. It simply consists to keep the M significant values of alpha  $\alpha_t(m)$  in the forward (beta  $\beta_t(m)$  in the backward). The other states are declared dead and set to 0. This implies a reduction of: calculated states (alpha, beta forced to zero), outgoing branches of each state (thus gamma, also forced to zero) because [2]:

 $\alpha_t(m) = \sum_{m'=0}^{M-1} \alpha_{t-1}(m') \gamma_t(m',m)$ (1)

and

$$\beta_{t}(m) = \sum_{m'=0}^{M-1} \beta_{t+1}(m') \gamma_{t}(m',m)$$
(2)

Our observations of M-BCJR algorithm show that its weakness is error amplification. The nature of M-BCJR algorithm causes bad estimations of alpha  $\alpha_t(m)$  due to zero forcing of some states. This causes a frame of errors. At erroneous moments, we observe one or more concurrents with the most probable state in trellis. The

unique way to correct this is increasing states number. We call this mechanism Z-MAP algorithm. Z designs go, stop in error instance, back and increase states number. This is similar to "Z" letter.

## 3. Error Moments

In M-BCJR decoding, we observe that the correct instants are characterized by an impulse with high alpha value for the probable state (**Figure 1**). Others alphas have very little levels (probabilities) due to more zeros at previous instants. The presence of error is generally characterized by a presence of one or more competitors in alpha values (**Figure 2**). This phenomena can be used as an easy criterion to locate error possibility.

For example, let us take a trellis with "4" states (**Figure 3**) of an encoder which has a strength length equal to "3". We establish a relation between instant "*n*" and the

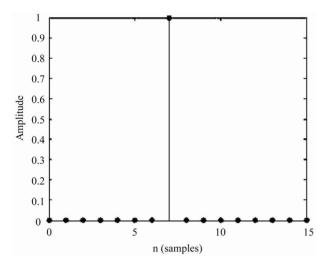


Figure 1. The most probable state in correct instant.

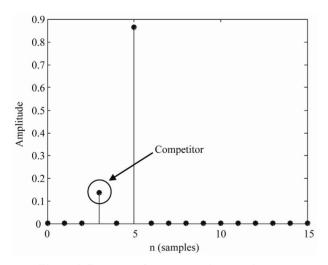


Figure 2. Presence of concurrent in error instant.

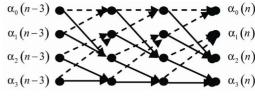


Figure 3. Trellis with four states.

past. Let us take this past "n-3". In this case, alpha of state "0" is given by :

$$\begin{aligned} \alpha_{0}(n) &= \left[ \gamma_{00}(n-2)\gamma_{00}(n-1)\gamma_{00}(n) \right. \\ &+ \gamma_{02}(n-2)\gamma_{21}(n-1)\gamma_{10}(n) \right] \alpha_{0}(n-3) \\ &+ \left[ \gamma_{10}(n-2)\gamma_{00}(n-1)\gamma_{00}(n) \right. \\ &+ \gamma_{12}(n-2)\gamma_{21}(n-1)\gamma_{10}(n) \right] \alpha_{1}(n-3) \\ &+ \left[ \gamma_{21}(n-2)\gamma_{10}(n-2)\gamma_{00}(n) \right. \\ &+ \gamma_{23}(n-2)\gamma_{31}(n-1)\gamma_{10}(n) \right] \alpha_{2}(n-3) \\ &+ \left[ \gamma_{31}(n-2)\gamma_{10}(n-1)\gamma_{00}(n) \right. \\ &+ \gamma_{33}(n-2)\gamma_{31}(n-1)\gamma_{10}(n) \right] \alpha_{3}(n-3). \end{aligned}$$
(3)

We suppose that at "n-3",  $\alpha_3(n-3)$  is forced to zero with M-BCJR mechanism. This event changes the four alphas  $\alpha_0(n)$ ,  $\alpha_1(n)$ ,  $\alpha_2(n)$  and  $\alpha_3(n)$  with different quantities. This phenomena generates a competitor in M-BCJR decoding.

**Figure 4** shows an example of the difference  $\Delta \alpha_m(n)$  between real alpha values of full MAP-BCJR and those of M-BCJR algorithm for trellis of **Figure 3**. We use SNR ( $E_b/N_0$ ) equals to 0 dB. The  $\alpha_3(100)$  is forced to zero. It affects next near 15 alphas for all states with different amplitudes. Theses fluctuations are the reason of concurrent apparition.

The accumulation of more zero forcing in M-BCJR algorithm is more significant and promotes the concurrent apparition.

These remarks of error possibility give an idea about the prediction of errors moments during decoding:

The presence of the competitors indicates the possibility of an erroneous decision.

The criterion of prediction can be: if the most probable competitor exceeds a threshold "Th", then, we have to apply Z-MAP algorithm.

Finally, we note that this technique gives only a possibility of error instant.

## 4. The Proposed Algorithm: Z-MAP

When we locate the error instant, we have to delete the reason of this degradation. Our Z-MAP algorithm consists to increase the states number around this instant. We

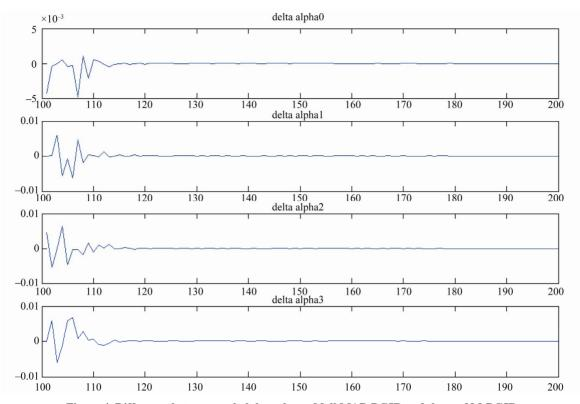


Figure 4. Difference between real alpha values of full MAP-BCJR and those of M-BCJR.

should fix a threshold "Th" for detect the event of error presence and a fixed backward "r".

The proposed Z-MAP algorithm, consists to:

1) Locate the error moment during the progress of the M-BCJR in a direction. Let us take for example the forward direction, it means, during the calculation of alphas. Let us take "i" this moment.

2) Make a return with "i-r" in the trellis.

3) Increase M to M', with M' > M.

4) This increase should not exceed "2 \* r".

The following example (**Figure 5(a)**) shows the surviving states during the execution of the 2-BCJR of a trellis with 4 states.

Let us suppose that an error is located at moment 5, and take r = 2. We show in second part (**Figure 5(b**)) the procedure of the Z-MAP.

#### 5. Z-MAP Applied to Turbo Decoding

#### 5.1. Simulation Parameters

For simulations, we use the following conditions : *Convolutional turbocode*: [1, 35/23].

Code rate: 1/3, without puncturing.

Modulation: BPSK.

Interleaver: Pseudo random (S-Random) of length 5120.

Iteration number: 5.

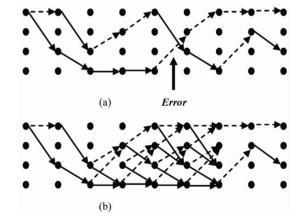


Figure 5. Z-MAP principle.

*Performance evaluation*: Simulations are stopped after 20 erroneous frames.

Complexity: 12 states, reduction with 4 states.

Z-MAP: used in second decoder with threshold Th =  $10^{-2}$ , and r = 3.

#### 5.2. Performances of ZMAP Turbo Decoding

The **Figure 6** shows the performance of the turbo decoder ZMAP with 12 states. The reduction is 4 states.

To show that the ZMAP is an optimal version of M-BCJR, let us plot the average number of live states.

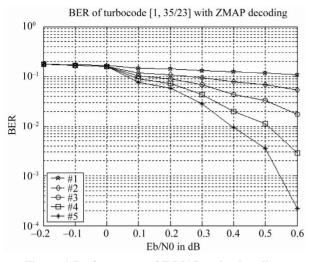


Figure 6. Performances of Z-MAP turbo decoding.

**Figure 7** shows this important parameter per iteration. We can see that we keep the same low complexity of M-BCJR at some SNR (near 0.6 dB) and after little iterations (5 iterations). At the  $5^{\text{th}}$  iteration, the ZMAP uses 12.3 states. So, the average cost of complexity is 0.3 states only.

To show improvement in performances, **Figure 8** gives a comparison between the Full MAP-BCJR turbo decoder (optimal), turbo decoder M-BCJR (degraded performance) and the turbo decoder of the proposed algorithm (Z-MAP).

The results are unexpected. The simulation shows that the performance of the Turbo decoder Z-MAP are very close to those of Full-MAP (note that the proposed algorithm works with the reduced complexity 12.3 only). At  $10^{-3}$ , The loss in performances between Z-MAP and Full-MAP is 0.02 dB.

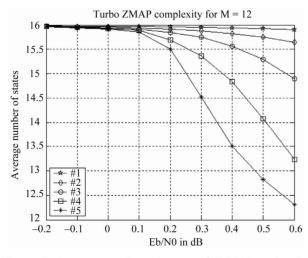


Figure 7. Average number of states of Z-MAP turbo decoding.

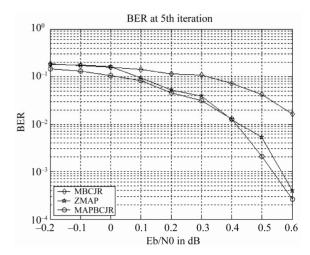


Figure 8. BER comparison between Full-MAP, M-BCJR and Z-MAP turbo decoding at 5<sup>th</sup> iteration.

### 6. Conclusions

Simulations show that the Z-MAP gives an improvement in performances of the M-BCJR with low complexity at the price of a little increase in complexity (an average of 0.3). This increase is very weak because it's related to the error moments only. The idea of Z-MAP algorithm is very important, and it opens a new field of research in digital communications. We believe that there is an important theory which is hiding behind this story.

Finally, we can say that the Z-MAP is an optimal version of the M-BCJR algorithm.

#### REFERENCES

- V. Franz and J. B. Anderson, "Concatenated Decoding with a Reduced-Search BCJR Algorithm," *IEEE Journal* on Selected Areas in Communication, Vol. 16, No. 2, 1998, pp. 186-195.
- [2] L. R. Bahl, J. Cocke, F. Jelinek and R. Raviv, "Optimal Decoding of Linear Codes for Minimizing Symbol Error Rate," *IEEE Transactions on Information Theory*, Vol. 20, No. 2, 1974, pp. 284-287. doi:10.1109/TIT.1974.1055186
- [3] G. Bauch, H. Khorram and J. Hagenauer, "Iterative Equalization and Decoding in Mobile Communications Systems," *Proceedings of the 2nd European Personal Mobile Communications Conference*, 1997, pp. 307-312.
- [4] J. B. Anderson and A. Prlja, "Turbo Equalization and an M-BCJR Algorithm for Strongly Narrowband Intersymbol Interference," 2010 *International Symposium on Information Theory and Its Applications (ISITA)*, Taichung, 2010, pp. 261-266.
- [5] C. Fragouli, N. Seshadri and W. Turin, "On the Reduced Trellis Equalization Using the M-BCJR Algorithm," *IEEE Annual Conference on Information Sciences and Systems* (CISS 2000), Boston, 2000, pp. 28-33.
- [6] P. Kumar, R. M. Banakar and B. Shankaranand, "M-

BCJR Based Turbo Equalizer," *Proceedings of the Conference on Information Technology*, 2004, pp. 376-386.

- [7] K. R. Narayanan, R. V. Tamma, E. Kurtas and X. Yang, "Performance Limits of Turbo Equalization Using M-BCJR Algorithm," *Proceedings of the 3rd International Sympo*sium on Turbo Codes, 2003, pp. 2031-2035.
- [8] A. Ouardi, A. Djebbari and B. S. Bouazza, "Partial Turbo

Detection with Reduced Complexity," *International Journal of Electronics*, Vol. 98, No. 6, 2011, pp. 825-831. doi:10.1080/00207217.2011.567040

[9] C. Berrou, A. Glavieux and P. Thitimajshima, "Near Shannon Limit Error-Correcting and Decoding: Turbo-Codes (1)," *IEEE International Conference on Communications*, Vol. 2, 1993, pp. 1064-1070.