

# **Peristaltic Pumping of a Conducting Sisko** Fluid through Porous Medium with Heat and Mass Transfer

# Nabit Tawfiq Mohamed El-Dabe, Ahmed Younis Ghaly, Sallam Nagy Sallam, Khaled Elagamy, Yasmeen Mohamed Younis

Department of Mathematics, Faculty of Education, Ain Shams University, Cairo, Egypt Email: mastermath2003@gmail.com

Received 2 July 2015; accepted 4 September 2015; published 7 September 2015

Copyright © 2015 by authors and Scientific Research Publishing Inc. This work is licensed under the Creative Commons Attribution International License (CC BY). http://creativecommons.org/licenses/by/4.0/ (c) (c)

**Open Access** 

#### Abstract

The mathematical model is presented for the flow of peristaltic pumping of a conducting non-Newtonian fluid obeying Sisko model through a porous medium under the effect of magnetic field with heat and mass transfer. The solutions of the system of equations which represent this motion are obtained analytically using perturbation technique after considering the approximation of long wave length. The formula of the velocity with temperature and concentration of the fluid is obtained as a function of the physical parameters of the problem. The effects of these parameters on these solutions are discussed numerically and illustrated graphically through some graphs.

#### **Keywords**

Peristaltic, Sisko Fluid, MHD, Heat and Mass Transfer, Chemical Reaction

# **1. Introduction**

Peristalsis is a form of fluid transport induced by a progressive wave of area contraction or expansion along the walls of distensible duct containing a liquid or mixture. A peristaltic pump is a device for pumping fluids, generally from a region of lower to higher pressure, by means of a contraction wave traveling along a tube like structure. Shapiro *et al.* [1] explained the basic principles and brought out clearly the significances of the various parameters governing the flow. The non-Newtonian effects in peristaltic motion were included in Kaimal [2]. Later several mathematical and experimental models have been developed to understand the fluid mechanical aspects of peristaltic motion. A large body of work already exists on mathematical and experimental models containing a Newtonian or non-Newtonian fluid in a channel.

How to cite this paper: El-Dabe, N.T.M., Ghaly, A.Y., Sallam, S.N., Elagamy, K. and Younis, Y.M. (2015) Peristaltic Pumping of a Conducting Sisko Fluid through Porous Medium with Heat and Mass Transfer. American Journal of Computational Mathematics, 5, 304-316. http://dx.doi.org/10.4236/ajcm.2015.53028

Peristalsis also have industrial and biological applications like sanitary fluid transport blood pumps in heart lungs machines and peristaltic transport of toxic liquid is used in nuclear industries. Some recent investigations made to discuss the mechanism of peristalsis include the works. Radhakrishnamacharya and Srinivasulu [3] studied the influence of wall properties on peristaltic transport with heat transfer. Mekheimer and Abd Elmaboud [4] analyzed the influence of heat transfer and magnetic field on peristaltic transport of Newtonian fluid in a vertical annulus. Hayat *et al.* [5] studied the effect of heat transfer on the peristaltic flow of an electrically conducting fluid in a porous space. Krishna Kumari *et al.* [6] studied the peristaltic pumping of a magnetohydrodynamic Casson fluid in an inclined channel. Ravi Kumar *et al.* [7] considered power-law fluid in the study of peristaltic transport.

The effect of porous medium on the motion of the fluid has been studied by many authors. Elshehawey *et al.* [8] studied the effect of porous medium on peristaltic motion of a Newtonian fluid. Eldabe [9] studied magnetohydrodynamic flow through a porous medium fluid at a rear stagnation point. Eldabe *et al.* [8] studied MHD flow and heat transfer in a viscoelastic incompressible fluid confined between a horizontal stretching sheet and a parallel porous wall. Elshehawey *et al.* [9] studied the peristaltic motion of a Generalized Newtonian fluid through a porous medium. El-Dabe *et al.* [10] studied the magnetohydrodynamic flow and heat transfer for a peristaltic motion of Carreau fluid through a porous medium.

The study of the influence of mass and heat transfer on Newtonian and non-Newtonian fluids has become important in the last few years. This importance is due to a number of industrial processes. Examples are food-processing, biochemical operations and transport in polymers. Eldabe *et al.* [11] studied the heat and mass transfer in hydromagnetic flow of the non-Newtonian fluid with heat source over an accelerating surface through a porous medium. Srinivas and Kothandapani [12] dealt with peristalsis and heat transfer. Hayat *et al.* [13]-[15] analyzed the peristaltic mechanism with heat transfer. Eldabe *et al.* [16] studied the effect of couple stresses on the MHD of a non-Newtonian unsteady flow between two parallel porous plates. The main aim of this study is to investigate the problem of the peristaltic flow of a conducting Sisko fluid in a porous channel with heat and mass transfer; the system of non-linear partial differential equations which describe this motion with heat and mass transfer subjected to the appropriate boundary conditions is solved analytically by using perturbation method. The expressions of the velocity, the temperature and the concentration are determined. The effects of different parameters on these expressions are discussed through graphs.

#### 2. Basic Equations

The basic equations governing the flow of an incompressible fluid are expressed as follows:

The continuity equation

$$\nabla \cdot \underline{V}^* = 0, \tag{1}$$

The momentum equation

$$\rho \frac{d\underline{V}^{*}}{dt^{*}} = div \tau^{*} + \mu_{e} \underline{J} \wedge \underline{B} - \frac{\mu}{k^{*}} \underline{V}^{*}, \qquad (2)$$

where  $\tau^* = -P^*I + S^*$ , and

$$S^{*} = \left[ m + \eta \left( \sqrt{\overline{\Pi}} \right)^{n-1} \right] A_{l}^{*}, \quad A_{l}^{*} = L^{*} + L^{*T}, \quad L^{*} = grad V^{*}, \quad \overline{\Pi} = \frac{1}{2} tr \left( A_{l}^{*2} \right), \tag{3}$$

where  $m, \eta$  and n are the material parameters of the fluid. Note that for n < o the fluid describes shear thinning, for n > o the fluid describes shear thicking, for n = 1 the Newtonian fluid is recovered and for m = o the generalized power-law model can be obtained.

The temperature equation

$$\rho c_p \left[ \frac{\partial T}{\partial t^*} + \left( \underline{V}^* \cdot \nabla \right) T \right] = \kappa \nabla^2 T + \Phi, \tag{4}$$

The concentration equation

$$\left[\frac{\partial C}{\partial t^*} + \left(\underline{V}^* \cdot \nabla\right)C\right] = D\nabla^2 C + \frac{D\kappa_T}{T_m}\nabla^2 T - A(C - C_2),\tag{5}$$

The dissipation function  $\Phi$ 

$$\Phi = \tau_{ij}^* \frac{\partial V_i^*}{\partial X_j^*},\tag{6}$$

Maxwell s equations

$$\nabla \times \underline{B} = \mu_e \underline{J}, \tag{7}$$

$$\nabla \times \underline{E} = -\frac{\partial \underline{B}}{\partial t}, \qquad (7)$$

$$\nabla \cdot \underline{B} = 0,$$

Ohm's equation

$$\underline{J} = \sigma \left( \underline{E} + \underline{V}^* \times \underline{B} \right) \tag{8}$$

where  $\underline{V}^*$  is the velocity vector,  $\rho$  is the density,  $\left(\frac{\mathrm{d}}{\mathrm{d}t^*}\right)$  is the material time derivative,  $k^*$  is the permeability,  $\underline{J}$  is the current density,  $\sigma$  is the electrical conductivity,  $\mu_e$  is the magnetic permeability,  $E^* = 0$  is the electric field and  $\tau^*$  is the Cauchy stress, T and C are temperature and concentration of the fluid,  $\kappa$  is the thermal conductivity,  $c_p$  is the specific heat capacity at constant pressure, D is the coefficient of mass diffusivity,  $\kappa_T$  is the thermal diffusion ratio,  $T_m$  is the mean fluid temperature and A is the reaction rate constant.

#### **3. Mathematical Formulation**

Consider the two-dimensional motion of an incompressible Sisko fluid in an infinite channel of width a, see Figure 1. In the upper wall we assume an infinite sinusoidal wave train moving ahead with constant velocity c along it while the lower plate is fixed at  $Y^* = 0$ . The wavy surface is defined as

$$Y^* = H^*\left(X^*, t^*\right) = a + b\operatorname{Sin}\left[\frac{2\pi}{\lambda}\left(X^* - ct^*\right)\right],\tag{9}$$

where b is the wave amplitude,  $\lambda$  is the wave length and  $t^*$  is the time.

Now, Equations (2)-(6) can be written in two-dimensional  $(X^*, Y^*)$  as follows:

$$\frac{\partial U^*}{\partial X^*} + \frac{\partial V^*}{\partial Y^*} = 0, \tag{10}$$

$$\rho \left( \frac{\partial}{\partial t^*} + U^* \frac{\partial}{\partial X^*} + V^* \frac{\partial}{\partial Y^*} \right) U^* = -\frac{\partial P^*}{\partial X^*} + \frac{\partial S^*_{X^*X^*}}{\partial X^*} + \frac{\partial S^*_{X^*Y^*}}{\partial Y^*} - \frac{\mu}{k^*} U^* - \sigma B_o^2 U^*, \tag{11}$$

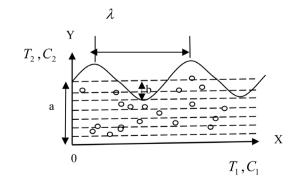


Figure 1. Sketch of the problem.

$$\rho \left( \frac{\partial}{\partial t^*} + U^* \frac{\partial}{\partial X^*} + V^* \frac{\partial}{\partial Y^*} \right) V^* = -\frac{\partial P^*}{\partial Y^*} + \frac{\partial S^*_{X^*Y^*}}{\partial X^*} + \frac{\partial S^*_{Y^*Y^*}}{\partial Y^*} - \frac{\mu}{k^*} V^*,$$
(12)

$$\rho c_p \left[ \frac{\partial T}{\partial t^*} + U^* \frac{\partial T}{\partial X^*} + V^* \frac{\partial T}{\partial Y^*} \right] = \kappa \left( \frac{\partial^2 T}{\partial X^{*2}} + \frac{\partial^2 T}{\partial Y^{*2}} \right) + S_{X^* X^*}^* \frac{\partial U^*}{\partial X^*} + S_{X^* Y^*}^* \left( \frac{\partial V^*}{\partial X^*} + \frac{\partial U^*}{\partial Y^*} \right) + S_{Y^* Y^*}^* \frac{\partial V^*}{\partial Y^*}, \tag{13}$$

$$\left[\frac{\partial C}{\partial t^*} + U^* \frac{\partial C}{\partial X^*} + V^* \frac{\partial C}{\partial Y^*}\right] = D\left(\frac{\partial^2 C}{\partial X^{*2}} + \frac{\partial^2 C}{\partial Y^{*2}}\right) + \frac{D\kappa_T}{T_m}\left(\frac{\partial^2 T}{\partial X^{*2}} + \frac{\partial^2 T}{\partial Y^{*2}}\right) - A(C - C_2), \tag{14}$$

where

$$S_{X^*X^*}^* = 2 \left[ m + \eta \left\{ 2 \left( \frac{\partial U^*}{\partial X^*} \right)^2 + \left( \frac{\partial U^*}{\partial Y^*} + \frac{\partial V^*}{\partial X^*} \right)^2 + 2 \left( \frac{\partial V^*}{\partial Y^*} \right)^2 \right\}^{\frac{n-1}{2}} \right] \frac{\partial U^*}{\partial X^*}, \tag{15}$$

$$S_{X^*Y^*}^* = \left[ m + \eta \left\{ 2 \left( \frac{\partial U^*}{\partial X^*} \right)^2 + \left( \frac{\partial U^*}{\partial Y^*} + \frac{\partial V^*}{\partial X^*} \right)^2 + 2 \left( \frac{\partial V^*}{\partial Y^*} \right)^2 \right\}^{\frac{n-1}{2}} \right] \left( \frac{\partial U^*}{\partial Y^*} + \frac{\partial V^*}{\partial X^*} \right), \tag{16}$$

$$S_{Y^*Y^*}^* = 2 \left[ m + \eta \left\{ 2 \left( \frac{\partial U^*}{\partial X^*} \right)^2 + \left( \frac{\partial U^*}{\partial Y^*} + \frac{\partial V^*}{\partial X^*} \right)^2 + 2 \left( \frac{\partial V^*}{\partial Y^*} \right)^2 \right\}^{\frac{n-1}{2}} \right] \frac{\partial V^*}{\partial Y^*}, \tag{17}$$

$$\Phi = S_{X^*X^*}^* \frac{\partial U^*}{\partial X^*} + S_{X^*Y^*}^* \left( \frac{\partial V^*}{\partial X^*} + \frac{\partial U^*}{\partial Y^*} \right) + S_{Y^*Y^*}^* \frac{\partial V^*}{\partial Y^*},$$
(18)

Subjected to the following appropriate boundary conditions:

$$\frac{\partial U^*}{\partial Y^*} = 0, T = T_1, C = C_1 \quad \text{at } Y^* = 0,$$

$$U^* = 0, T = T_2, C = C_2 \quad \text{at } Y^* = h^* = a + b \text{Sin} \left[ \frac{2\pi}{\lambda} (X^* - ct^*) \right]$$
(19)

Choose the wave frame  $(x^*, y^*)$  moving with speed *c*, where

$$x^{*} = X^{*} - ct^{*}, y^{*} = Y^{*}, u^{*} = U^{*} - c, v^{*} = V^{*}, p^{*}(x^{*}, y^{*}) = P^{*}(X^{*}, Y^{*}, t^{*}).$$
(20)

In which  $(u^*, v^*)$  are components of the velocity in the moving coordinates system. Then, the Equations (10)-(19) can be written as:

$$\frac{\partial u^*}{\partial x^*} + \frac{\partial v^*}{\partial y^*} = 0, \tag{21}$$

$$\rho\left(u^*\frac{\partial}{\partial x^*}+v^*\frac{\partial}{\partial y^*}\right)u^*=-\frac{\partial p^*}{\partial x^*}+\frac{\partial s^*_{xx^*}}{\partial x^*}+\frac{\partial s^*_{xy^*}}{\partial y^*}-\frac{\mu}{k^*}u^*-\sigma B_o^2u^*,\tag{22}$$

$$\rho\left(u^*\frac{\partial}{\partial x^*}+v^*\frac{\partial}{\partial y^*}\right)v^*=-\frac{\partial p^*}{\partial y^*}+\frac{\partial s^*_{x^*y^*}}{\partial x^*}+\frac{\partial s^*_{y^*y^*}}{\partial y^*}-\frac{\mu}{k^*}v^*,$$
(23)

$$\rho c_p \left[ u^* \frac{\partial T}{\partial x^*} + v^* \frac{\partial T}{\partial y^*} \right] = \kappa \left( \frac{\partial^2 T}{\partial x^{*2}} + \frac{\partial^2 T}{\partial y^{*2}} \right) + s^*_{x^* x^*} \frac{\partial u^*}{\partial x^*} + s^*_{x^* y^*} \left( \frac{\partial v^*}{\partial x^*} + \frac{\partial u^*}{\partial y^*} \right) + s^*_{y^* y^*} \frac{\partial v^*}{\partial y^*}, \tag{24}$$

$$u^* \frac{\partial C}{\partial x^*} + v^* \frac{\partial C}{\partial y^*} = D\left(\frac{\partial^2 C}{\partial x^{*2}} + \frac{\partial^2 C}{\partial y^{*2}}\right) + \frac{D\kappa_T}{T_m} \left(\frac{\partial^2 T}{\partial x^{*2}} + \frac{\partial^2 T}{\partial y^{*2}}\right) - A(C - C_2), \tag{25}$$

where

$$s_{x^*x^*}^* = 2\left[m + \eta \left\{2\left(\frac{\partial u^*}{\partial x^*}\right)^2 + \left(\frac{\partial u^*}{\partial y^*} + \frac{\partial v^*}{\partial x^*}\right)^2 + 2\left(\frac{\partial v^*}{\partial y^*}\right)^2\right\}^{\frac{n-1}{2}}\right]\frac{\partial u^*}{\partial x^*},\tag{26}$$

$$s_{x^*y^*}^* = \left[ m + \eta \left\{ 2 \left( \frac{\partial u^*}{\partial x^*} \right)^2 + \left( \frac{\partial u^*}{\partial y^*} + \frac{\partial v^*}{\partial x^*} \right)^2 + 2 \left( \frac{\partial v^*}{\partial y^*} \right)^2 \right\}^{\frac{n-1}{2}} \right] \left( \frac{\partial u^*}{\partial y^*} + \frac{\partial v^*}{\partial x^*} \right), \tag{27}$$

$$s_{y^*y^*}^* = 2 \left[ m + \eta \left\{ 2 \left( \frac{\partial u^*}{\partial x^*} \right)^2 + \left( \frac{\partial u^*}{\partial y^*} + \frac{\partial v^*}{\partial x^*} \right)^2 + 2 \left( \frac{\partial v^*}{\partial y^*} \right)^2 \right\}^{\frac{n-1}{2}} \right] \frac{\partial v^*}{\partial y^*}, \tag{28}$$

The boundary conditions are:

$$\frac{\partial u^{*}}{\partial y^{*}} = 0, T = T_{1}, C = C_{1} \text{ at } y^{*} = 0,$$

$$u^{*} = -c, T = T_{2}, C = C_{2} \text{ at } y^{*} = h^{*} = a + b \operatorname{Sin}\left(\frac{2\pi}{\lambda}x^{*}\right)$$
(29)

In order to simplify the governing equations of the motion, we may introduce the following dimensionless transformations:

$$x = \frac{2\pi}{\lambda}x^*, \ y = \frac{y^*}{a}, \ u = \frac{u^*}{c}, \ v = \frac{v^*}{c}, \ s = \frac{a}{\mu c}s^*, \ p = \frac{2\pi a^2}{c\lambda\mu}p^*, \ h = \frac{h^*}{a}, \ \phi = \frac{C-C_2}{C_1-C_2}, \ \theta = \frac{T-T_2}{T_1-T_2},$$
(30)

where,  $T_1$  and  $C_1$  are the temperature and the concentration of the fluid at the lower wall of the channel,  $T_2$  and  $C_2$  are the temperature and the concentration of the fluid at the upper wall of the channel.

Substituting (30) into Equations (21)-(29) we obtain the following non-dimensional equations after dropping the star mark:

$$\delta \frac{\partial u}{\partial x} + \frac{\partial v}{\partial y} = 0, \tag{31}$$

$$R_{e}\left(\delta u\frac{\partial}{\partial x}+v\frac{\partial}{\partial y}\right)u=-\frac{\partial p}{\partial x}+\delta\frac{\partial s_{xx}}{\partial x}+\frac{\partial s_{xy}}{\partial y}-\frac{1}{D_{a}}u-Mu,$$
(32)

$$\delta R_e \left( \delta u \frac{\partial}{\partial x} + v \frac{\partial}{\partial y} \right) v = -\frac{\partial p}{\partial y} + \delta^2 \frac{\partial s_{xy}}{\partial x} + \delta \frac{\partial s_{yy}}{\partial y} - \frac{\delta}{D_a} v,$$
(33)

$$R_{e}\left[\delta u\frac{\partial\theta}{\partial x}+v\frac{\partial\theta}{\partial y}\right]=\frac{1}{P_{r}}\left(\delta^{2}\frac{\partial^{2}\theta}{\partial x^{2}}+\frac{\partial^{2}\theta}{\partial y^{2}}\right)+E_{c}\left(\delta s_{xx}\frac{\partial u}{\partial x}+s_{xy}\left(\delta\frac{\partial v}{\partial x}-\frac{\partial u}{\partial y}\right)+s_{yy}\frac{\partial v}{\partial y}\right),$$
(34)

$$R_{e}\left[\delta u\frac{\partial\phi}{\partial x}+v\frac{\partial\phi}{\partial y}\right]=\frac{1}{S_{c}}\left(\delta^{2}\frac{\partial^{2}\phi}{\partial x^{2}}+\frac{\partial^{2}\phi}{\partial y^{2}}\right)+S_{r}\left(\delta^{2}\frac{\partial^{2}\theta}{\partial x^{2}}+\frac{\partial^{2}\theta}{\partial y^{2}}\right)-R_{c}\phi,$$
(35)

$$s_{xx} = 2\left\{1 + \eta \left[2\delta^2 \left(\frac{\partial u}{\partial x}\right)^2 + \left(\frac{\partial u}{\partial y} + \delta \frac{\partial v}{\partial x}\right)^2 + 2\left(\frac{\partial v}{\partial y}\right)^2\right]^{\frac{n-1}{2}}\right\}\frac{\partial u}{\partial x},\tag{36}$$

$$s_{xy} = 2\left\{1 + \eta \left[2\delta^{2} \left(\frac{\partial u}{\partial x}\right)^{2} + \left(\frac{\partial u}{\partial y} + \delta \frac{\partial v}{\partial x}\right)^{2} + 2\left(\frac{\partial v}{\partial y}\right)^{2}\right]^{\frac{n-1}{2}}\right\} \left(\frac{\partial u}{\partial y} + \delta \frac{\partial v}{\partial x}\right),\tag{37}$$

$$s_{yy} = 2\left\{1 + \eta \left[2\delta^{2} \left(\frac{\partial u}{\partial x}\right)^{2} + \left(\frac{\partial u}{\partial y} + \delta\frac{\partial v}{\partial x}\right)^{2} + 2\left(\frac{\partial v}{\partial y}\right)^{2}\right]^{\frac{n-1}{2}}\right\}\frac{\partial v}{\partial y},\tag{38}$$

The boundary conditions are:

$$\frac{\partial u}{\partial y} = 0, \ \theta = 1, \ \phi = 1 \quad \text{at } y = 0,$$

$$u = -1, \ \theta = 0, \ \phi = 0 \quad \text{at } y = h$$
(39)

where, the dimensionless parameters are defined by:

 $\delta = \frac{2\pi a}{\lambda} \text{ is the Wave number, } R_e = \frac{\rho ca}{\mu} \text{ is the Reynolds number, } K = \frac{k^*}{a^2} \text{ is the Darcy number,}$  $M = \frac{\sigma \mu_e^2 H^2 a^2}{\mu} \text{ is the Magnetic field parameter, } \eta^* = \frac{l}{m \left(\frac{a}{c}\right)^{n-1}} \text{ is the Non-Newtonian parameter, } P_r = \frac{v \rho c_p}{\kappa}$ 

is the Prandtle number,  $E_c = \frac{C^2}{c_p(T_1 - T_2)}$  is the Eckert number,  $S_c = \frac{v}{D}$  is the Schmidt number,

$$S_r = \frac{D\kappa_T (T_1 - T_2)}{T_m v (C_1 - C_2)}$$
 is the Soret number and  $R_c = \frac{A(C_1 - C_2)}{v}$  is the chemical reaction parameter.

By using the following definition of stream function  $\psi$  as:

$$u = \frac{\partial \psi}{\partial y}, \quad v = -\delta \frac{\partial \psi}{\partial x}.$$
(40)

The system of Equations (3.30)-(3.38) can be written as:

$$\delta R_e \left[ \left( \frac{\partial \psi}{\partial y} \frac{\partial}{\partial x} - \frac{\partial \psi}{\partial x} \frac{\partial}{\partial y} \right) \frac{\partial \psi}{\partial y} \right] = -\frac{\partial p}{\partial x} + \delta \frac{\partial s_{xx}}{\partial x} + \frac{\partial s_{xy}}{\partial y} - \left( \frac{1}{K} - M \right) \frac{\partial \psi}{\partial y}, \tag{41}$$

$$\delta^{3}R_{e}\left[\left(-\frac{\partial\psi}{\partial y}\frac{\partial}{\partial x}+\frac{\partial\psi}{\partial x}\frac{\partial}{\partial y}\right)\frac{\partial\psi}{\partial x}\right] = -\frac{\partial p}{\partial y}+\delta^{2}\frac{\partial s_{xy}}{\partial x}+\delta\frac{\partial s_{yy}}{\partial y}+\frac{\delta^{2}}{K}\frac{\partial\psi}{\partial x},$$
(42)

$$R_{e}\delta\left(\frac{\partial\psi}{\partial y}\frac{\partial\theta}{\partial x}-\frac{\partial\psi}{\partial x}\frac{\partial\theta}{\partial y}\right) = \frac{1}{P_{r}}\left(\delta^{2}\frac{\partial^{2}\theta}{\partial x^{2}}+\frac{\partial^{2}\theta}{\partial y^{2}}\right) + E_{c}\left[\delta s_{xx}\left(\frac{\partial^{2}\psi}{\partial x\partial y}\right) + s_{xy}\left(\frac{\partial^{2}\psi}{\partial y^{2}}-\delta^{2}\frac{\partial^{2}\psi}{\partial x^{2}}\right) - \delta s_{yy}\left(\frac{\partial^{2}\psi}{\partial x\partial y}\right)\right]$$
(43)

$$R_{e}\delta\left(\frac{\partial\psi}{\partial y}\frac{\partial\phi}{\partial x} - \frac{\partial\psi}{\partial x}\frac{\partial\phi}{\partial y}\right) = \frac{1}{S_{c}}\left(\delta^{2}\frac{\partial^{2}\phi}{\partial x^{2}} + \frac{\partial^{2}\phi}{\partial y^{2}}\right) + S_{r}\left(\delta^{2}\frac{\partial^{2}\theta}{\partial x^{2}} + \frac{\partial^{2}\theta}{\partial y^{2}}\right) - R_{c}\phi,\tag{44}$$

$$s_{xx} = 2\delta \left[ 1 + \eta^* \left[ 2\delta^2 \left( \frac{\partial^2 \psi}{\partial x \partial y} \right)^2 + \left( \frac{\partial^2 \psi}{\partial y^2} - \delta^2 \frac{\partial^2 \psi}{\partial x^2} \right)^2 + 2\delta^2 \left( \frac{\partial^2 \psi}{\partial x \partial y} \right)^2 \right]^{\frac{n-1}{2}} \left[ \frac{\partial^2 \psi}{\partial x \partial y},$$
(45)

$$s_{xy} = \left[1 + \eta^* \left[2\delta^2 \left(\frac{\partial^2 \psi}{\partial x \partial y}\right)^2 + \left(\frac{\partial^2 \psi}{\partial y^2} - \delta^2 \frac{\partial^2 \psi}{\partial x^2}\right)^2 + 2\delta^2 \left(\frac{\partial^2 \psi}{\partial x \partial y}\right)^2\right]^{\frac{n-1}{2}} \right] \left(\frac{\partial^2 \psi}{\partial y^2} - \delta^2 \frac{\partial^2 \psi}{\partial x^2}\right), \tag{46}$$

The boundary conditions for the dimensionless stream function in the moving frame are given by:

$$\psi = 0, \frac{\partial^2 \psi}{\partial y^2} = 0, \ \theta = 1, \ \phi = 1 \quad \text{at } y = 0,$$

$$\frac{\partial \psi}{\partial y} = -1, \ \psi = F, \ \theta = 0, \ \phi = 0 \quad \text{at } y = h.$$
(47)

The dimensionless form of the surface of the peristaltic wall can be written as:

 $h = 1 + \chi \text{Sin}x$ 

where  $\chi = \frac{b}{a}$  is the amplitude ratio or the occlusion. and

$$F = \int_{0}^{h} u dy = \int_{0}^{h} \frac{\partial \psi}{\partial y} dy = \psi(h) - \psi(0)$$
 is the total flux number (48)

#### 4. Solution of the Problem

According to long wavelength approximation  $(\delta \ll 1)$  [1], Equations (41)-(46) after eliminating the pressure gradient become:

$$\frac{\partial^2 s_{xy}}{\partial y^2} - L^2 \frac{\partial^2 \psi}{\partial y^2} = 0, \tag{49}$$

$$\frac{1}{P_r}\frac{\partial^2\theta}{\partial y^2} + E_c S_{xy}\left(\frac{\partial^2\psi}{\partial y^2}\right) = 0,$$
(50)

$$\frac{1}{S_c} \left( \frac{\partial^2 \phi}{\partial y^2} \right) + S_r \left( \frac{\partial^2 \theta}{\partial y^2} \right) - R_c \phi = 0, \tag{51}$$

$$S_{xx} = 0, S_{yy} = 0,$$
 (52)

$$s_{xy} = \left[1 + \eta \left[\left(\frac{\partial^2 \psi}{\partial y^2}\right)^2\right]^{\frac{n-1}{2}}\right] \left(\frac{\partial^2 \psi}{\partial y^2}\right),\tag{53}$$

$$s_{xy} = \frac{\partial^2 \psi}{\partial y^2} + \eta \left(\frac{\partial^2 \psi}{\partial y^2}\right)^n,$$
(54)

In order to solve the Equations (49)-(51) subjected to the boundary conditions, we suppose the following perturbation for small non-Newtonian parameter  $\eta$ :

$$\psi = \psi_o + \eta \psi_1 + \cdots$$
  

$$\theta = \theta_o + \eta \theta_1 + \cdots$$
  

$$\phi = \phi_o + \eta \phi_1 + \cdots$$
(55)

Substituting (55) into (49)-(54) and comparing the coefficient of zero and first order of  $\eta$  we get.

#### 4.1. Zero Order System of $\eta$

$$\frac{\partial^4 \psi_0}{\partial y^4} - L^2 \frac{\partial^2 \psi_0}{\partial y^2} = 0, \tag{56}$$

$$\frac{1}{P_r} \frac{\partial^2 \theta_0}{\partial y^2} + E_c \left(\frac{\partial^2 \psi_0}{\partial y^2}\right)^2 = 0,$$
(57)

$$\frac{1}{S_c}\frac{\partial^2 \phi_0}{\partial y^2} + S_r \frac{\partial^2 \theta_0}{\partial y^2} - R_c \phi_0 = 0,$$
(58)

With the respective boundary conditions

$$\psi_{0} = 0, \frac{\partial^{2} \psi_{0}}{\partial y^{2}} = 0, \theta_{0} = 1, \phi_{0} = 1 \text{ at } y = 0,$$

$$\psi_{0} = F, \frac{\partial \psi_{0}}{\partial y} = -1, \theta_{0} = 0, \phi_{0} = 0 \text{ at } y = h = 1 + \phi \text{Sinx.}$$
(59)

## 4.2. First Order System of $\eta$

We shall consider the case of Dielatent fluids when n > 1, and we choose (n = 3), then we have the following system of first order of  $\eta$ 

$$\frac{\partial^4 \psi_1}{\partial y^4} - L^2 \frac{\partial^2 \psi_1}{\partial y^2} = -\frac{\partial^2}{\partial y^2} \left( \frac{\partial^2 \psi_0}{\partial y^2} \right)^3, \tag{60}$$

$$\frac{1}{P_r}\frac{\partial^2 \theta_1}{\partial y^2} + E_c \left( 2\frac{\partial^2 \psi_0}{\partial y^2}\frac{\partial^2 \psi_1}{\partial y^2} + \left(\frac{\partial^2 \psi_0}{\partial y^2}\right)^4 \right) = 0, \tag{61}$$

$$\frac{1}{S_c} \frac{\partial^2 \phi_1}{\partial y^2} + S_r \frac{\partial^2 \theta_1}{\partial y^2} - R_c \phi_1 = 0,$$
(62)

with the respective boundary conditions

$$\psi_1 = 0, \frac{\partial^2 \psi_1}{\partial y^2} = 0, \ \theta_1 = 0, \ \phi_1 = 0 \quad \text{at } y = 0,$$
  
$$\psi_1 = 0, \frac{\partial \psi_1}{\partial y} = 0, \ \theta_1 = 0, \ \phi_1 = 0 \quad \text{at } y = h = 1 + \chi \text{Sinx.}$$
(63)

# 4.3. Solution for System of Zero Order

$$\psi_0 = -y + G(\sinh Ly - yL \cosh Lh), \tag{64}$$

$$\theta_0 = -\frac{P_r E_c G^2 L^4}{4} \left\{ \frac{1}{2L^2} \operatorname{Cosh} 2Ly - y^2 - \frac{1}{2L^2} - \frac{y}{h} \left( \frac{1}{2L^2} \operatorname{Cosh} 2Lh - h^2 - \frac{1}{2L^2} \right) \right\} - \frac{y}{h} + 1, \tag{65}$$

$$\phi_{0} = 2A \mathrm{Sinh}\sqrt{S_{c}R_{c}}y + \left(1 - \frac{P_{r}E_{c}S_{r}S_{c}G^{2}L^{4}}{2\left(4L^{2} - S_{r}S_{c}\right)} - \frac{P_{r}E_{c}G^{2}L^{4}}{2}\right)e^{-\sqrt{S_{c}R_{c}}y} + \frac{P_{r}E_{c}S_{r}S_{c}G^{2}L^{4}}{2\left(2L^{2} - S_{r}R_{c}\right)}\mathrm{Cosh}2Ly + \frac{P_{r}E_{c}G^{2}L^{4}}{2}.$$
(66)

# 4.4. Solution for System of First Order

$$\psi_{1} = G_{1}L(\operatorname{Cosh}Ly - L\operatorname{Cosh}Lh) - \frac{3}{16}G^{3}L^{4}\left(-\frac{L}{2}\operatorname{Cosh}3Lh + 2L\operatorname{Cosh}Lh\right) + 2L^{2}h\operatorname{Sinh}Lh - \frac{L}{2}\operatorname{Cosh}3Ly + 2L\operatorname{Cosh}Ly + 2L^{2}y\operatorname{Sinh}Ly\right),$$

$$\theta_{1} = A_{1}y + B - 2P_{r}E_{c}GL^{2}\left\{A_{2}\left(\frac{\operatorname{Cosh}2Ly}{2L^{2}} - y^{2}\right) + \frac{1}{16}G^{3}L^{4}\left(\frac{3yL}{4}\operatorname{Sinh}2Ly\right) - \frac{19}{16}\operatorname{Cosh}2Ly - \frac{5}{64}\operatorname{Cosh}4Ly\right) + \frac{3}{32}G^{3}L^{6}y^{2}\right\},$$
(67)
$$(67)$$

$$\phi_{1} = 2A_{1} \mathrm{Sinh} \sqrt{R_{c}S_{c}} y - 2P_{r}E_{c}GL^{2}S_{r}S_{c}Ze^{-\sqrt{R_{c}S_{c}}y} + 2P_{r}E_{c}GL^{2}S_{r}S_{c} \left\{ A_{2} \left( \frac{2L \mathrm{Cosh} 2Ly}{4L^{2} - R_{c}S_{c}} + \frac{2}{R_{c}S_{c}} \right) + A_{3} \left( \frac{3}{2} \left( \mathrm{Sinh} 2Ly + \mathrm{Cosh} 2Ly \right) + 3Ly \mathrm{Sinh} 2Ly - \frac{19}{4} \mathrm{Cosh} 2Ly - \frac{5}{4} \mathrm{Sinh} 4Ly \right) - \frac{3}{16} G^{3}L^{6} \right\}$$
(69)

#### 5. Results and Discussions

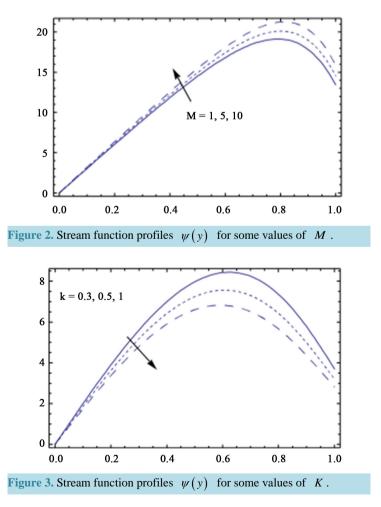
The problem of the peristaltic flow of a Sisko fluid through a porous medium with heat and mass transfer has been discussed. The effects of non-Newtonian dissipation and chemical reaction on the fluid flow have been considered. We obtained the solutions of the momentum, heat and mass equations analytically by using the perturbation technique for small non-Newtonian parameter  $\eta$  after considering the long wave approximations.

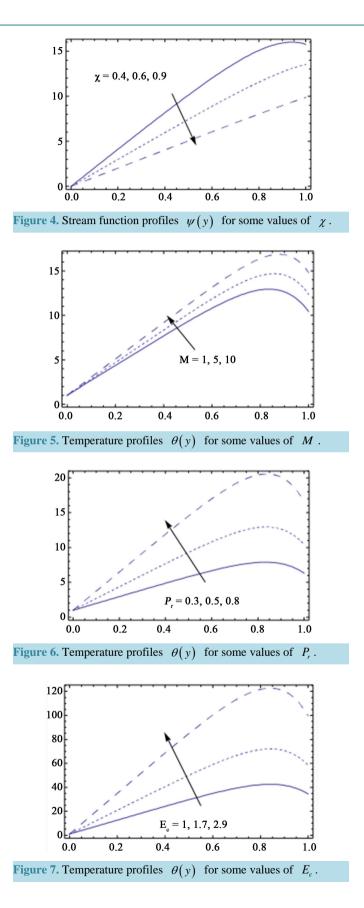
**Figure 2** illustrates the relation between the value of stream function  $\psi$  and the magnetic parameter M, it is clear that  $\psi$  increases with increasing the magnetic parameter, while it decreases with increasing the permeability parameter K which seen through Figure 3.

In Figure 4, the relation between the value of stream function  $\psi$  and the amplitude ratio  $\chi$  has been illustrated. it is clear that  $\psi$  decreases with the decrease of  $\chi$ .

Figure 5, illustrates the relation between the value of temperature  $\theta$  and the magnetic parameter M, it is clear that increases with increasing the magnetic parameter.

In Figure 6, we can observe that the value of temperature increases with increasing the Prandtle number parameter  $P_r$ , while in Figure 7, the relation between the value of temperature  $\theta$  and the Eckert number  $E_c$  has been illustrated. It is clear that  $\theta$  increases with the increase of  $E_c$ .

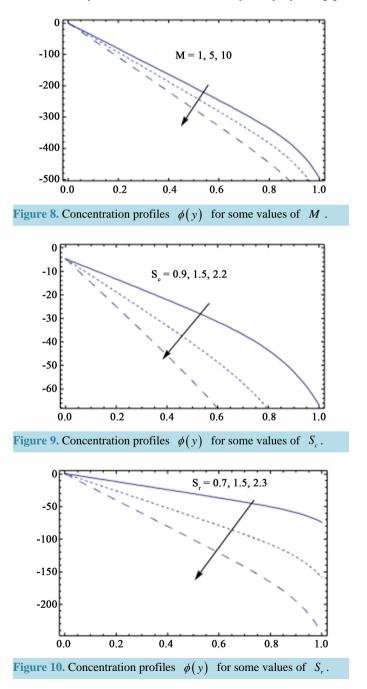


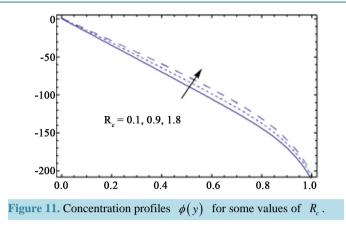


In Figure 8, the relation between the value of concentration  $\phi$  and the magnetic parameter M, it is clear that  $\phi$  decreases with increasing the magnetic parameter. But we can observe from Figure 9 that  $\phi$  decreases with increasing the Schmidt parameter  $S_c$ , also in Figure 10, the relation between the value of concentration function  $\phi$  and the Soret value  $S_r$  has been illustrated. It is clear that  $\phi$  increases with the increase of  $R_c$  as in Figure 11.

## 6. Conclusion and Applications

In this work, we study the peristaltic motion of magneto-hydrodynamics flow with heat and mass transfer for incompressible non-Newtonian fluid through a porous medium. The governing partial differential equations of this problem, subjected to the boundary conditions are solved analytically by using perturbation technique. The





analytical forms for the stream distribution  $\psi$ , the temperature  $\theta$  and the concentration  $\phi$  are obtained. The effects of various physical parameters of the problem on these formulas are discussed and have been shown graphically. It is seen that the  $\psi$  increases with increasing the magnetic parameter M, while it decreases with increasing the permeability parameter K. Also it is clear that  $\theta$  increases with the increase of  $E_{\alpha}$ ,

The study of this phenomenon is very important, because the study of flow through porous medium has many applications. It has an important role in agricultural, extracting pure petrol from crude oil and chemical engineering. There are examples of natural porous media such as wood, filter paper, cotton, leather and plastics. As a good biological example on the porous medium, the human lung galls bladder and the walls of vessels. The peristaltic motion has been found to involve in many biological organs such as esophagus, small and large intestine, stomach, the human ureter, lymphatic vessels and small blood vessels. Also, peristaltic transport occurs in many practical applications involving biomechanical systems such as finger pumps.

#### **References**

- [1] Shapiro, A.H., Jafferin, M.Y. and Weinberg, S.L. (1969) Peristaltic Pumping with Long Wave Lengths at Low Reynolds Number. *Journal Fluid Mechanics*, **35**, 669-675.
- Kaimal, M.R. (1978) Peristaltic Pumping of Non-Newtonian Fluid at Low Reynolds Number under Long Wave Approximation. *Journal of Applied Mechanics*, 45, 32. <u>http://dx.doi.org/10.1115/1.3424270</u>
- [3] Radhakrishnamacharya, G. and Srinivasulu, C. (2007) Influence of Wall Properties on Peristaltic Transport with Heat Transfer. *Comptes Rendus Mecanique*, 335, 369-373. <u>http://dx.doi.org/10.1016/j.crme.2007.05.002</u>
- [4] Hayat, T., Qureshi, M.U. and Hussain, Q. (2009) Effect of Heat Transfer on the Peristaltic Flow of an Electrically Conducting Fluid in a Porous Space. *Applied Mathematical Modelling*, 33, 1862-1873. http://dx.doi.org/10.1016/j.apm.2008.03.024
- [5] Abd Elmaboud, Y. and Mekheimer, Kh.S. (2008) Peristaltic Flow of a Couple Stress Fluid in an Annulus: Application of an Endoscope. *Physica A: Statistical Mechanics and Its Applications*, 387, 2403-2415. http://dx.doi.org/10.1016/j.physa.2007.12.017
- [6] Krishna Kumari.P, S.V.H.N., Ramana Murthy, M.V., Chenna Krishna Reddy, M. and Ravi Kumar, Y.V.K. (2011) Peristaltic Pumping of a Magnetohydrodynamic Casson Fluid in an Inclined Channel. Advances in Applied Science Research, 2, 428-436.
- [7] Ravi Kumar, Y.V.K., Krishna Kumari.P, S.V.H.N., Ramana Murthy, M.V. and Sreenadh, S. (2011) Peristaltic Transport of a Power-Law Fluid in an Assymmetric Channel Bounded by Permeable Walls. *Advances in Applied Sciences*, 2, 396-340.
- [8] Eldabe, N.T. and Sallam, S.N. (1998) Magenetohydrodynamic Flow and Heat Transfer in a Viscoelastic Incompressible Fluid Confined between a Horizontal Stretching Sheet and a Parallel Porous Wall. *Canadian Journal of Physics*, 76, 98. <u>http://dx.doi.org/10.1139/cjp-76-12-949</u>
- [9] El Shehawey, E.F. and El Sebaei, W. (2000) Peristaltic Transport in a Cylindrical Tube through a Porous Medium. *International Journal of Mathematics and Mathematical Sciences*, 26, 217-230. http://dx.doi.org/10.1155/S0161171200004737
- [10] El-Dabe, N.T.M., Fouad, A. and Hussein, M.M. (2010) Magnetohydrodynamic Flow and Heat Transfer for a Peristaltic Motion of Carreau Fluid through a Porous Medium. *Punjab University Journal of Mathematics*, 42, 1-16.

- [11] Eldabe, N.T. and Mohamed, M.A.A. (2002) Heat and Mass Transfer in Hydromagnetic Flow of the Non-Newtonian Fluid with Heat Source over an Accelerating Surface through a Porous Medium. *Chaos, Solitons and Fractals*, 13, 907-917. <u>http://dx.doi.org/10.1016/S0960-0779(01)00066-2</u>
- [12] Srinivas, S. and Kothandapani, M. (2008) Peristaltic Transport in an Asymmetric Channel with Heat Transfer—A Note. International Communications in Heat and Mass Transfer, 35, 514-522. http://dx.doi.org/10.1016/j.icheatmasstransfer.2007.08.011
- [13] Hayat, T., Abbasi, F.M. and Alsaedi, A. (2014a) Soret and Dufour Effects on Peristaltic Flow in an Asymmetric Channel. Arabian Journal for Science and Engineering, 39, 4341-4349. <u>http://dx.doi.org/10.1007/s13369-014-1163-y</u>
- [14] Hayat, T., Hina, S., Hendi, A.A. and Asghar, S. (2011) Effect of Wall Properties on the Peristaltic Flow of a Third Grade Fluid in a Curved Channel with Heat and Mass Transfer. *International Journal of Heat and Mass Transfer*, 54, 5126-5136. <u>http://dx.doi.org/10.1016/j.ijheatmasstransfer.2011.07.036</u>
- [15] Hayat, T., Noreen, S., Alhothuali, M.S., Asghar, S. and Alhomaidan, A. (2012) Peristaltic Flow under the Effects of an Induced Magnetic Field and Heat and Mass Transfer. *International Journal of Heat and Mass Transfer*, 55, 443-452. http://dx.doi.org/10.1016/j.jjheatmasstransfer.2011.09.044
- [16] Eldabe, N.T., Hassan, A.A. and Mohamed, M.A.A. (2003) Effect of Couple Stresses on the MHD of a Non-Newtonian Unsteady Flow between Two Parallel Porous Plates. *Zeitschrift für Naturforschung*, 58, 204-210. http://dx.doi.org/10.1515/zna-2003-0405

#### Appendix

$$\begin{split} L^2 &= \frac{1}{K} + M, \\ G &= \frac{F + h}{\mathrm{Sinh}Lh - hL\mathrm{Cosh}Lh}, \\ G_1 &= \frac{3}{16} \frac{hL^4 G^3}{\mathrm{Sinh}Lh - hL\mathrm{Cosh}Lh} \bigg( -\frac{L}{2}\mathrm{Cosh}3Lh + 2L\mathrm{Cosh}Lh + 2L^2\mathrm{Sinh}Lh \bigg), \\ B &= \frac{P_r E_c GL^2}{4} \bigg( G_1 - \frac{15}{128} G^3 L^4 \bigg), \\ A_1 &= \frac{2P_r E_c GL^2}{h} \bigg( \bigg( \frac{G_1 L^2}{4} + \frac{3}{16} G^3 L^6 \bigg) \bigg( \frac{\mathrm{Cosh}2Lh}{2L^2} - h^2 \bigg) \\ &+ \frac{1}{16} G^3 L^4 \bigg( \frac{3hL}{4} \mathrm{Sinh}2Lh - \frac{19}{16} \mathrm{Cosh}2Lh - \frac{5}{64} \mathrm{Cosh}4Lh \bigg) + \frac{3}{32} G^3 L^6 h^2 \bigg) - \frac{B}{h} \\ Z &= \bigg( \frac{G_1 L^2}{4} + \frac{3}{16} G^3 L^6 \bigg) \bigg( \frac{2L}{4L^2 - R_c S_c} + \frac{2}{R_c S_c} \bigg) - \frac{9G^3 L^6}{32 \big( 4L^2 - R_c S_c \big)} - \frac{3}{16} G^3 L^6. \end{split}$$